

The power and limits of parton showers



KIT Particle Physics Colloquium via Zoom June 2021











Gavin Salam

Rudolf Peierls Centre for Theoretical Physics & All Souls College, Oxford

The context of this talk: LHC physics (colour-coded by directly-probed energy scales)

Standard-model
physics
(QCD & electroweak)

100 MeV - 4 TeV

top-quark physics

170 GeV - O(TeV)

Higgs physics

125 GeV - 500 GeV

direct new-particle searches

100 GeV - 8 TeV

flavour physics (bottom & some charm)

1 - 5 GeV

heavy-ion physics

100 MeV - 500 GeV

The context of this talk: LHC physics (colour-coded by directly-probed energy scales)

Standard-model
physics
(QCD & electroweak)

100 MeV - 4 TeV

top-quark physics

170 GeV - O(TeV)

Higgs physics

125 GeV - 500 GeV

direct new-particle searches

100 GeV - 8 TeV

flavour physics (bottom & some charm)

1 - 5 GeV

heavy-ion physics

100 MeV - 500 GeV

The context of this talk: LHC physics (colour-coded by directly-probed energy scales)

Standard-model

physics
(QCD & electroweak)

100 MeV - 4 TeV

top-quark physics

170 GeV - O(TeV)

Higgs physics

125 GeV - 500 GeV

direct new-particle searches

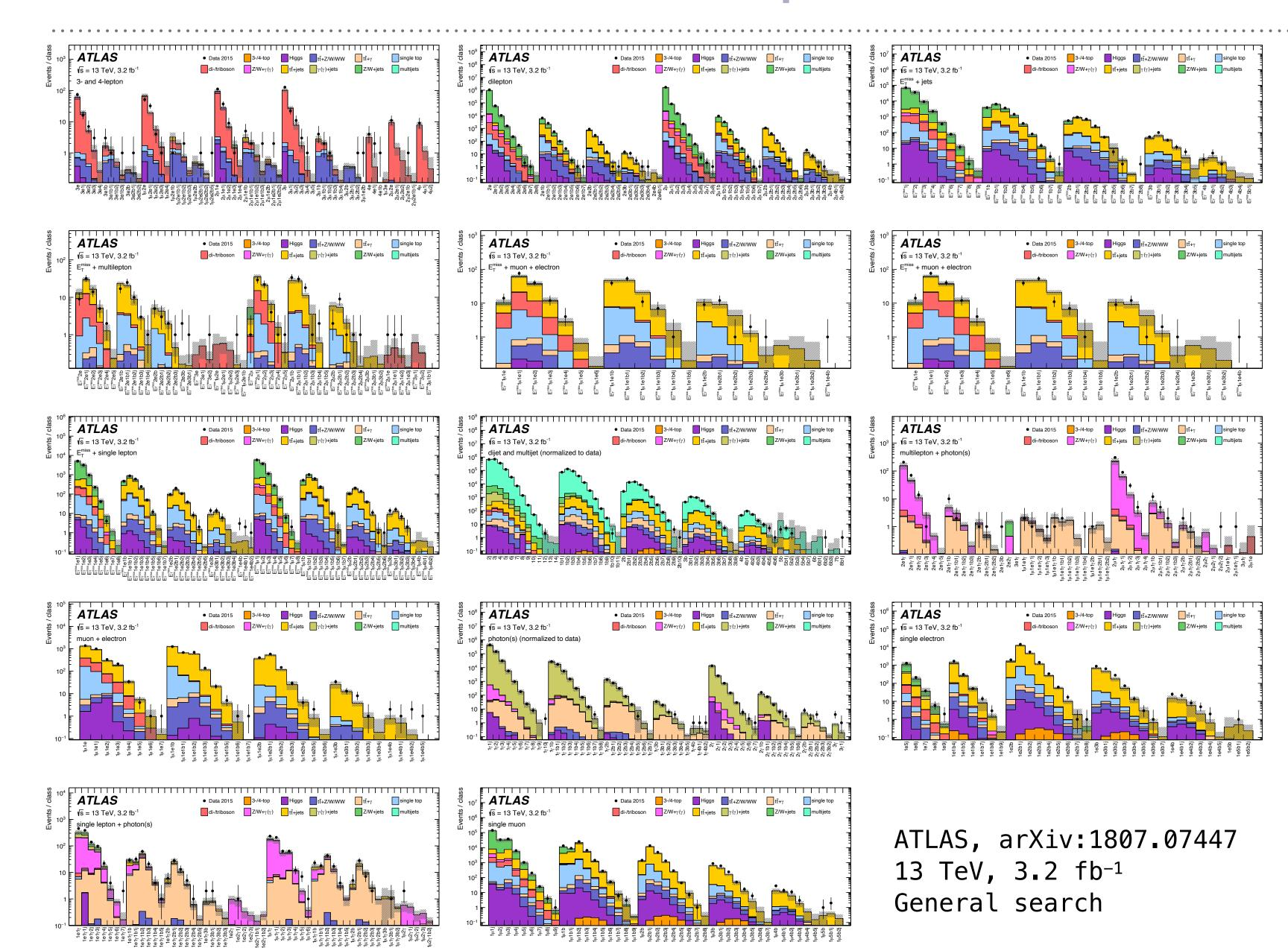
100 GeV - 8 TeV

Gavin P. Salam

Key high-energy physics goals (my view)

- 1. Establish the structure of the Higgs sector of the SM
- 2. Search for signs of physics beyond the SM, direct (incl. dark matter candidates, SUSY, etc.) and indirect
- 3. Measure SM parameters, proton structure (PDFs), establish theory-data comparison methods, etc.

Broadband searches (here an example with 704 event classes)

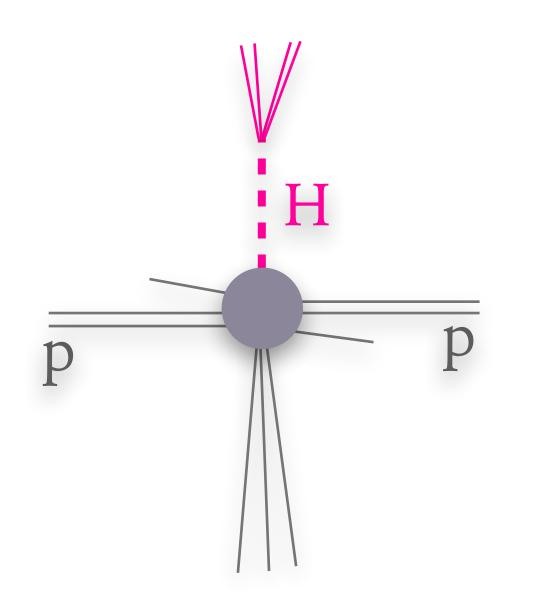


Just one illustration out of many searches at the LHC

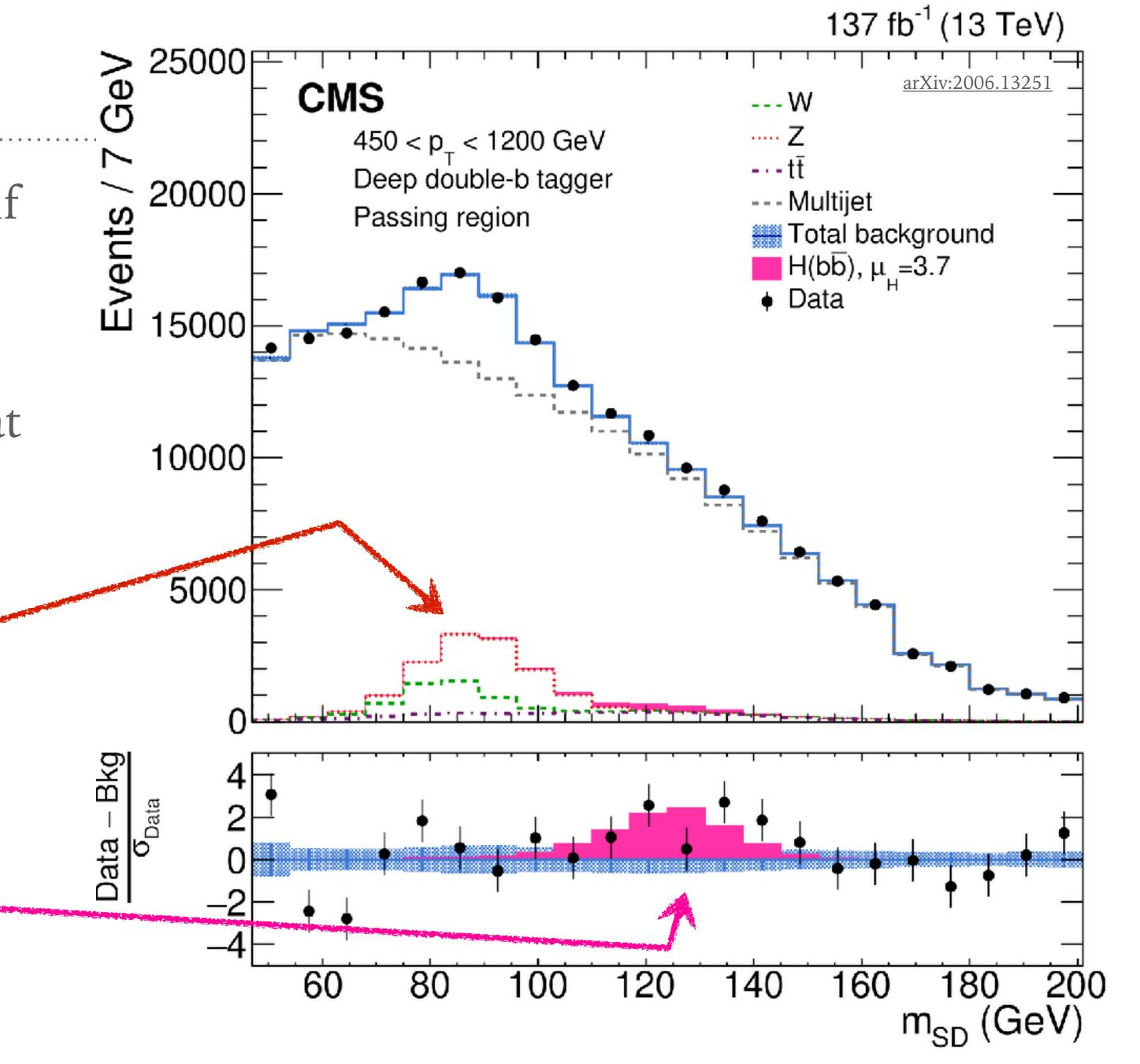
high pt Higgs & [SD] jet mass

We wouldn't trust electromagnetism if we'd only tested it at one length/momentum scale.

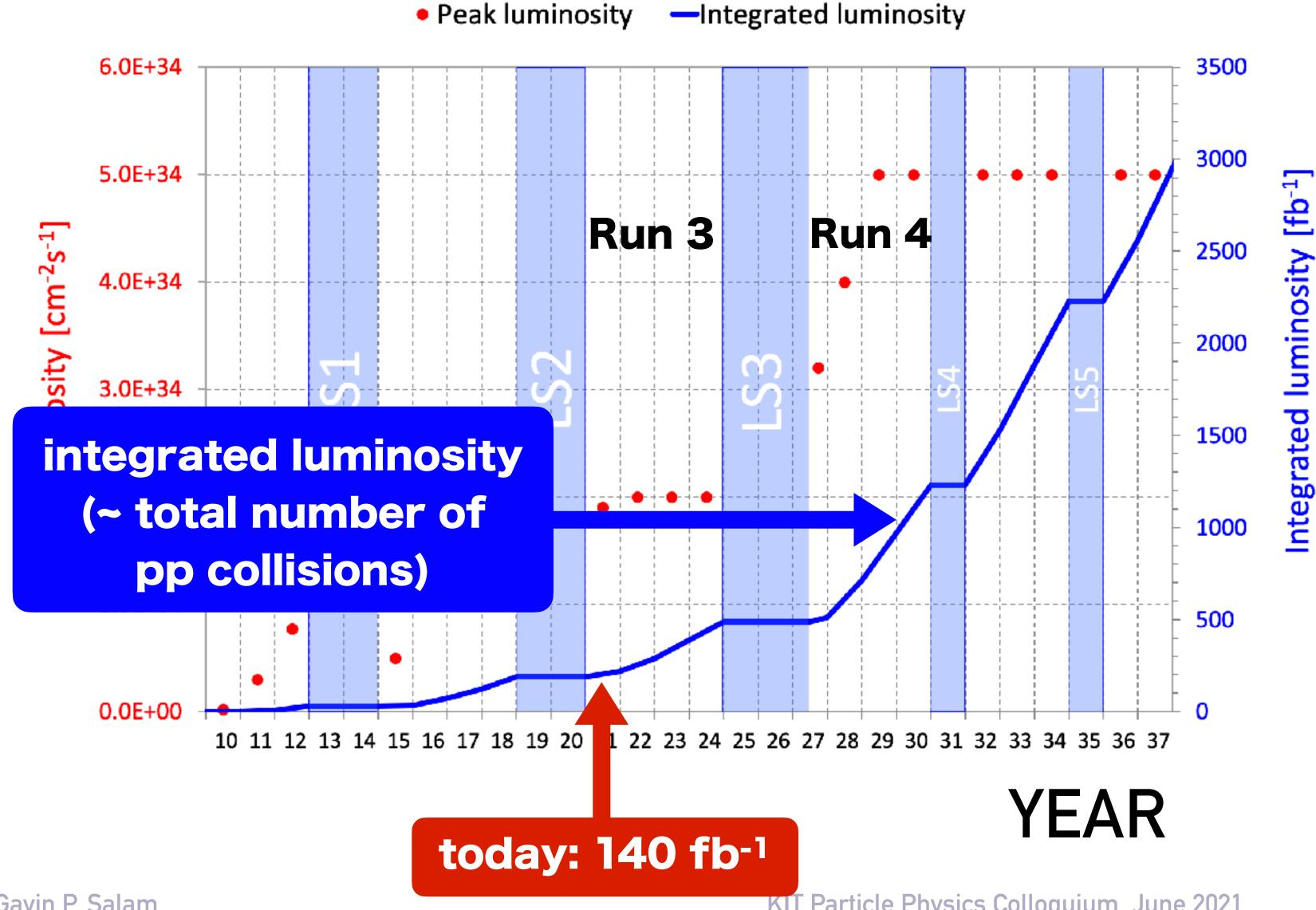
New Higgs interactions need testing at both low and (here) high momenta.



high-p_T $Z \rightarrow bb$ high-p_T $H \rightarrow bb$ (2.5σ)



LHC luminosity v. time

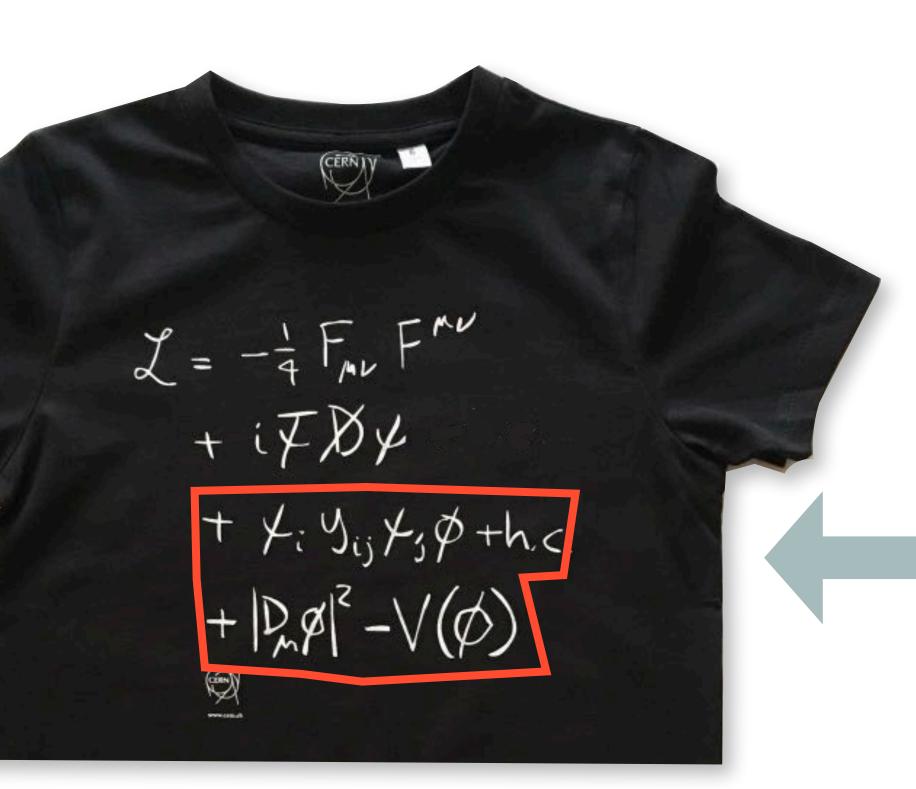


year	lumi (fb ⁻¹)	
2020	140	
2025	450	(× 3)
2030	1200	(× 8)
2037	3000	(× 20)


95% of collisions still to be delivered

UNDERLYING THEORY

EXPERIMENTAL DATA

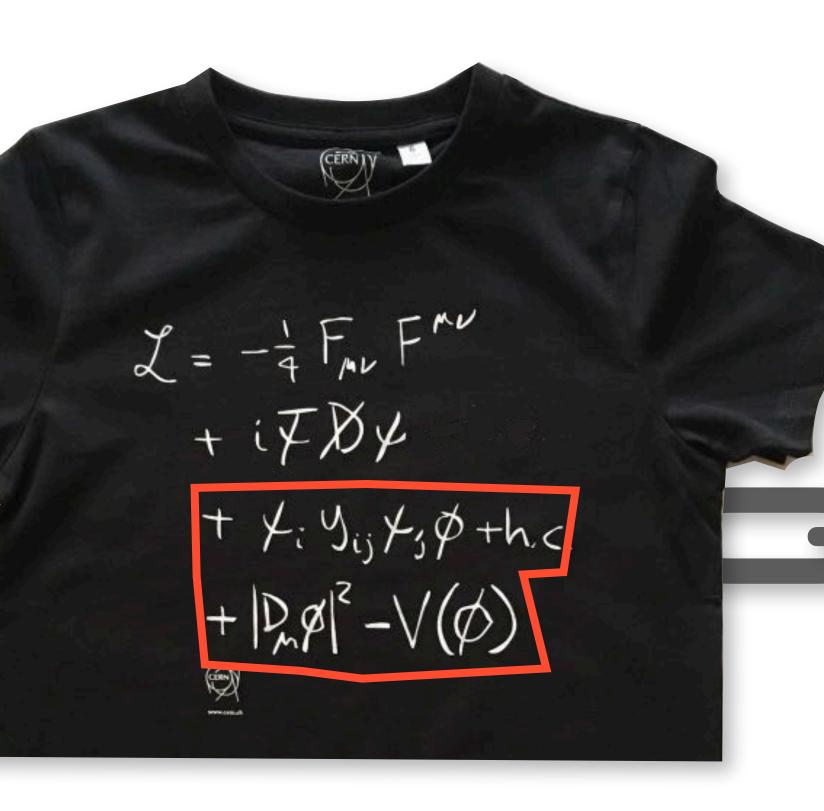


how do you make quantitative connection?




UNDERLYING THEORY

EXPERIMENTAL DATA




how do you make quantitative connection?

through a chain of experimental and theoretical links

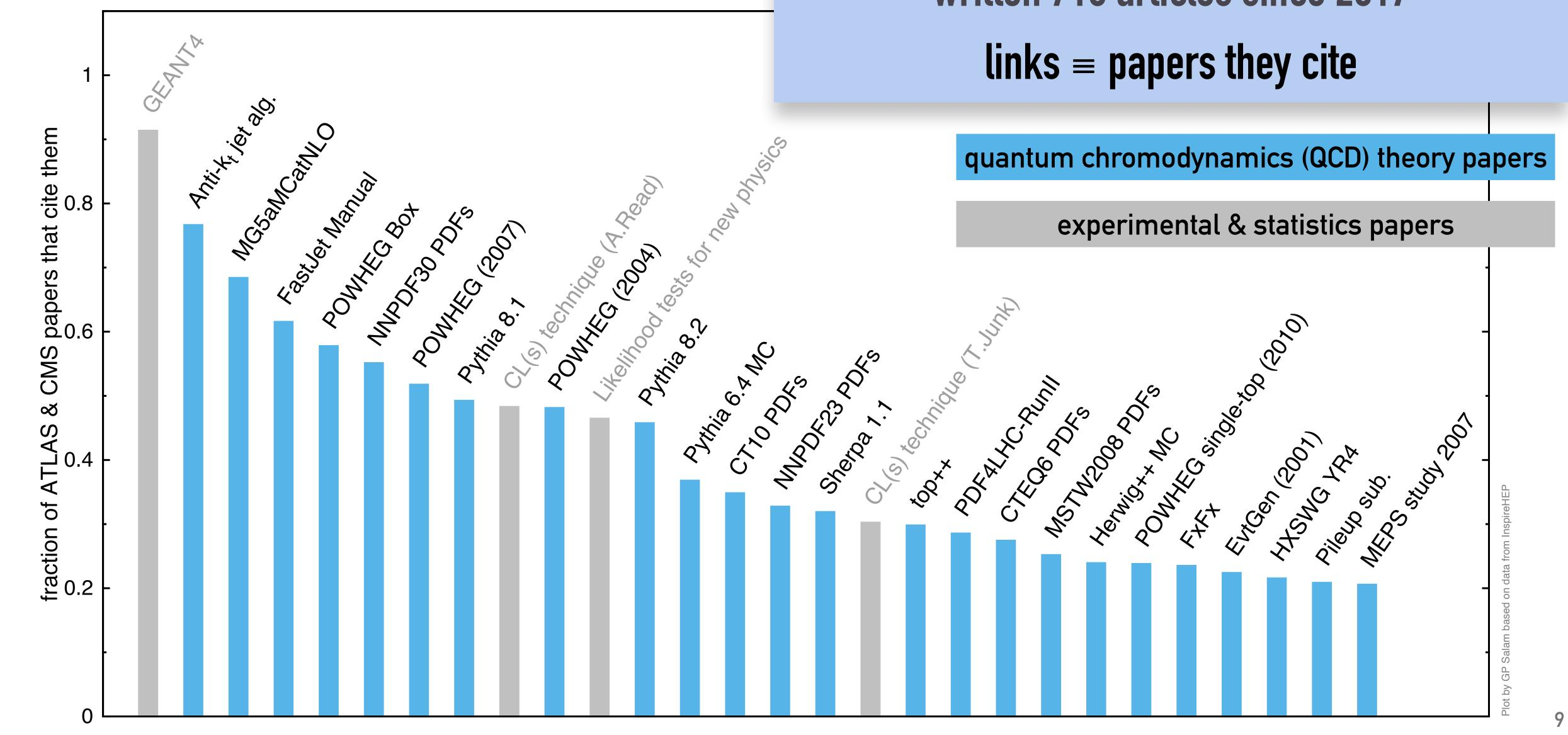


[in particular Quantum Chromodynamics (QCD)]

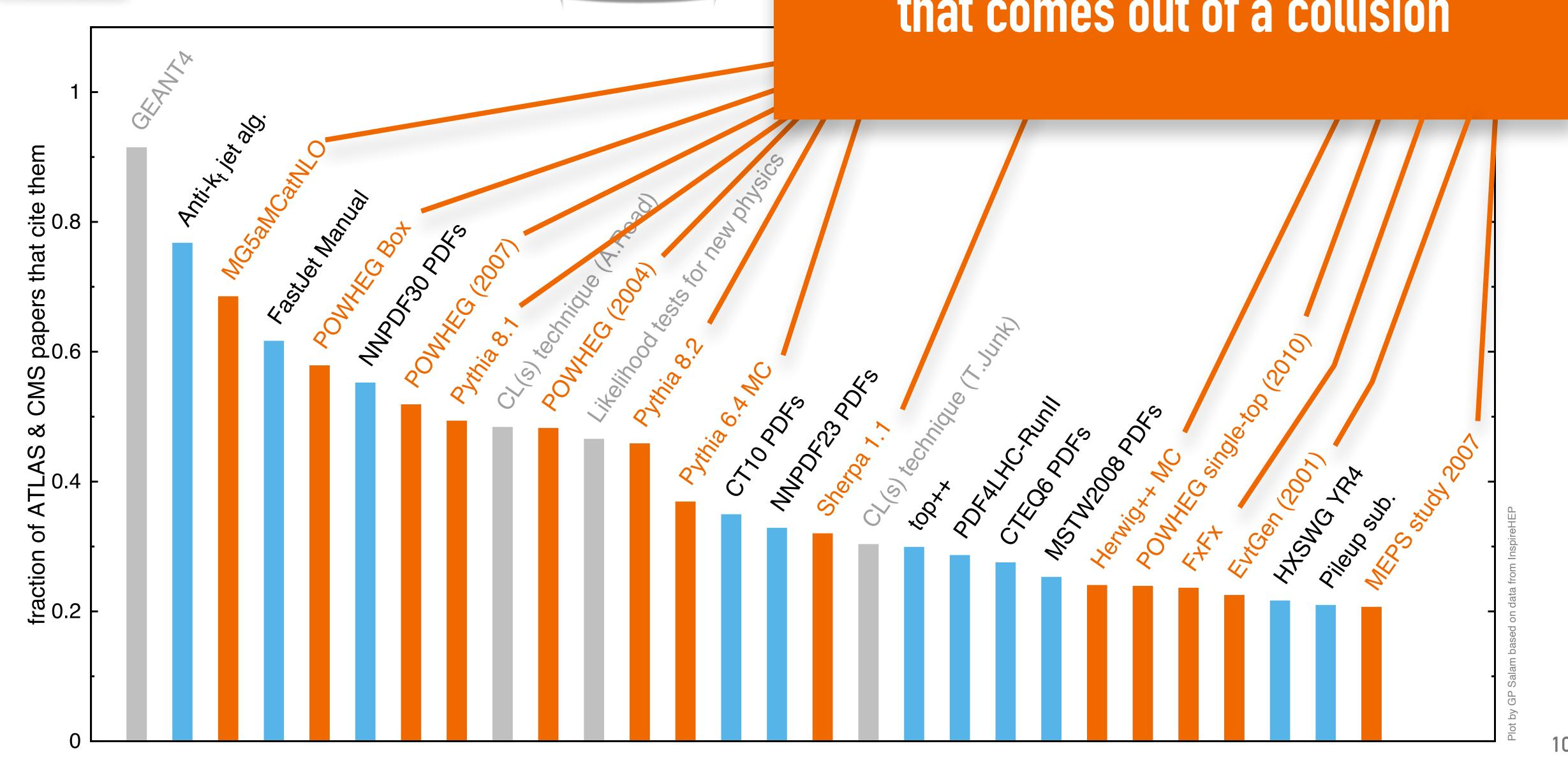


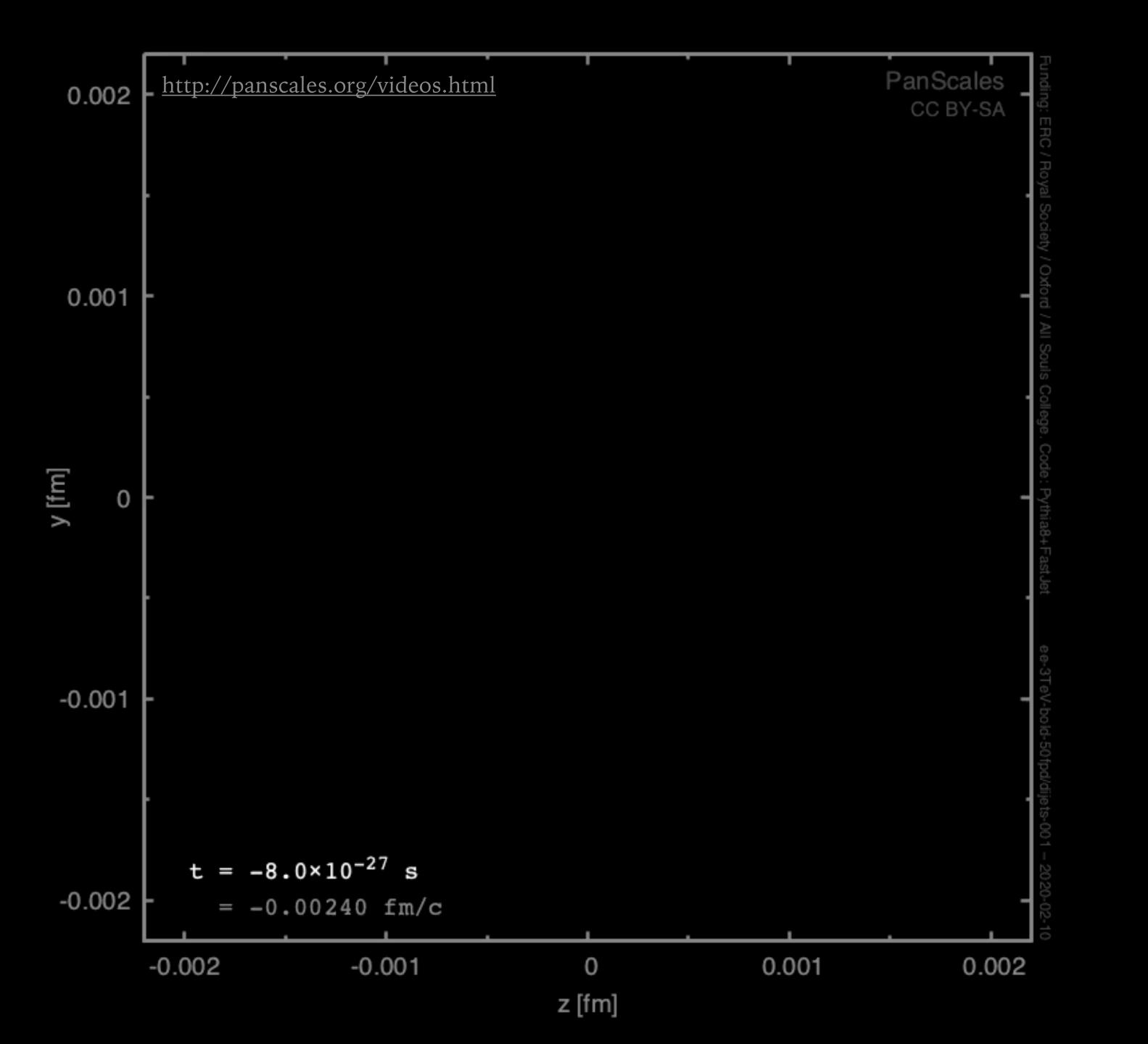
What are the links?

ATLAS and CMS (big LHC expts.) have written 715 articles since 2017



predicting full particle structure that comes out of a collision






—— incoming beam particle

intermediate particle (quark or gluon)

final particle (hadron)

Event evolution spans 7 orders of magnitude in space-time



—— incoming beam particle

intermediate particle (quark or gluon)

final particle (hadron)

Event evolution spans 7 orders of magnitude in space-time

simulations use General Purpose Monte Carlo event generators

THE BIG 3



used in ~95% of ATLAS/CMS publications they do an amazing job of simulation vast swathes of data; collider physics would be unrecognisable without them





The 2021 High Energy and Particle Physics Prize of the EPS for an outstanding contribution to High Energy Physics is awarded to Torbjörn Sjöstrand and Bryan Webber for the conception, development and realisation of parton shower Monte Carlo simulations, yielding an accurate description of particle collisions in terms of quantum chromodynamics and electroweak interactions, and thereby enabling the experimental validation of the Standard Model, particle discoveries and searches for new physics.

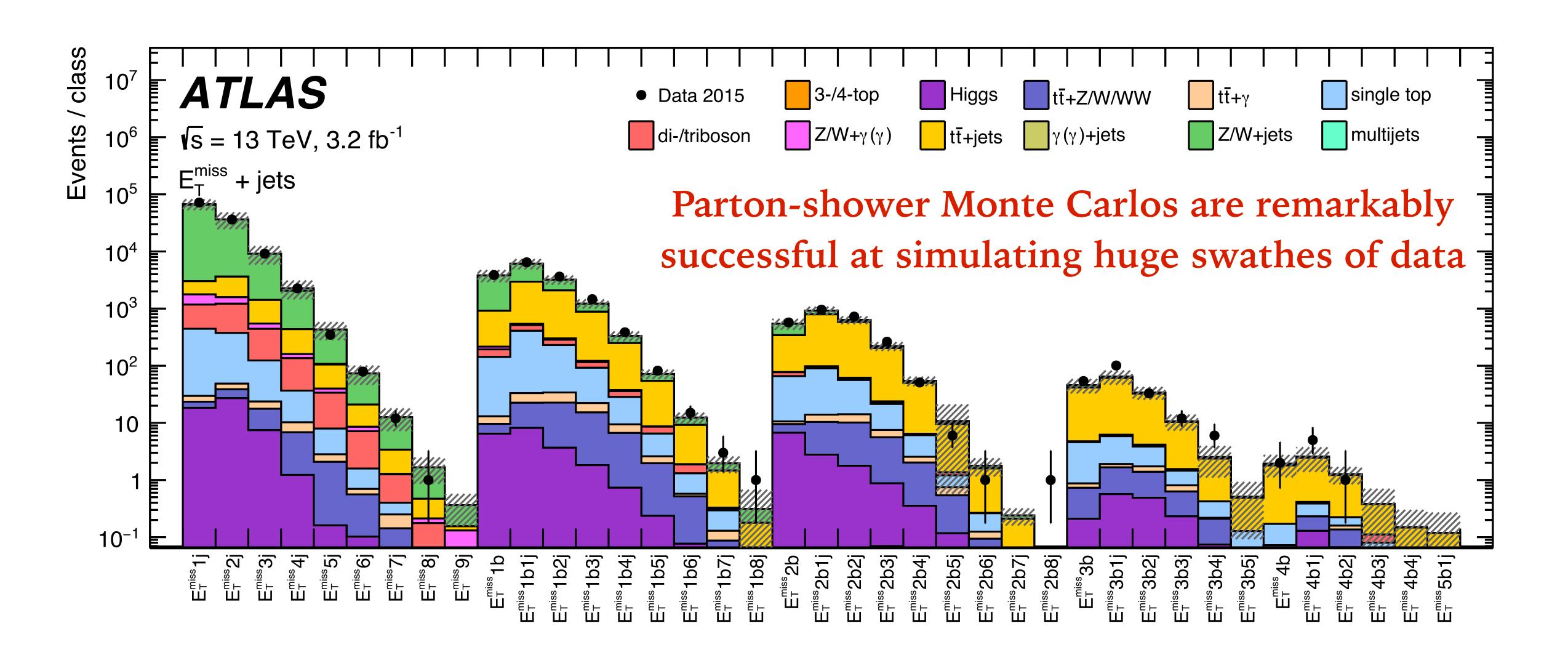
Torbjörn Sjöstrand: founding author of Pythia

Byran Webber: founding author of Herwig (with Marchesini†)

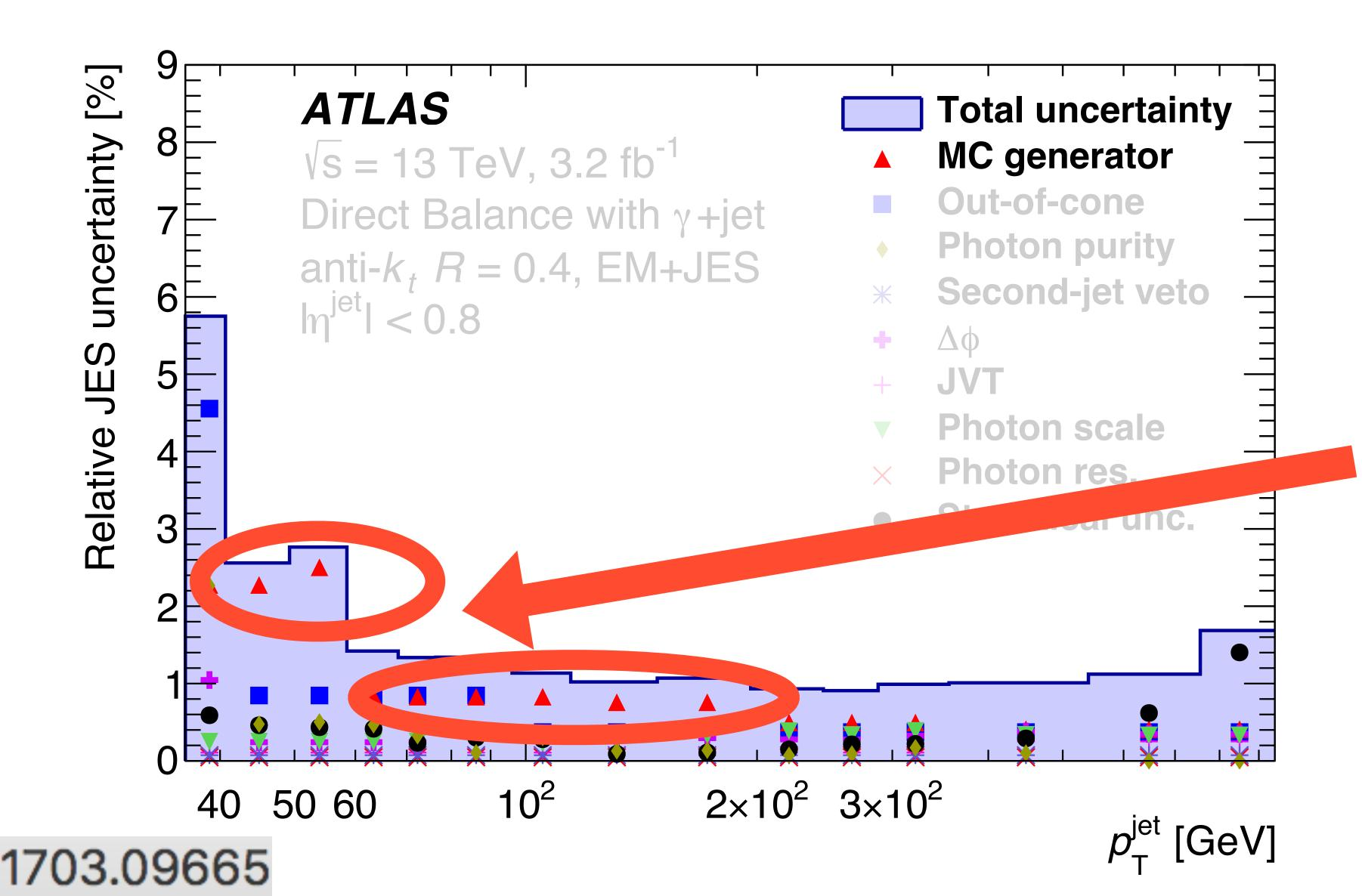
Calculations used in 1807.07447 (ATLAS general search)

Physics process	Generator	ME accuracy	Parton shower	Cross-section normalization	PDF set	Tune
$W (\rightarrow \ell \nu) + \text{jets}$	Sherpa 2.1.1	0,1,2j@NLO + 3,4j@LO	SHERPA 2.1.1	NNLO	NLO CT10	Sherpa default
$Z (\rightarrow \ell^+ \ell^-) + \text{jets}$	Sherpa 2.1.1	0,1,2j@NLO + 3,4j@LO	SHERPA 2.1.1	NNLO	NLO CT10	Sherpa default
$Z/W (\rightarrow q\bar{q}) + \text{jets}$	Sherpa 2.1.1	1,2,3,4j@LO	SHERPA 2.1.1	NNLO	NLO CT10	Sherpa default
$Z/W+\gamma$	Sherpa 2.1.1	0,1,2,3j@LO	SHERPA 2.1.1	NLO	NLO CT10	Sherpa default
$Z/W + \gamma \gamma$	Sherpa 2.1.1	0,1,2,3j@LO	SHERPA 2.1.1	NLO	NLO CT10	Sherpa default
γ + jets	Sherpa 2.1.1	0,1,2,3,4j@LO	SHERPA 2.1.1	data	NLO CT10	Sherpa default
$\gamma\gamma$ + jets	Sherpa 2.1.1	0,1,2j@LO	SHERPA 2.1.1	data	NLO CT10	Sherpa default
$\gamma\gamma\gamma$ + jets	MG5_aMC@NLO 2.3.3	0,1j@LO	Рутніа 8.212	LO	NNPDF23LO	A14
$t \overline{t}$	Powheg-Box v2	NLO	Рутніа 6.428	NNLO+NNLL	NLO CT10	Perugia 2012
$t\overline{t} + W$	MG5_aMC@NLO 2.2.2	0,1,2j@LO	Рутніа 8.186	NLO	NNPDF2.3LO	A14
$t\bar{t} + Z$	MG5_aMC@NLO 2.2.2	0,1j@LO	Рутніа 8.186	NLO	NNPDF2.3LO	A14
$t\overline{t} + WW$	MG5_aMC@NLO 2.2.2	LO	Рутніа 8.186	NLO	NNPDF2.3LO	A14
$t\bar{t} + \gamma$	MG5_aMC@NLO 2.2.2	LO	Рутніа 8.186	LO	NNPDF2.3LO	A14
$t\bar{t} + b\bar{b}$	Sherpa 2.2.0	NLO	SHERPA 2.2.0	NLO	NLO CT10f4	Sherpa default
Single-top (t-channel)	Powheg-Box v1	NLO	Рутніа 6.428	app. NNLO	NLO CT10f4	Perugia 2012
Single-top (s- and <i>Wt</i> -channel)	Powheg-Box v2	NLO	Рутніа 6.428	app. NNLO	NLO CT10	Perugia 2012
tZ	MG5_aMC@NLO 2.2.2	LO	Рутніа 8.186	LO	NNPDF2.3LO	A14
3-top	MG5_aMC@NLO 2.2.2	LO	Рутніа 8.186	LO	NNPDF2.3LO	A14
4-top	MG5_aMC@NLO 2.2.2	LO	Рутніа 8.186	NLO	NNPDF2.3LO	A14
WW	Sherpa 2.1.1	0j@NLO + 1,2,3j@LO	S HERPA 2.1.1	NLO	NLO CT10	Sherpa default
WZ	Sherpa 2.1.1	0j@NLO + 1,2,3j@LO	SHERPA 2.1.1	NLO	NLO CT10	Sherpa default
ZZ	Sherpa 2.1.1	0.1j@NLO + 2.3j@LO	S HERPA 2.1.1	NLO	NLO CT10	Sherpa default
Multijets	Рутніа 8.186	LO	Рутніа 8.186	data	NNPDF2.3LO	A14
Higgs (ggF/VBF)	Powheg-Box v2	NLO	Рутніа 8.186	NNLO	NLO CT10	AZNLO
Higgs $(t\bar{t}H)$	MG5_aMC@NLO 2.2.2	NLO	Herwig++	NNLO	NLO CT10	UEEE5
Higgs (W/ZH)	Рутніа 8.186	LO	Рутніа 8.186	NNLO	NNPDF2.3LO	A14

MC generators work well: e.g. comparison to data in general search



But imperfections matter: e.g. for jet energy calibration (affects ~1500 papers)

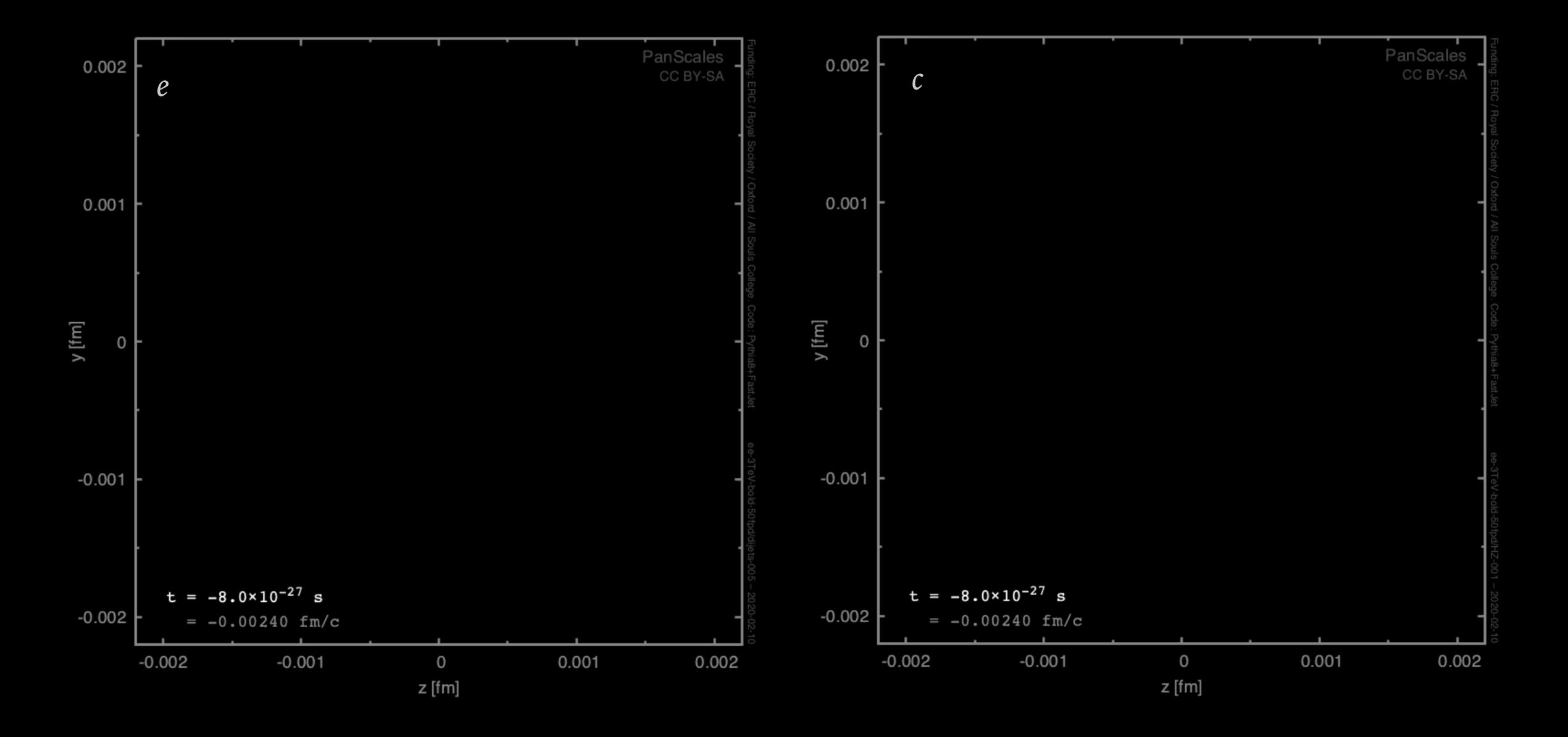


Jet energy calibration uncertainty feeds into 75% of ATLAS & CMS measurements

Largest systematic errors (1–2%) come from differences between MC generators

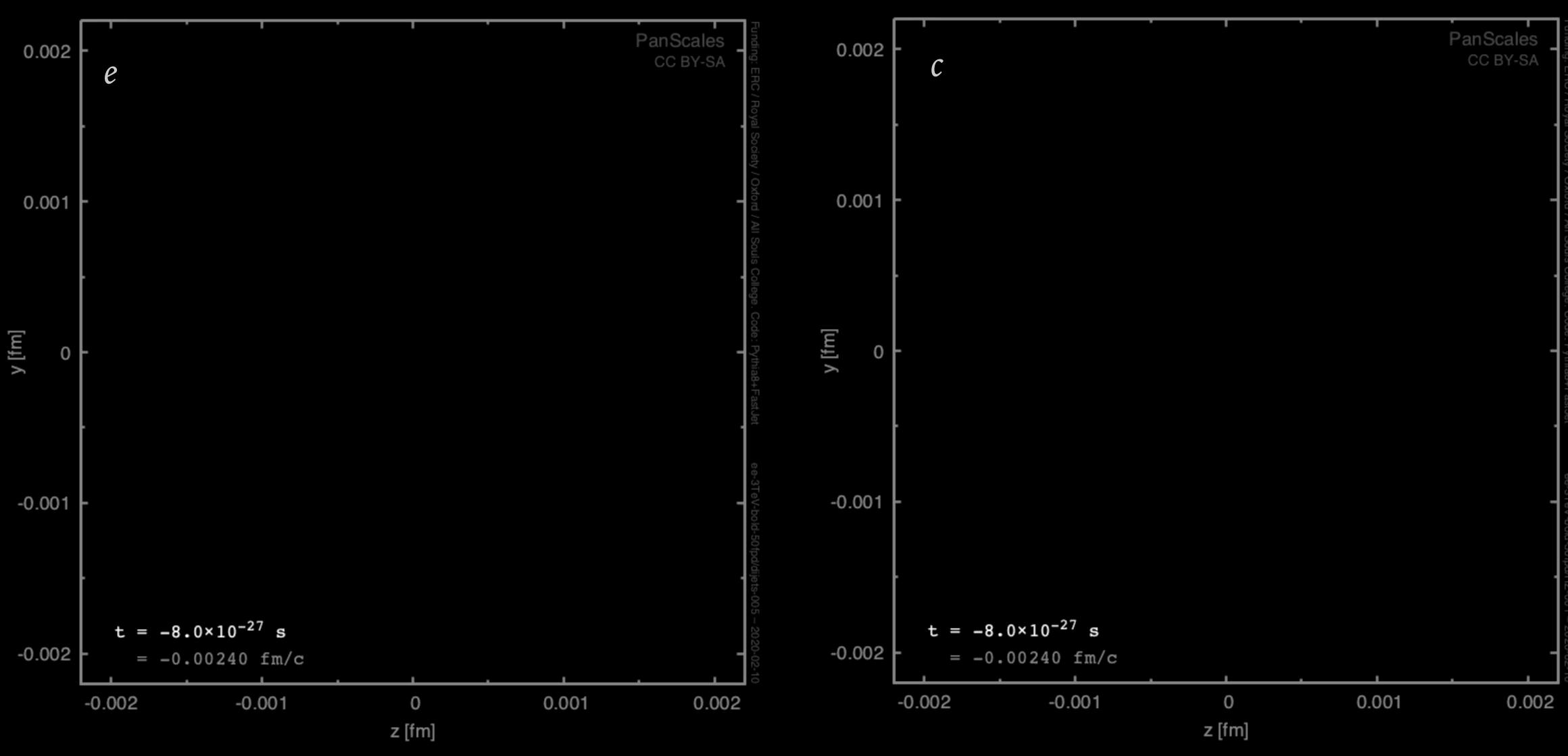
(here Sherpa v. Pythia)

→ fundamental limit on LHC precision potential



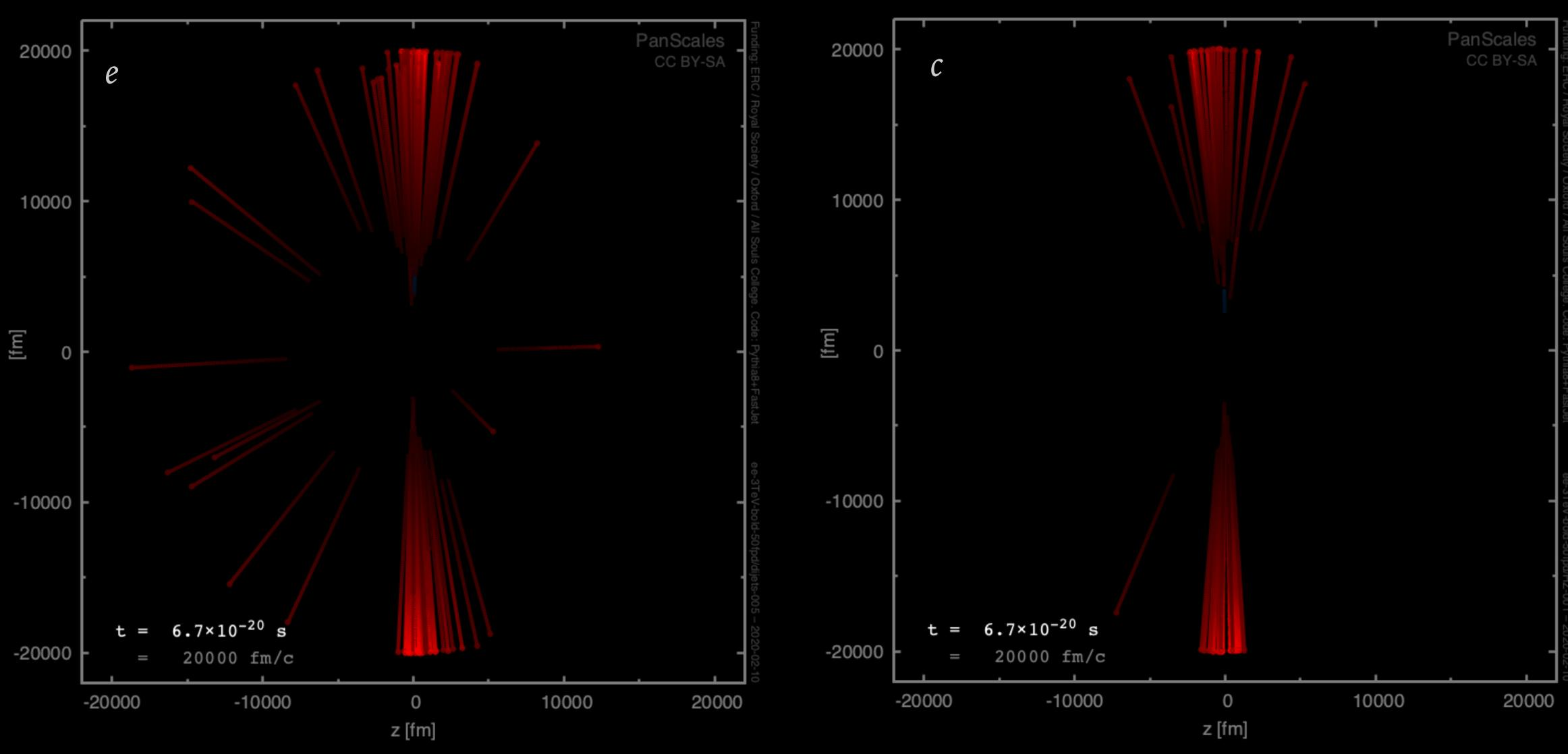
pure QCD event

event with Higgs & Z boson decays





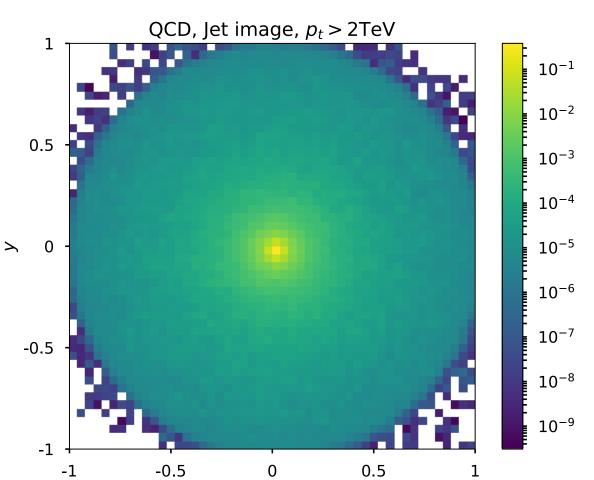
event with Higgs & Z boson decays

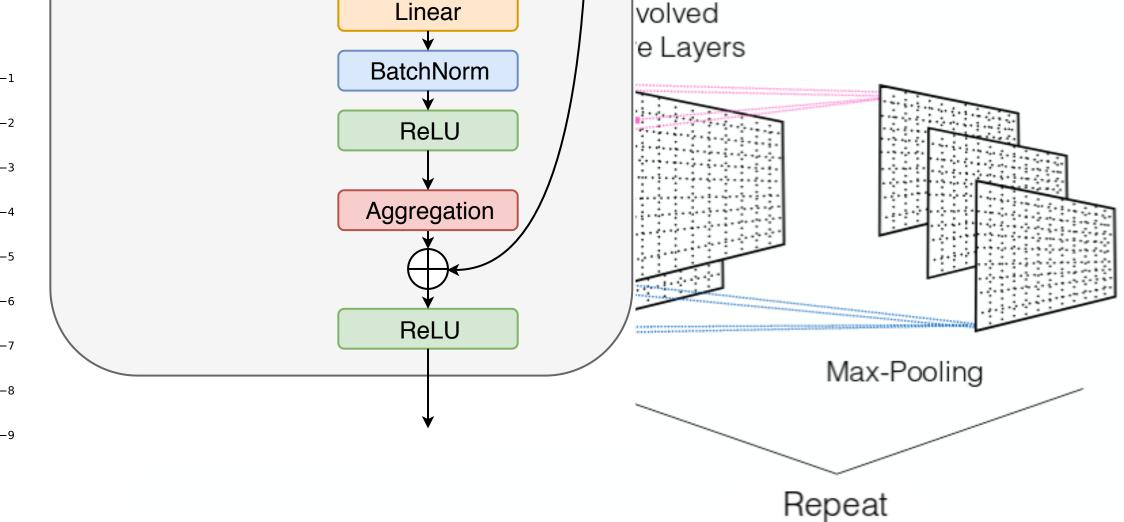


Machine learning and

Project a jet onto a fixe each pixel intensity cor cell.

Can be used as input f vision, such as deep co

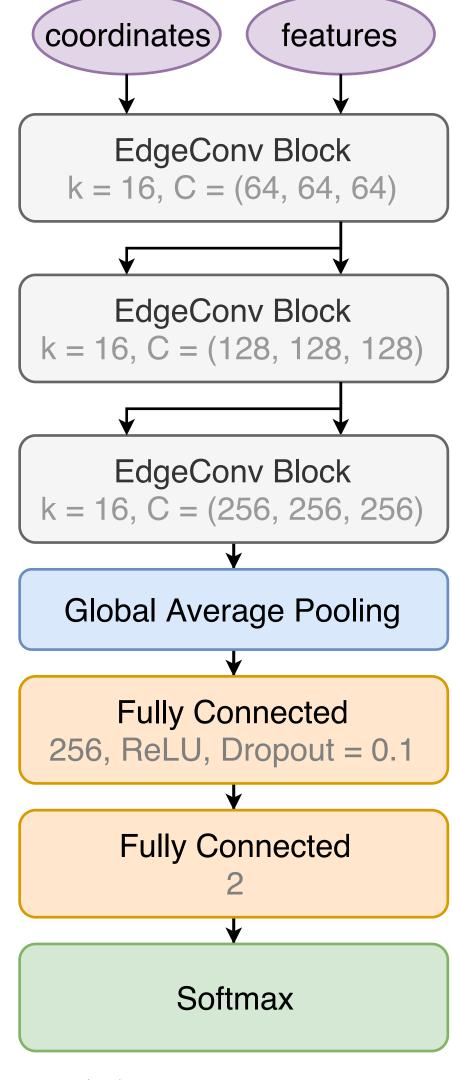




[Cogan, Kagan, Strauss, Schwartzman JHEP 1502 (2015) 118]
[de Oliveira, Kagan, Mackey, Nachman, Schwartzman JHEP 1607 (2016) 069]

coordinates

features



(a) ParticleNet

Qu & Guskos, arXiv:1902.08570

using full jet/event information for H/W/Z-boson tagging

adapted from
Dreyer & Qu
2012.08526

QCD rejection with

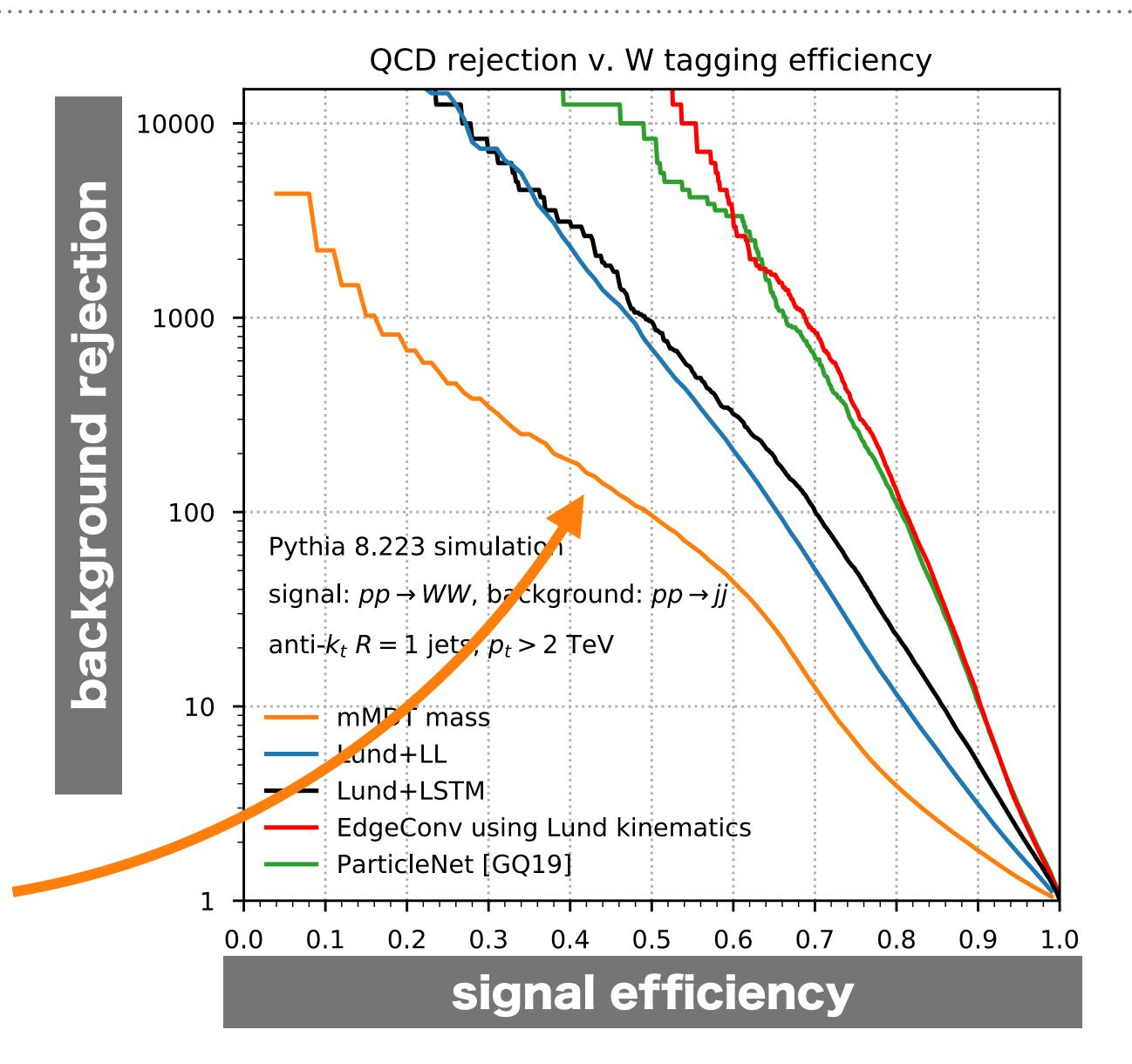
just jet mass

(SD/mMDT)

i.e. 2008 tools &

their 2013/14

descendants





using full jet/event information for H/W/Z-boson tagging

adapted from
Dreyer & Qu
2012.08526

10000 ejectio 1000 x100100 Pythia 8.223 simulation signal: $pp \rightarrow WW$, by ckground: $pp \rightarrow jj$ anti- $k_t R = 1$ jets, $p_t > 2$ TeV 10 mMVI mass Land+LL Lund+LSTM EdgeConv using Lund kinematics ParticleNet [GQ19] 0.5 0.9 0.6 8.0 0.2 signal efficiency

QCD rejection v. W tagging efficiency

QCD rejection
 with use of full jet
 substructure
 (2021 tools)

100x better

First started to be exploited by Thaler & Van Tilburg with "N-subjettiness" (2010/11)

QCD rejection with just jet mass (SD/mMDT)
i.e. 2008 tools & their 2013/14
descendants

can we trust machine learning? A question of confidence in the training...



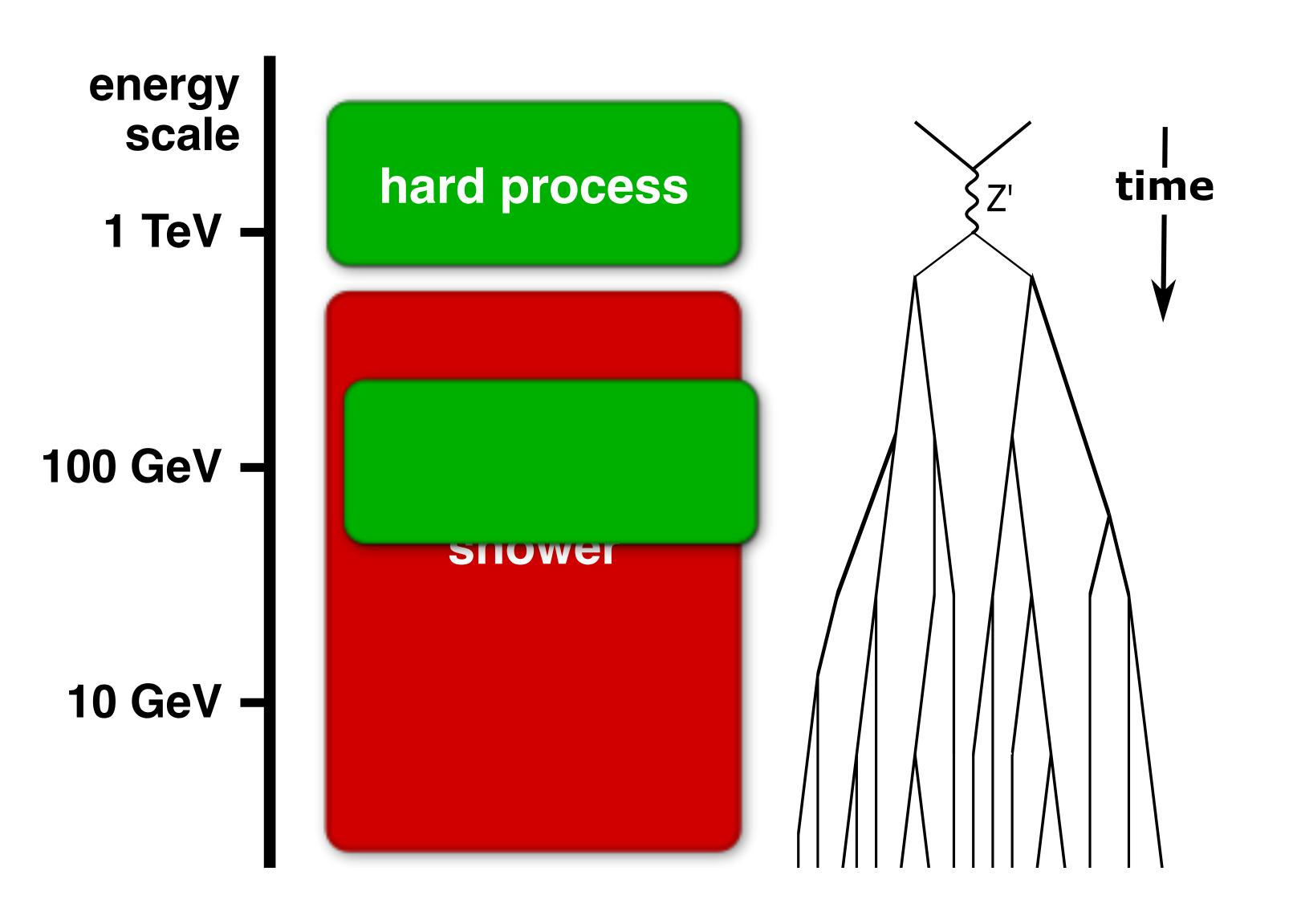
Unless you are highly confident in the information you have about the markets, you may be better off ignoring it altogether

- Harry Markowitz (1990 Nobel Prize in Economics) [via S Gukov]

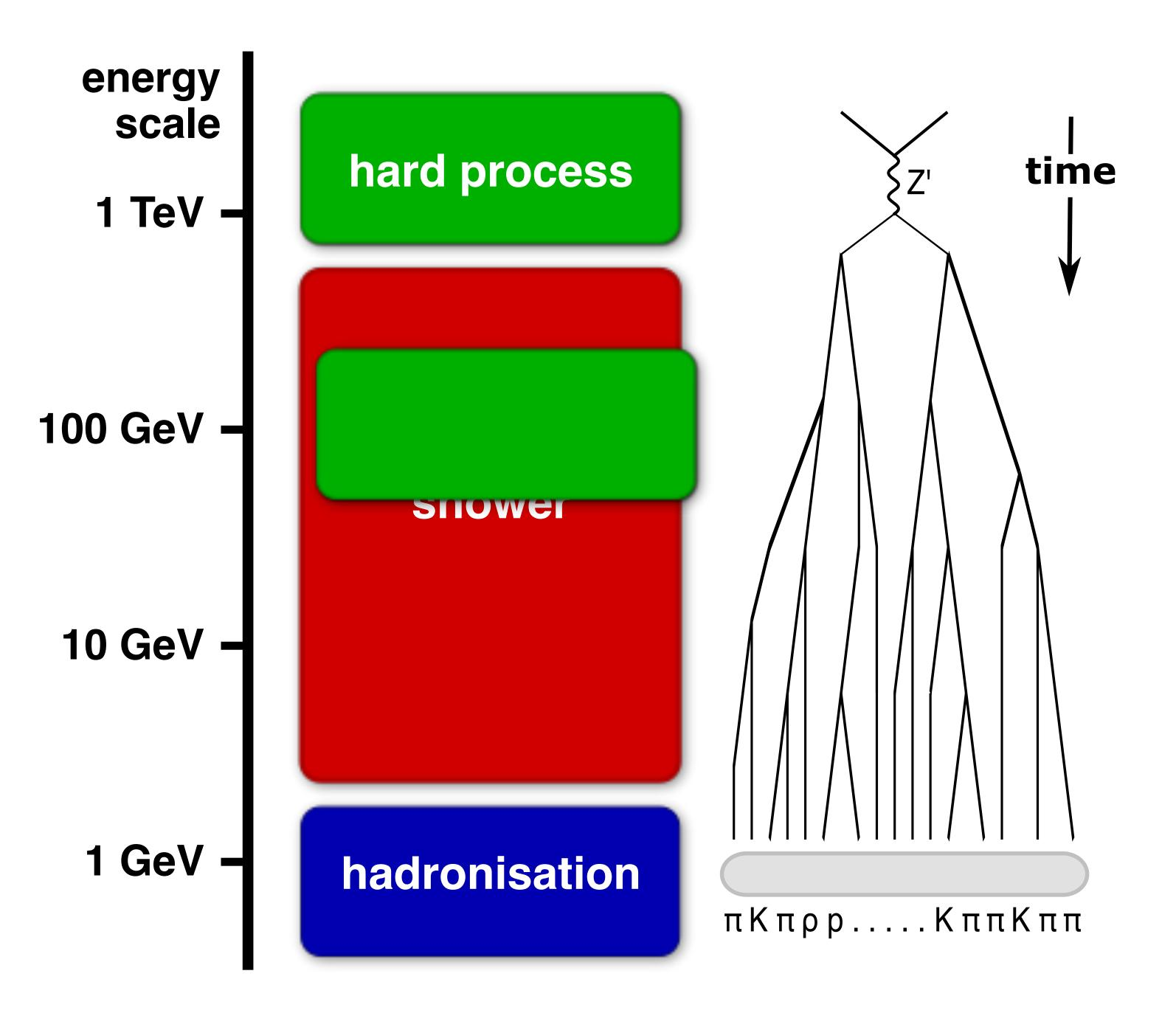
Elements of a Monte Carlo event generator



schematic view of key components of QCD predictions and Monte Carlo event simulation

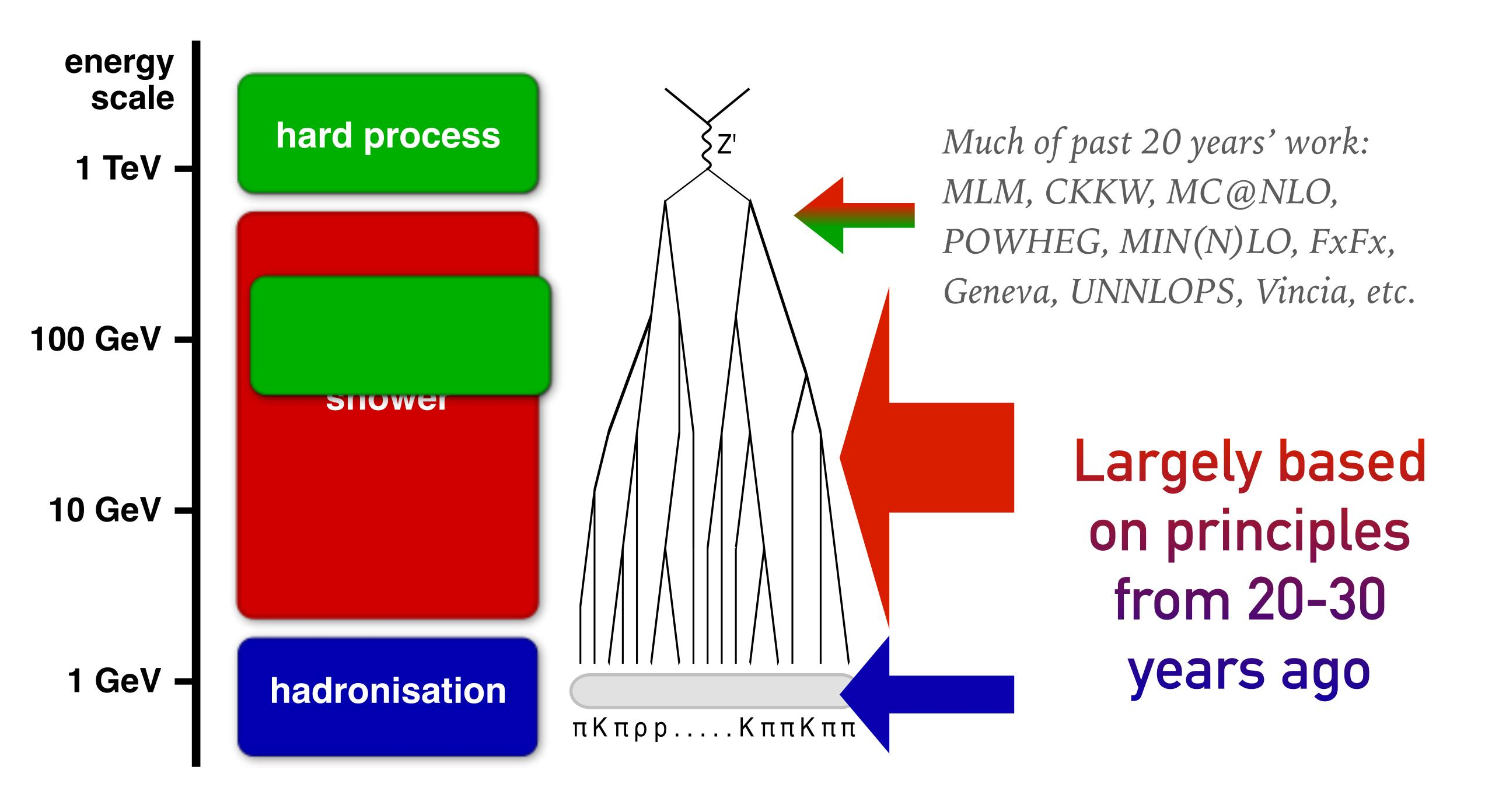


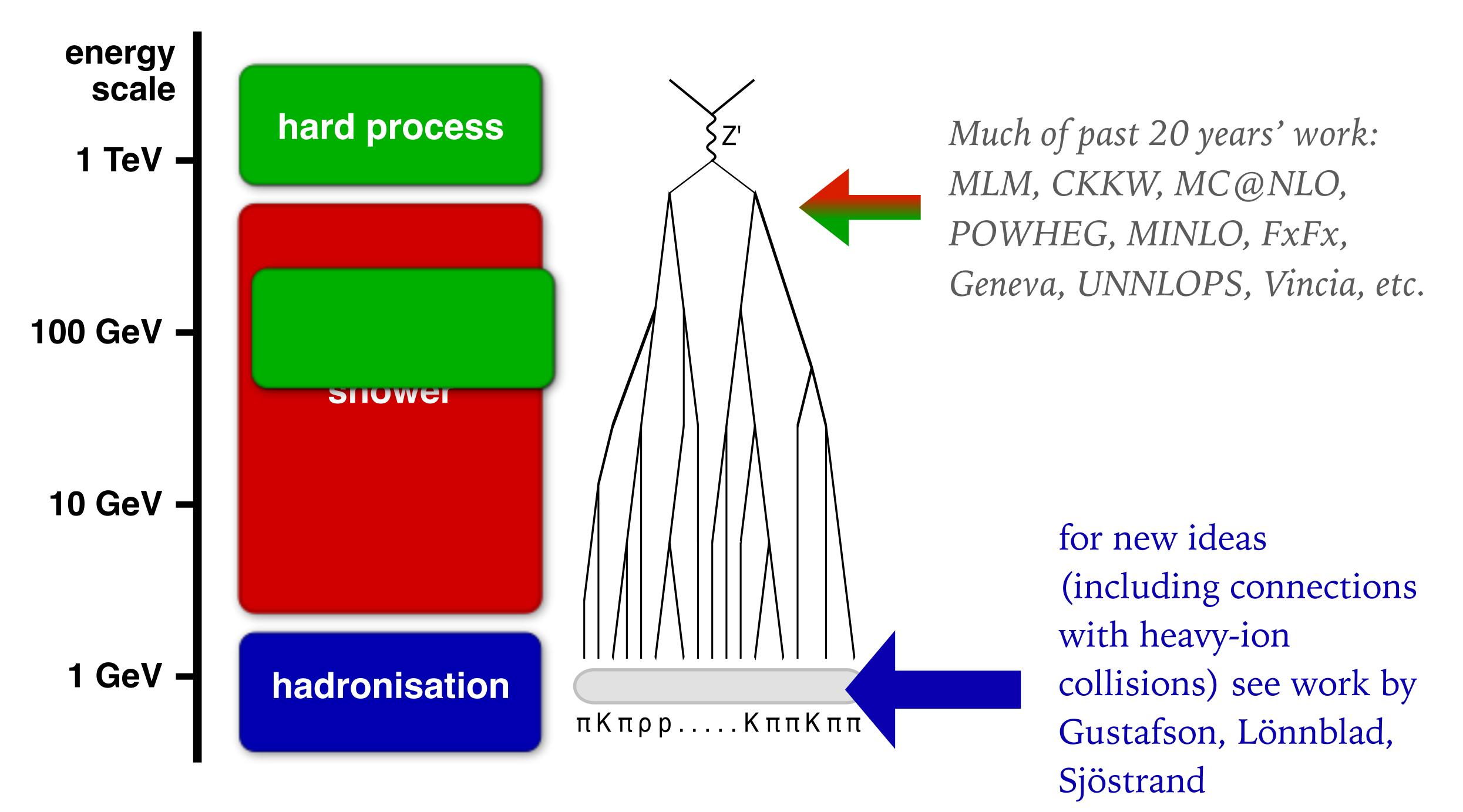
schematic view of key components of QCD predictions and Monte Carlo event simulation

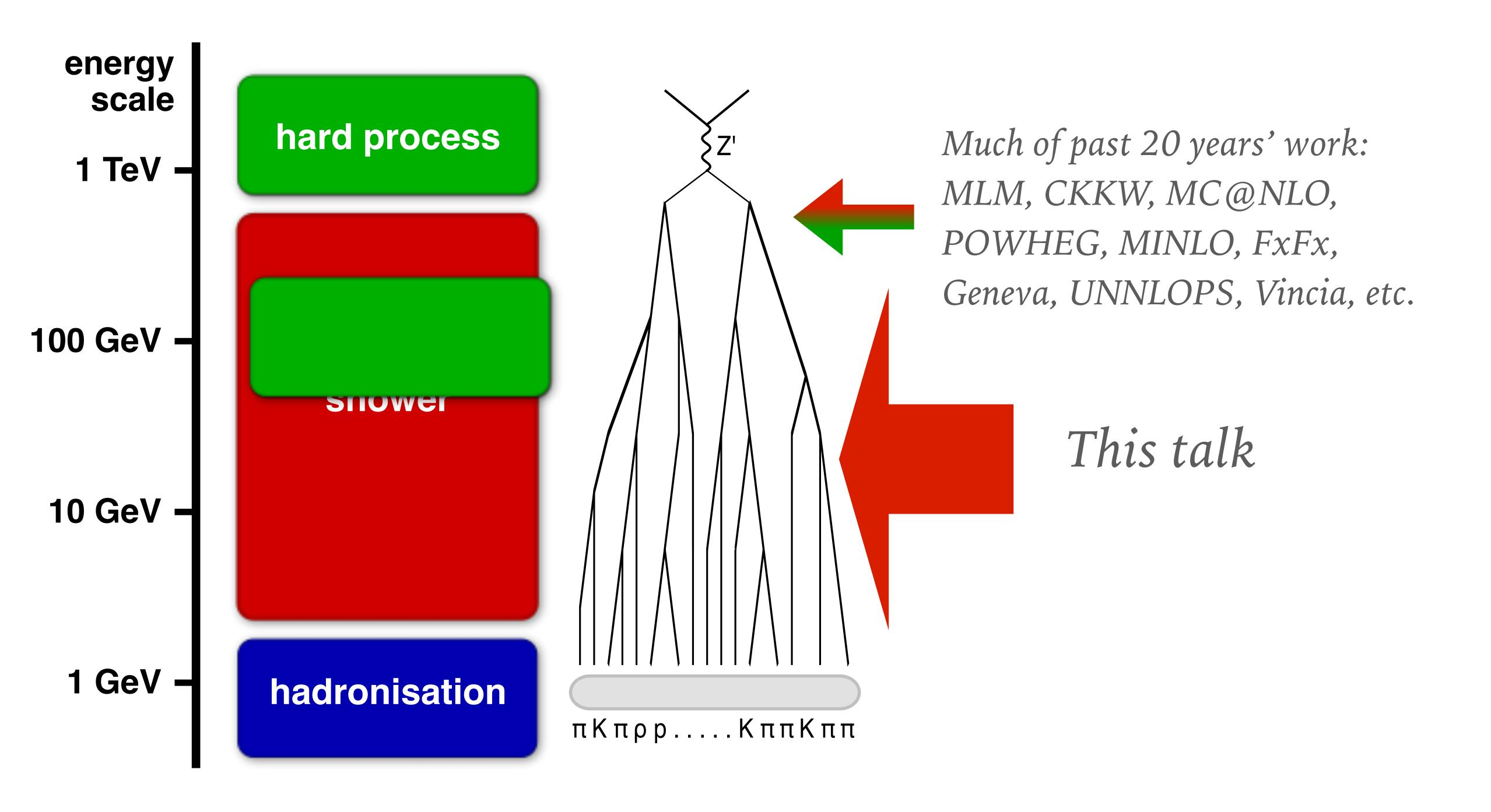


schematic view of key components of QCD predictions and Monte Carlo event simulation

pattern of particles in MC can be directly compared to pattern in experiment







parton shower basics

illustrate with dipole / antenna showers

Gustafson & Pettersson 1988, Ariadne 1992, main Sherpa & Pythia8 showers, option in Herwig7, Vincia & Dire showers & (partially) Deductor shower

Example of radioactive decay (limit of long half-life)

Constant decay rate μ per unit time, total time $t_{\rm max}$. Find distribution of emissions.

1. write as coupled evolution equations for probability P_0 , P_1 , P_2 , etc., of having 0,1,2,... emissions

$$\frac{dP_n}{dt} = -\mu P_n(t) + \mu P_{n-1}(t)$$

$$n \to n+1$$

$$n-1 \to n$$

[easy to implement in Monte Carlo approach]

Example of radioactive decay (limit of long half-life)

Constant decay rate μ per unit time, total time $t_{\rm max}$. Find distribution of emissions.

1. write as coupled evolution equations for probability P_0 , P_1 , P_2 , etc., of having 0,1,2,... emissions

$$\frac{dP_n}{dt} = -\mu P_n(t) + \mu P_{n-1}(t)$$

$$n \to n+1$$

$$n-1 \to n$$

[easy to implement in Monte Carlo approach]

Monte Carlo solution (repeat following procedure many times to get distribution of n, $\{t_i\}$)

- a. start with n = 0, $t_0 = 0$
- b. Choose random number r (0 < r < 1) and find t_{n+1} that satisfies

$$r = e^{-\mu(t_{n+1} - t_n)}$$
 [i.e. randomly sample

[i.e. randomly sample exponential distribution]

c. If $t_{n+1} < t_{\text{max}}$, increment n, go to step b

Monte Carlo worked example

E.g. for decay rate $\mu = 1$, total time $t_{\text{max}} = 2$

- \blacktriangleright start with $n = 0, t_0 = 0$
- ➤ random number r = 0.6 → $t_1 = t_0 + \log(1/r) = 0.51$ [emission 1]
- ➤ random number r = 0.3 → $t_2 = t_1 + \log(1/r) = 1.71$ [emission 2]
- ➤ random number r = 0.4 → $t_3 = t_2 + \log(1/r) = 2.63$ [> t_{max} , so stop]
- This event has two emissions at times $\{t_1 = 0.51, t_2 = 1.71\}$

Monte Carlo solution (repeat following procedure many times to get distribution of n, $\{t_i\}$)

- a. start with n = 0, $t_0 = 0$
- b. Choose random number r (0 < r < 1) and find t_{n+1} that satisfies

$$r = e^{-\mu(t_{n+1} - t_n)}$$

[i.e. randomly sample

exponential distribution]

c. If $t_{n+1} < t_{\text{max}}$, increment n, go to step b

V

Start with q-qbar state.

Throw a random number to determine down to what scale state persists unchanged

$$\frac{dP_2(v)}{dv} = -f_{2\to 3}^{q\bar{q}}(v) P_2(v)$$

V

Start with q-qbar state.

Throw a random number to determine down to what scale state persists unchanged

$$\frac{dP_2(v)}{dv} = -f_{2\to 3}^{q\bar{q}}(v) P_2(v)$$

V0

Start with q-qbar state.

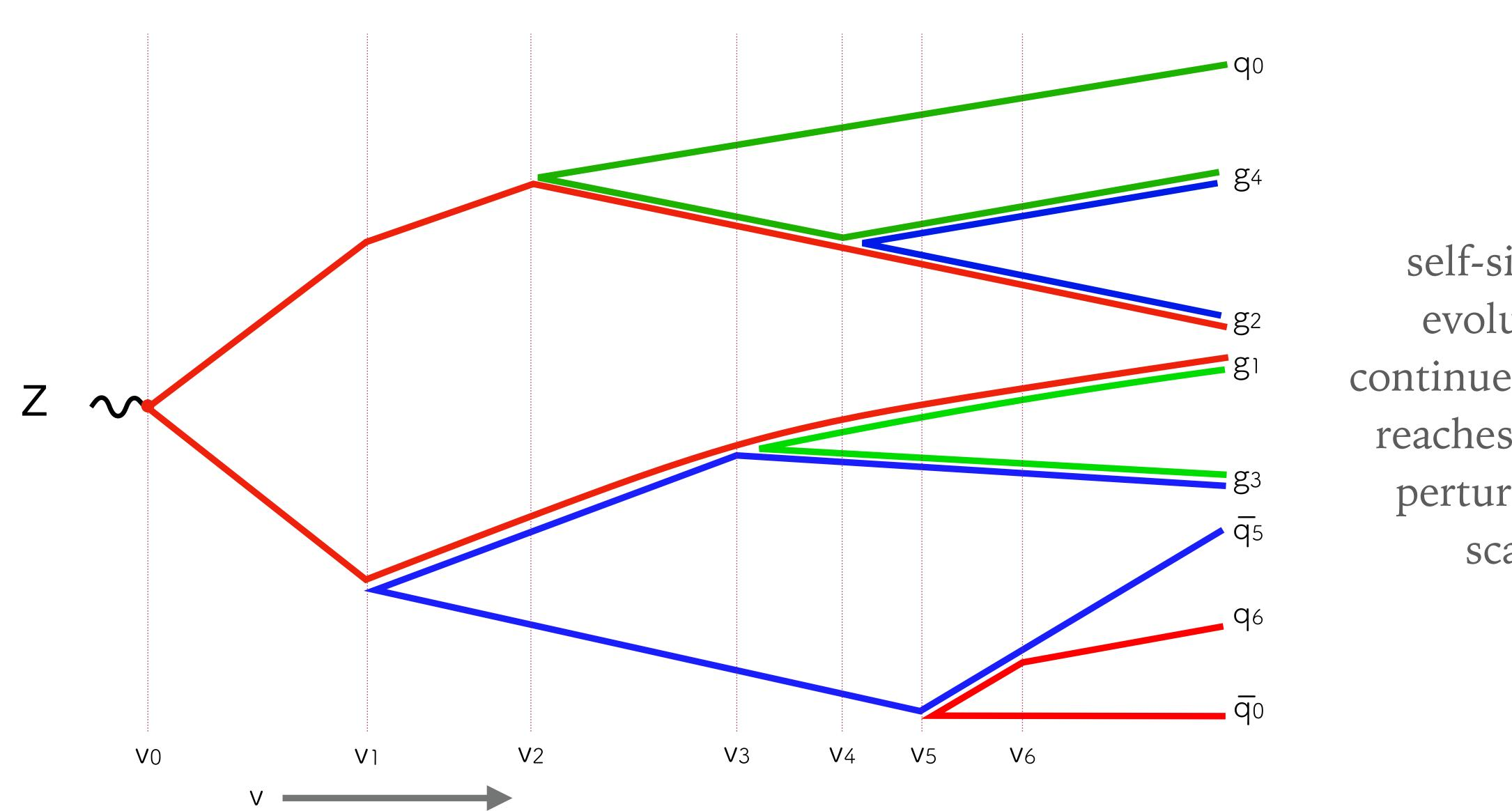
Throw a random number to determine down to what scale state persists unchanged

At some point, state splits $(2\rightarrow 3, i.e. emits gluon)$. Evolution equation changes

$$\frac{dP_3(v)}{dv} = -\left[f_{2\to 3}^{qg}(v) + f_{2\to 3}^{g\bar{q}}(v)\right] P_3(v)$$

gluon is part of two dipoles (qg), $(g\bar{q})$, each treated as independent

(many showers use a large N_C limit)



self-similar evolution continues until it reaches a nonperturbative scale

what does a parton shower achieve?

not just a question of ingredients, but also the final result of assembling them together

what should a parton shower achieve?

not just a question of ingredients, but also the final result of assembling them together

it's a complicated issue...

➤ For a total cross section, e.g. for Higgs production, it's easy to talk about systematic improvements (LO, NLO, NNLO, ...). But they're restricted to that one observable

it's a complicated issue...

- ➤ For a total cross section, e.g. for Higgs production, it's easy to talk about systematic improvements (LO, NLO, NNLO, ...). But they're restricted to that one observable
- ➤ With a parton shower (+hadronisation) you produce a "realistic" full set of particles. You can ask questions of arbitrary complexity:
 - > the multiplicity of particles
 - > the total transverse momentum with respect to some axis (broadening)
 - ➤ the angle of 3rd most energetic particle relative to the most energetic one [machine learning might "learn" many such features]

it's a complicated issue...

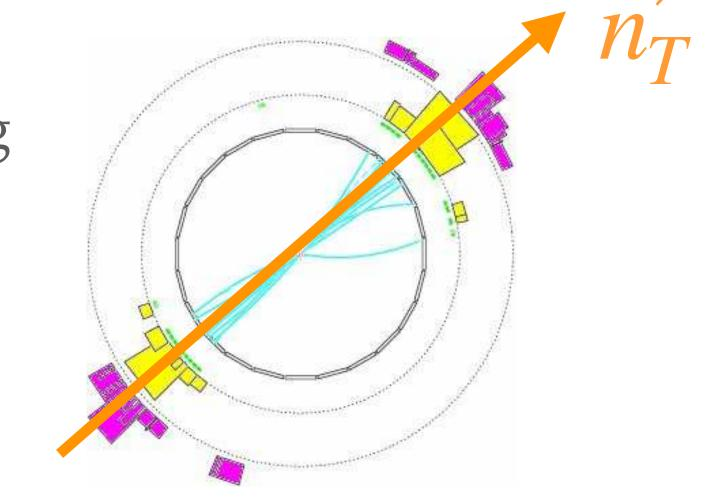
- ➤ For a total cross section, e.g. for Higgs production, it's easy to talk about systematic improvements (LO, NLO, NNLO, ...). But they're restricted to that one observable
- ➤ With a parton shower (+hadronisation) you produce a "realistic" full set of particles. You can ask questions of arbitrary complexity:
 - > the multiplicity of particles
 - > the total transverse momentum with respect to some axis (broadening)
 - ➤ the angle of 3rd most energetic particle relative to the most energetic one [machine learning might "learn" many such features]

how can you prescribe correctness & accuracy of the answer, when the questions you ask can be arbitrary?

The standard answer so far

It's common to hear that showers are Leading Logarithmic (LL) accurate.

That language, widespread for multiscale problems, comes from analytical resummations. E.g. transverse momentum broadening



$$B = \frac{\sum_{i} |\overrightarrow{p}_{i} \times \overrightarrow{n}_{T}|}{\sum_{i} |\overrightarrow{p}_{i}|}$$

You can resum cross section for B to be very small (as it is in most events)

Catani, Trentadue, Turnock & Webber '93

Until not so long ago: nobody was sure of the accuracy (probably "LL")


In the past you sometimes saw statements like "Following standard practice to improve the logarithmic accuracy of the parton shower, the soft enhanced term of the splitting functions is rescaled by $1+a_s(t)/(2\pi)K$ " $[K \sim A_2 \text{ in cusp anomalous dimension}]$

Questions:

- 1) Which is it? LL or better? Is better than LL even possible?
- 2) For what observables does accuracy hold?
- 3) What good is it to know that some handful of observables is LL (or whatever) when you want to calculate arbitrary observables?
- 4) Does LL even mean anything when you do machine learning?
- 5) Why only "LL" when analytic resummation can do so much better?
- 6) Do better ingredients (e.g. higher-order splitting functions) make better showers?



Mrinal Dasgupta Manchester



Frédéric Dreyer Oxford



Keith Hamilton Univ. Coll. London



Pier Monni CERN



Gavin Salam Oxford



Grégory Soyez IPhT, Saclay



Emma Slade Oxford (PhD) \rightarrow GSK.ai



Basem El-Menoufi Manchester



Alexander Karlberg
Oxford



Rok Medves Oxford (PhD)



Ludovic Scyboz Oxford



since 2017

Rob Verheyen Univ. Coll. London

PanScales

A project to bring logarithmic understanding and accuracy to parton showers



Melissa van Beekveld Oxford



Silvia Ferrario Ravasio Oxford



Alba Soto Ontoso IPhT, Saclay

ince 2020

Our proposal for investigating shower accuracy

Resummation

Establish logarithmic accuracy for main classes of resummation:

- ➤ global event shapes (thrust, broadening, angularities, jet rates, energy-energy correlations, ...)
- non-global observables (cf. Banfi, Corcella & Dasgupta, hep-ph/0612282)
- ➤ fragmentation / parton-distribution functions
- multiplicity, cf. original Herwig angular-ordered shower from 1980's

Matrix elements

Establish in what sense iteration of (e.g. $2\rightarrow 3$) splitting kernel reproduces *N*-particle tree-level matrix elements *for any N*. Because this kind of info is exploited by machine-learning algorithms.

Our proposal for investigating shower accuracy

Resummation

Establish logarithmic accuracy for main classes of resummation:

- ➤ global event shapes (thrust, broadening, angularities, jet rates, energy-energy correlations, ...)
- non-global observables (cf. Banfi, Corcella & Dasgupta, hep-ph/0612282)
- ➤ fragmentation / parton-distribution functions
- > multiplicity, cf. original Herwig angular-ordered shower from 1980's

Matrix elements

Establish in what sense iteration of (e.g. $2\rightarrow 3$) splitting kernel reproduces *N*-particle tree-level matrix elements *for any N*. Because this kind of info is exploited by machine-learning algorithms.

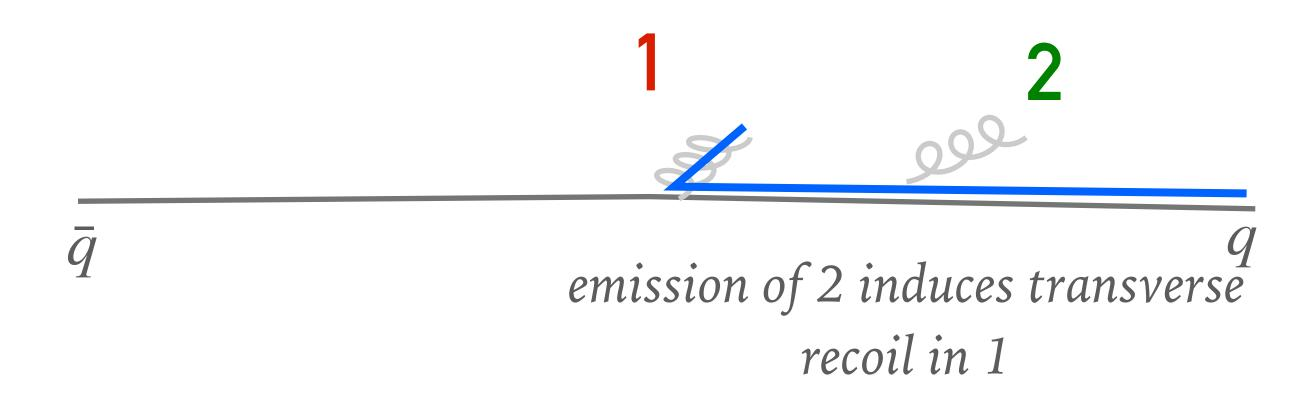
Baseline "NLL" requirements

Aim for NLL, control of $\alpha_s^n L^n$

Aim for NDL, i.e. $\alpha_s^n L^{2n-1}$

Aim for correctness when all particles well separated in Lund diagram

Step 1: might existing (dipole) showers be OK (i.e. NLL)?

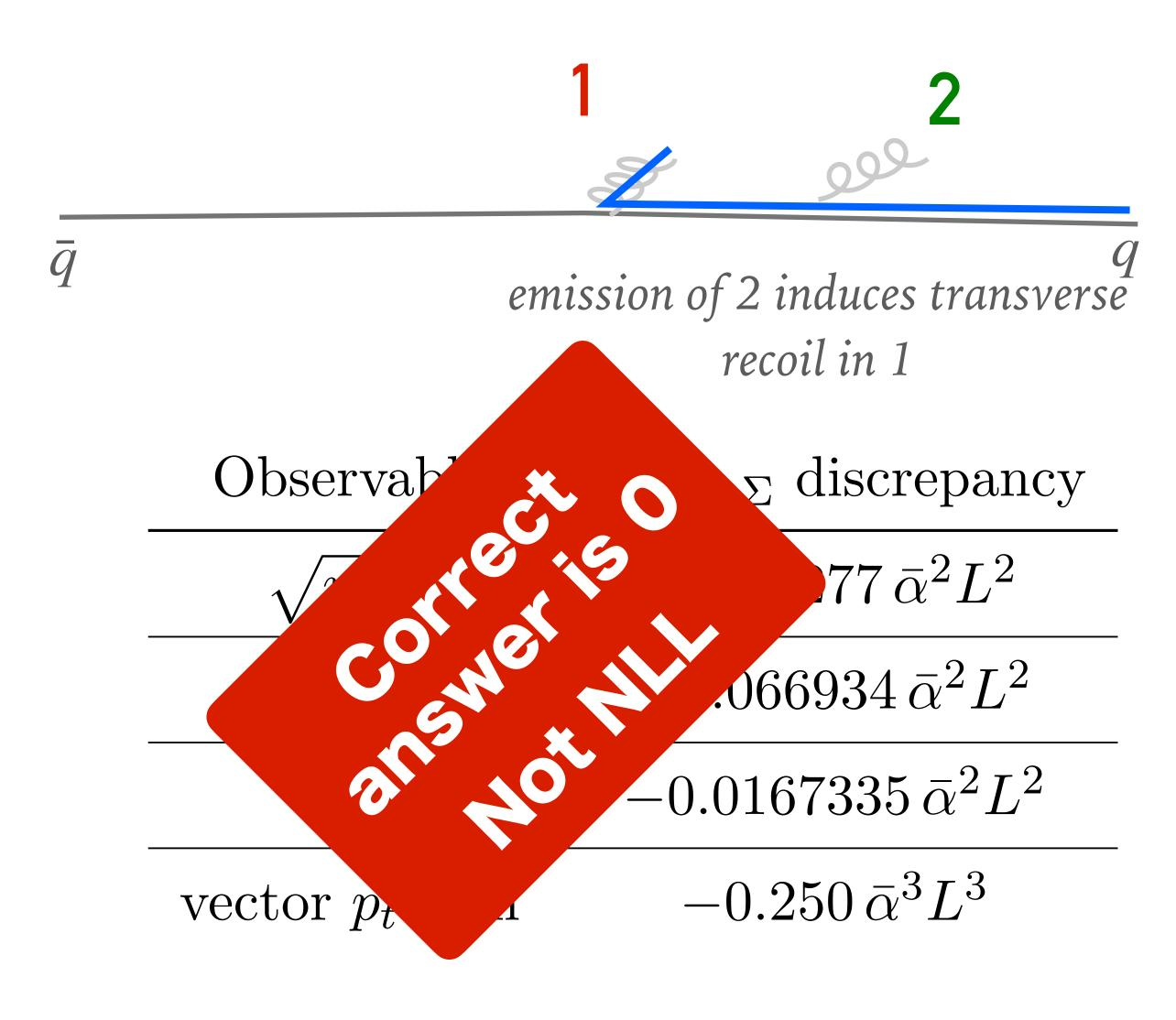


Observable	$NLL_{\ln \Sigma}$ discrepancy
$\sqrt{y_3^{ m cam}}$	$-0.18277\bar{\alpha}^{2}L^{2}$
FC_1	$-0.066934 \bar{\alpha}^2 L^2$
B_T	$-0.0167335\bar{\alpha}^2 L^2$
vector p_t sum	$-0.250ar{lpha}^3L^3$

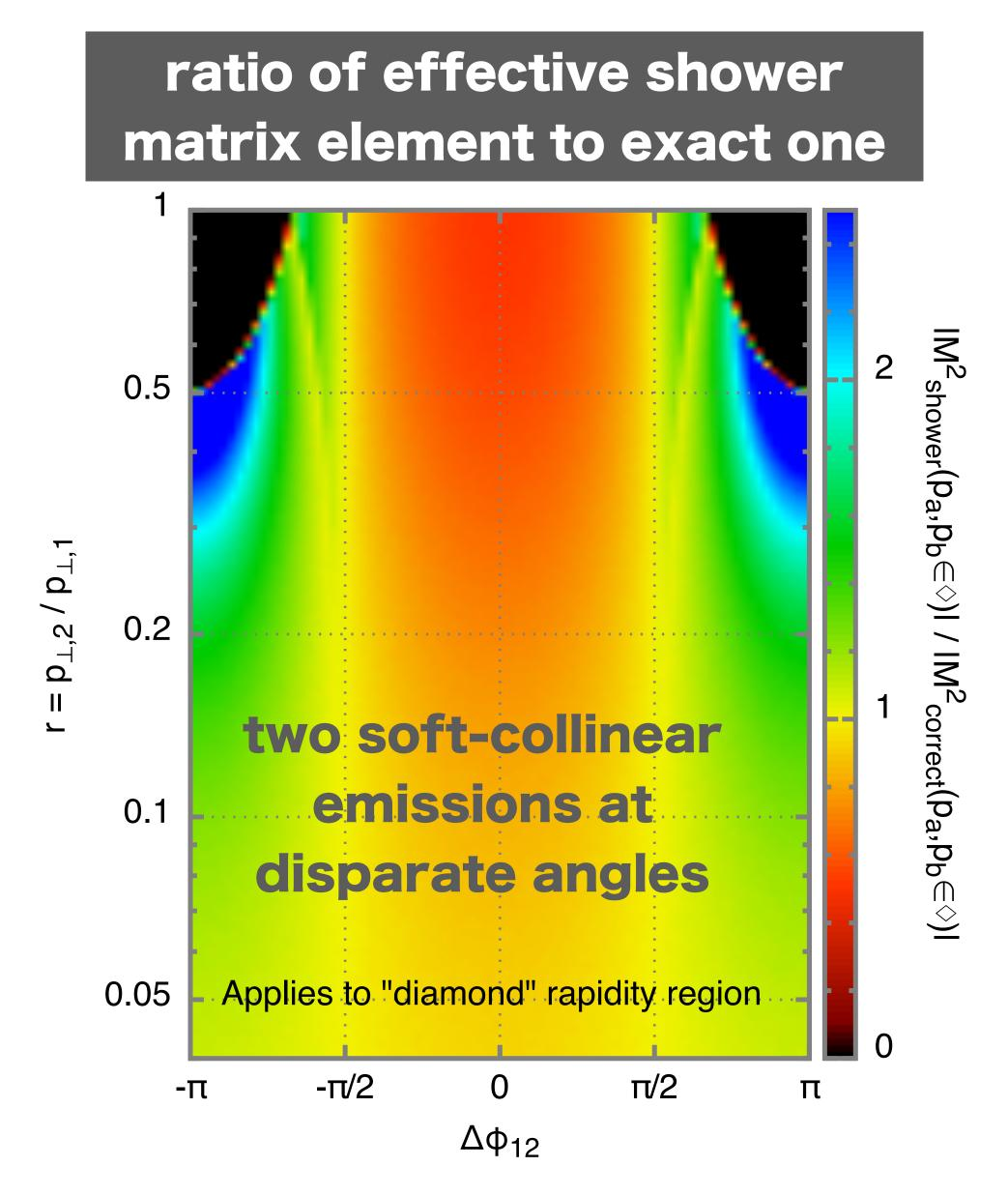
ratio of effective shower matrix element to exact one $|\mathsf{M}^2_{\mathsf{shower}}(\mathsf{p}_{\mathsf{a}},\mathsf{p}_{\mathsf{b}}\in \diamond)| / |\mathsf{M}^2_{\mathsf{correct}}(\mathsf{p}_{\mathsf{a}},\mathsf{p}_{\mathsf{b}}\in \diamond)|$ 0.5 $= p_{\perp,2} / p_{\perp,1}$ 0.2 two soft-collinear emissions at 0.1 disparate angles 0.05 Applies to "diamond" rapidity region $\pi/2$ $-\pi/2$ π -Π $\Delta \phi_{12}$

Dasgupta, Dreyer, Hamilton, Monni & GPS 1805.09327

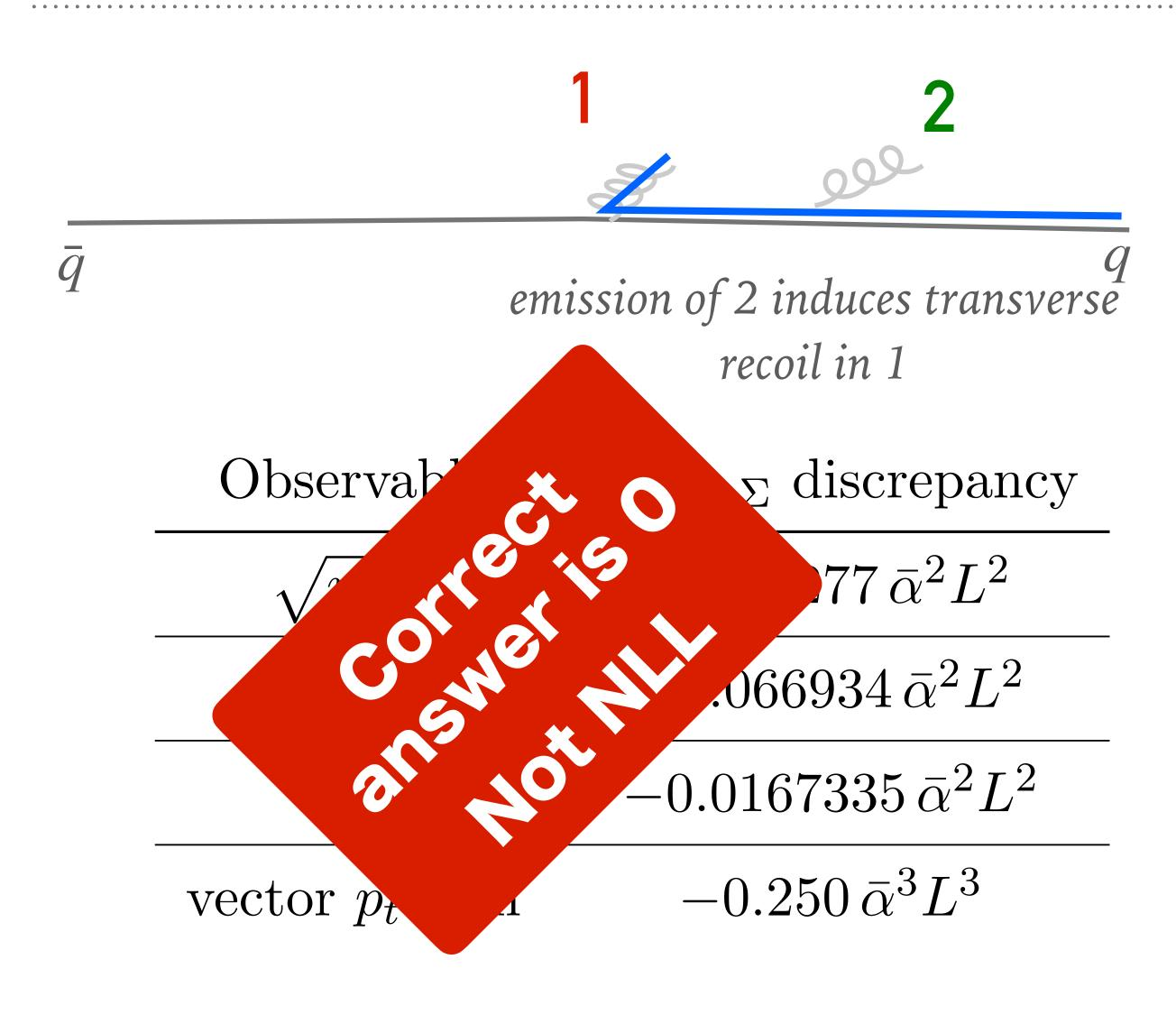
Step 1: might existing (dipole) showers be OK (i.e. NLL)?



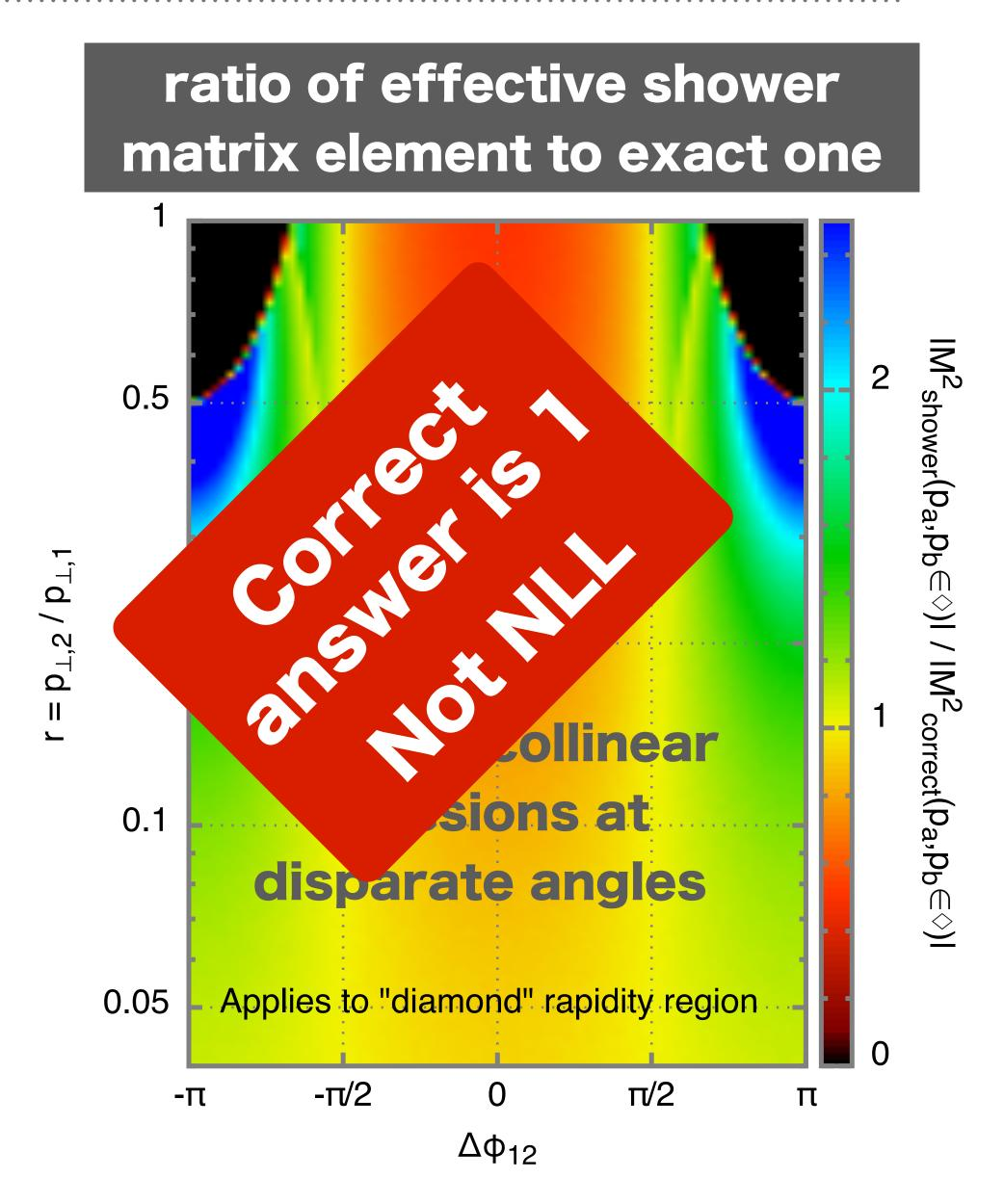
Dasgupta, Dreyer, Hamilton, Monni & GPS 1805.09327



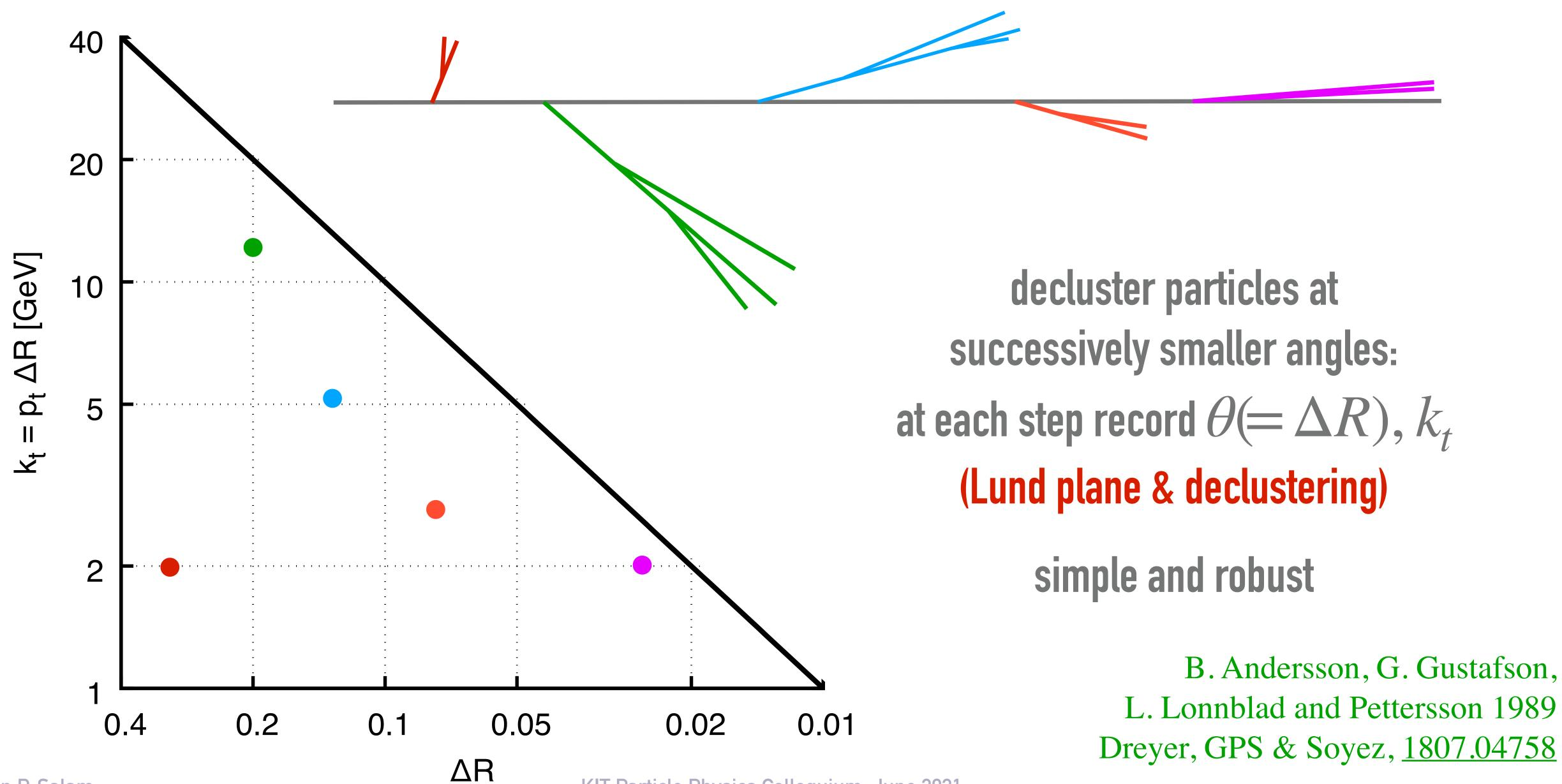
Step 1: might existing (dipole) showers be OK (i.e. NLL)?



Dasgupta, Dreyer, Hamilton, Monni & GPS 1805.09327

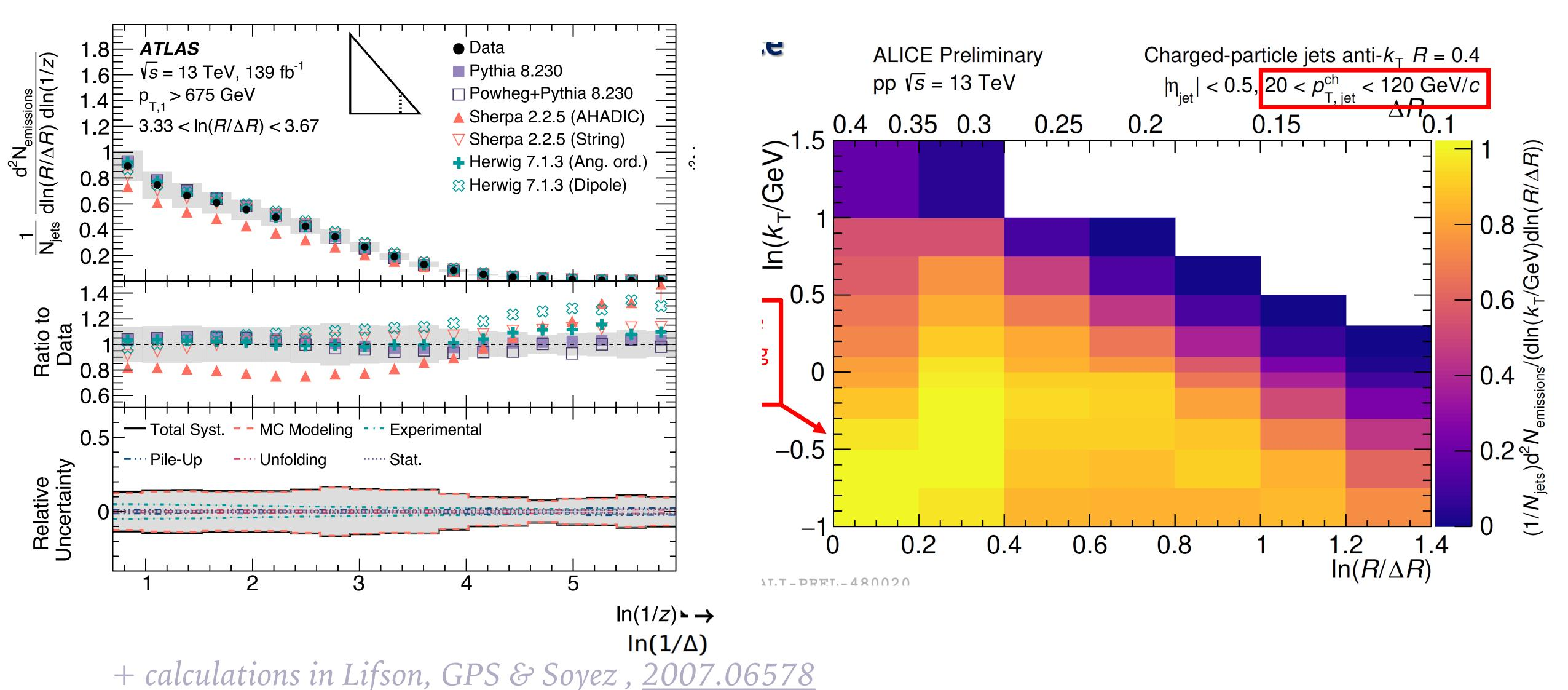


Step 2: find way to organise phase space of arbitrary events (for future tests)



Lund plane turns out to be powerful for measurements of jet substructure





Step 3a: identify some core principles for NLL showers

- 1. for a new emission k, when it is generated far in the Lund diagram from any other emission $(|d_{ki}^{Lund}| \gg 1)$, it should not modify the kinematics (Lund coordinates) of any preceding emission by more than an amount $\exp(-p|d_{ki}^{Lund}|)$, where $p = \mathcal{O}(1)$
- 2. when *k* is distant from other emissions, generate it with matrix element and phasespace (and associated Sudakov)

$$d\Phi_{k} |M_{1...k}|^{2}$$
 $d\Phi_{k-1} |M_{1...(k-1)}|^{2}$

[simple forms known from factorisation properties of matrix-elements]

- 3. emission k should not impact $d\Phi \times |M|^2$ ratio for subsequent distant emissions unless
 - a. they are at commensurate angle (or on k's Lund "leaf"), or
 - b. k was a hard collinear splitting, which can affect other hard collinear splittings (cross-talk on same leaf \equiv DGLAP, cross-talk on other leaves \equiv spin correlations)

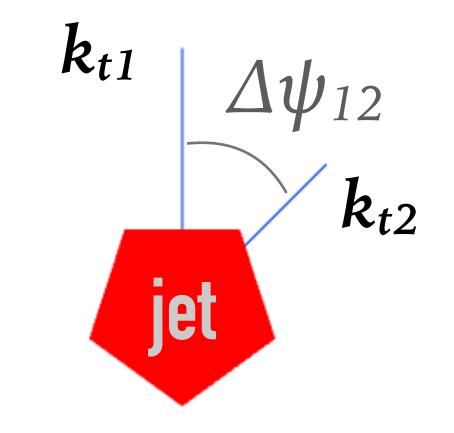
Step 3b: design proof-of-principle showers (final-state, leading colour)

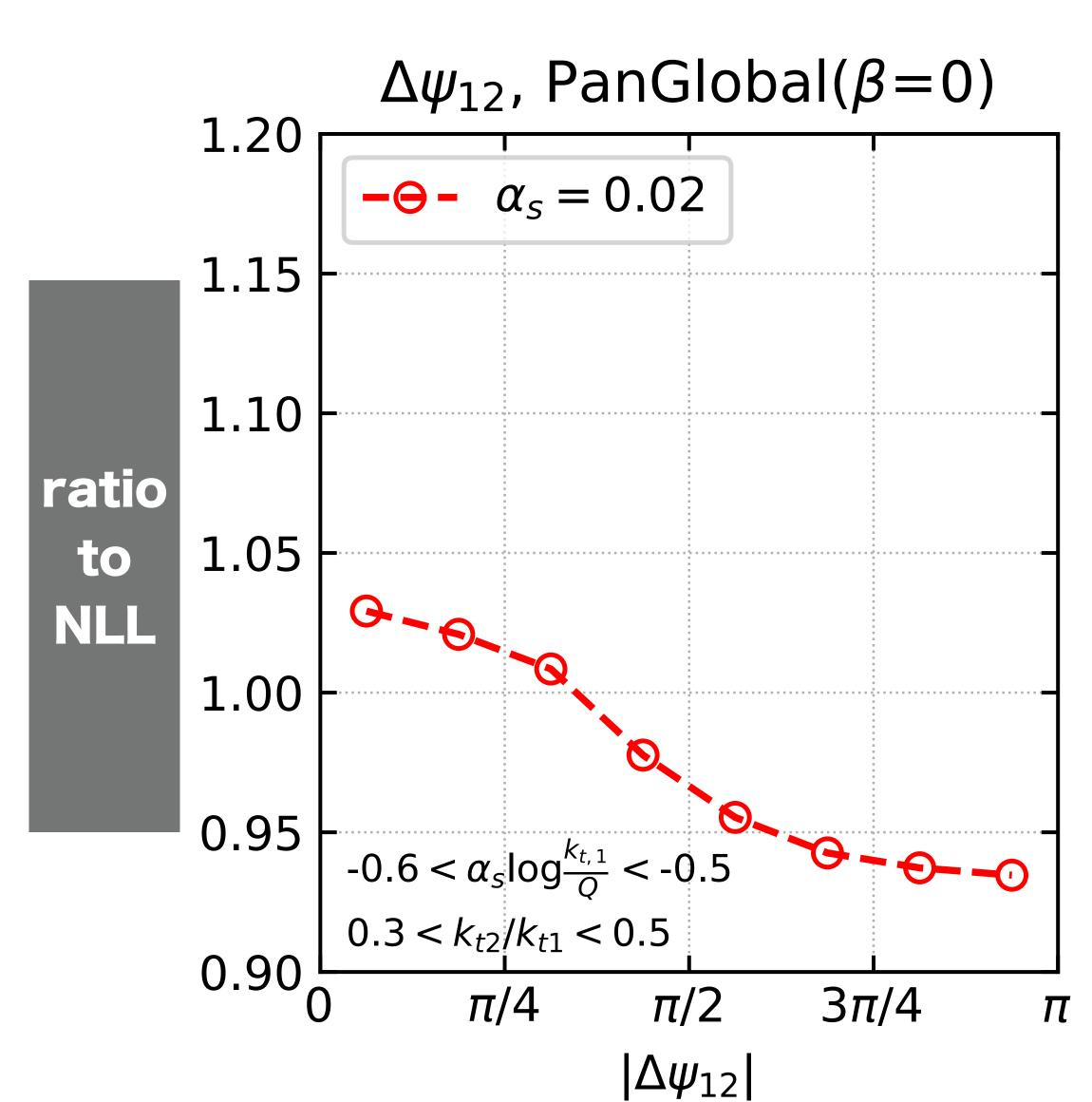
Degrees of freedom

- The order in which emissions are generated: in decreasing $v = k_t \theta^{\beta}$, with β a parameter that sets the class of ordering variable ($\beta = 0$ gives standard k_t -ordered showers).
- ➤ how other partons' momenta change when a gluon is emitted (recoil scheme)

Candidate showers

- ► **PanGlobal showers**: transverse recoil shared across all particles in the event, expected to be NLL for $0 \le \beta < 1$.
- ▶ **PanLocal showers**: all recoil shared locally within dipole, expected to be NLL for $0 < \beta < 1$. (NB: assignment of transverse recoil between dipole ends differs from standard dipole/antenna showers)

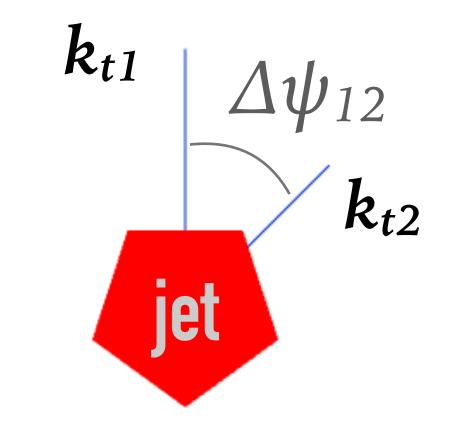


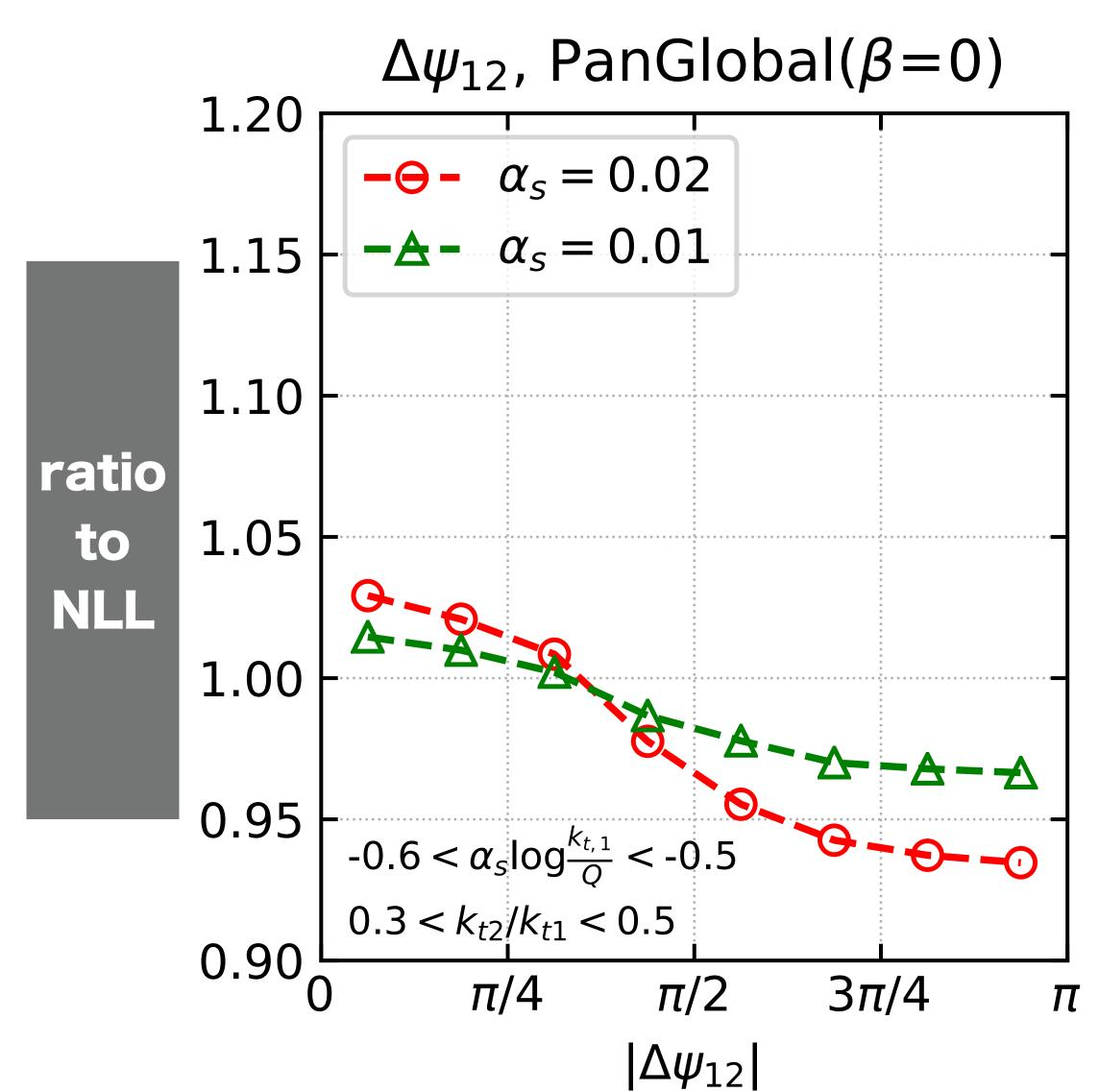


- run full shower

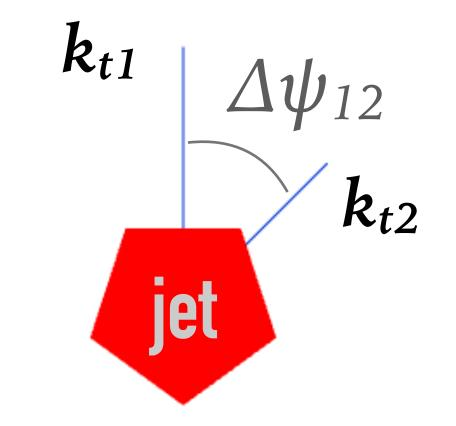
 with specific value of $\alpha_s(Q)$
- ratio to NLL should be flat $\equiv 1$
- ➤ it isn't: have we got an NLL mistake? Or a residual subleading (NNLL) term?

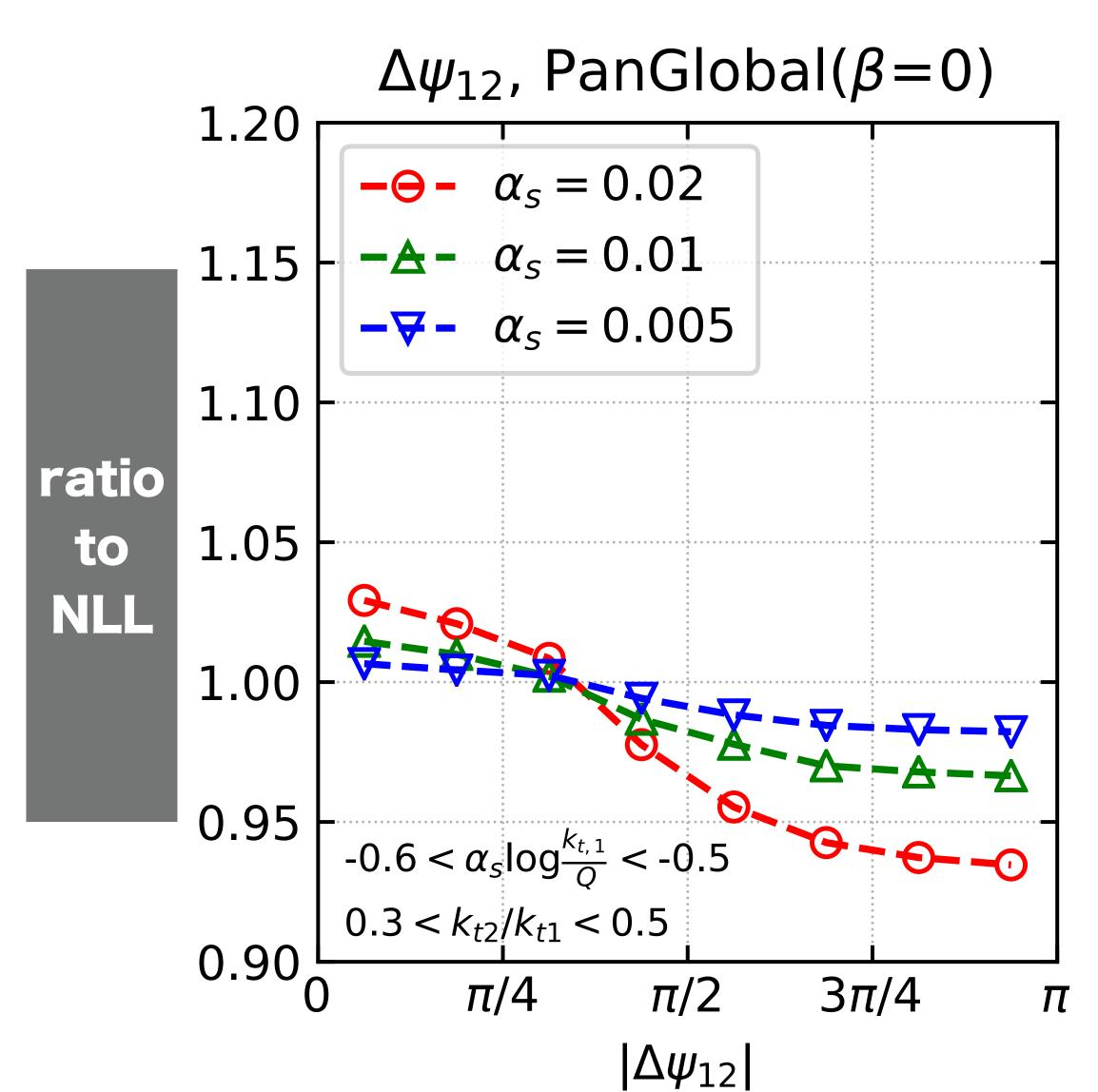
Gavin I hysics Colloquium, June 2021





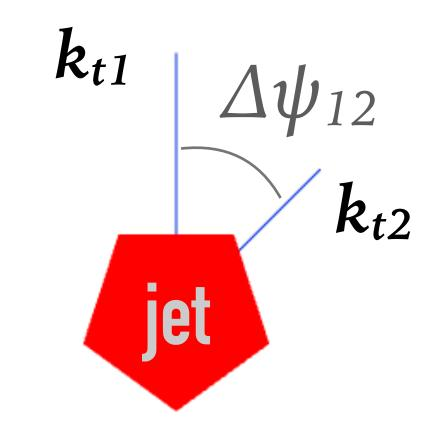
- run full shower
 with specific value of $\alpha_s(Q)$
- ratio to NLL should be flat $\equiv 1$
- ➤ it isn't: have we got an NLL mistake? Or a residual subleading (NNLL) term?
- > try halving $\alpha_s(Q)$, while keeping constant $\alpha_s L \ [L \equiv \ln k_{t1}/Q]$
- NLL effects, $(\alpha_s L)^n$, should be unchanged, subleading ones, $\alpha_s(\alpha_s L)^n$, halved

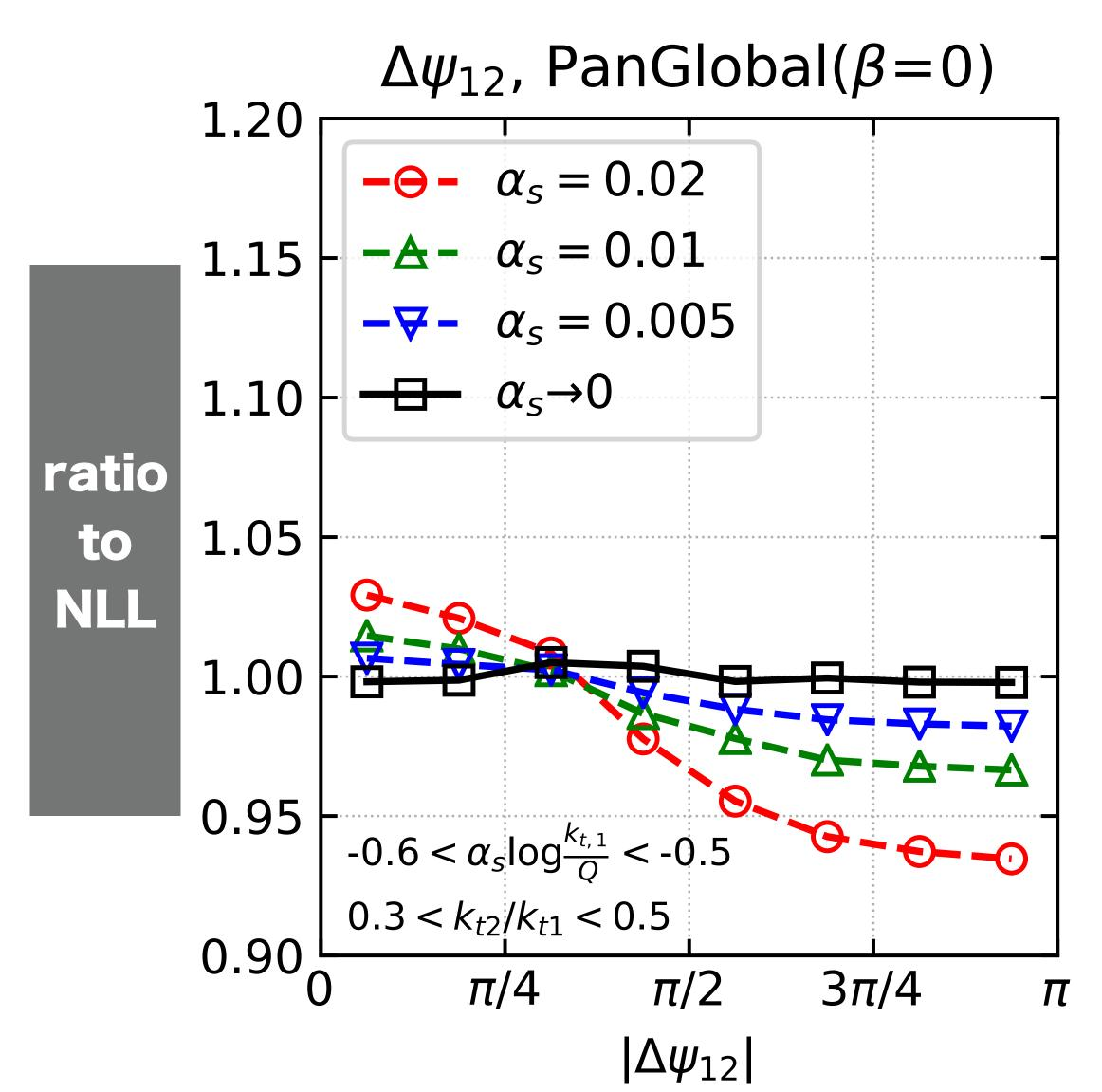




- run full shower

 with specific value of $\alpha_s(Q)$
- ightharpoonup ratio to NLL should be flat $\equiv 1$
- ➤ it isn't: have we got an NLL mistake? Or a residual subleading (NNLL) term?
- > try halving $\alpha_s(Q)$, while keeping constant $\alpha_s L \ [L \equiv \ln k_{t1}/Q]$
- NLL effects, $(\alpha_s L)^n$, should be unchanged, subleading ones, $\alpha_s(\alpha_s L)^n$, halved



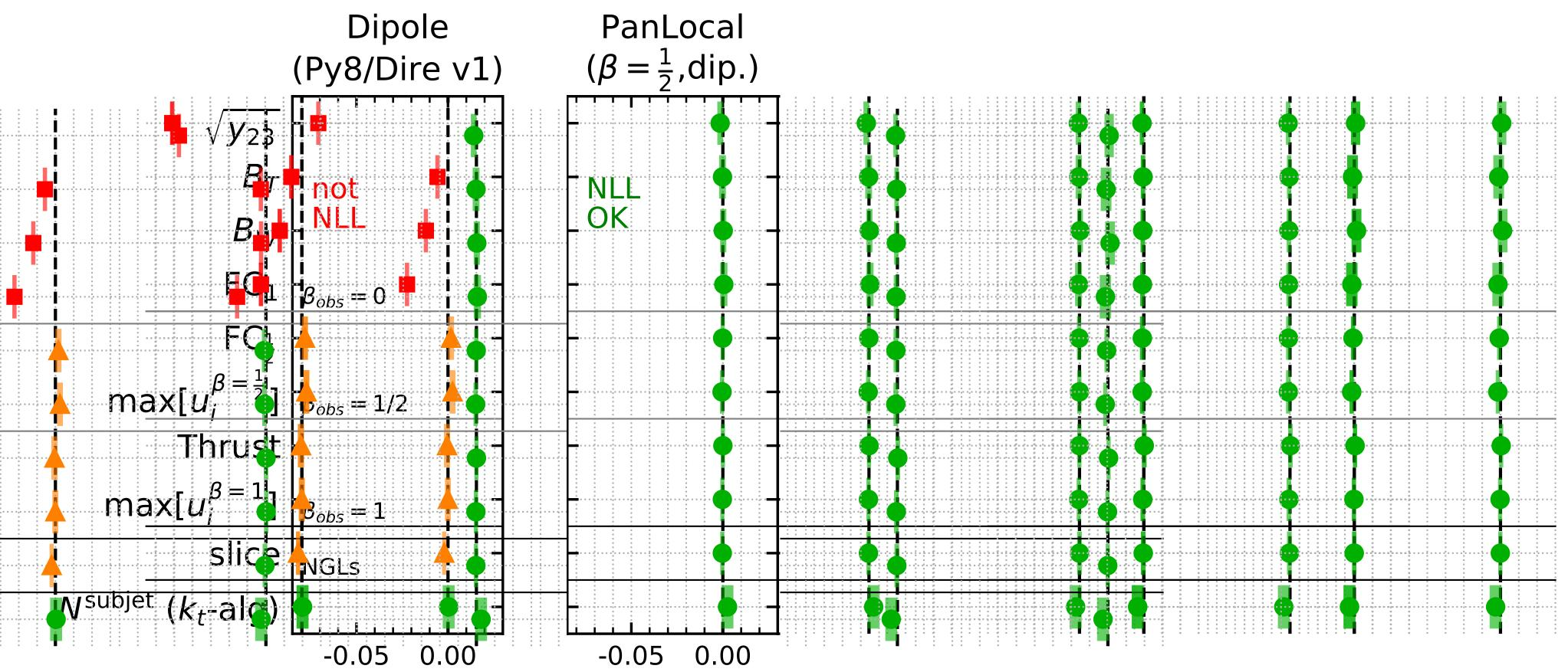


- run full shower
 with specific value of $\alpha_s(Q)$
- ightharpoonup ratio to NLL should be flat $\equiv 1$
- ➤ it isn't: have we got an NLL mistake? Or a residual subleading (NNLL) term?
- The try halving $\alpha_s(Q)$, while keeping constant $\alpha_s L$ [$L \equiv \ln k_{t1}/Q$]
- NLL effects, $(\alpha_s L)^n$, should be unchanged, subleading ones, $\alpha_s(\alpha_s L)^n$, halved
- ✓ extrapolation $\alpha_s \rightarrow 0$ agrees with NLL

standard parton showers

new "PanScales" parton showers, designed specifically to achieve NLL accuracy

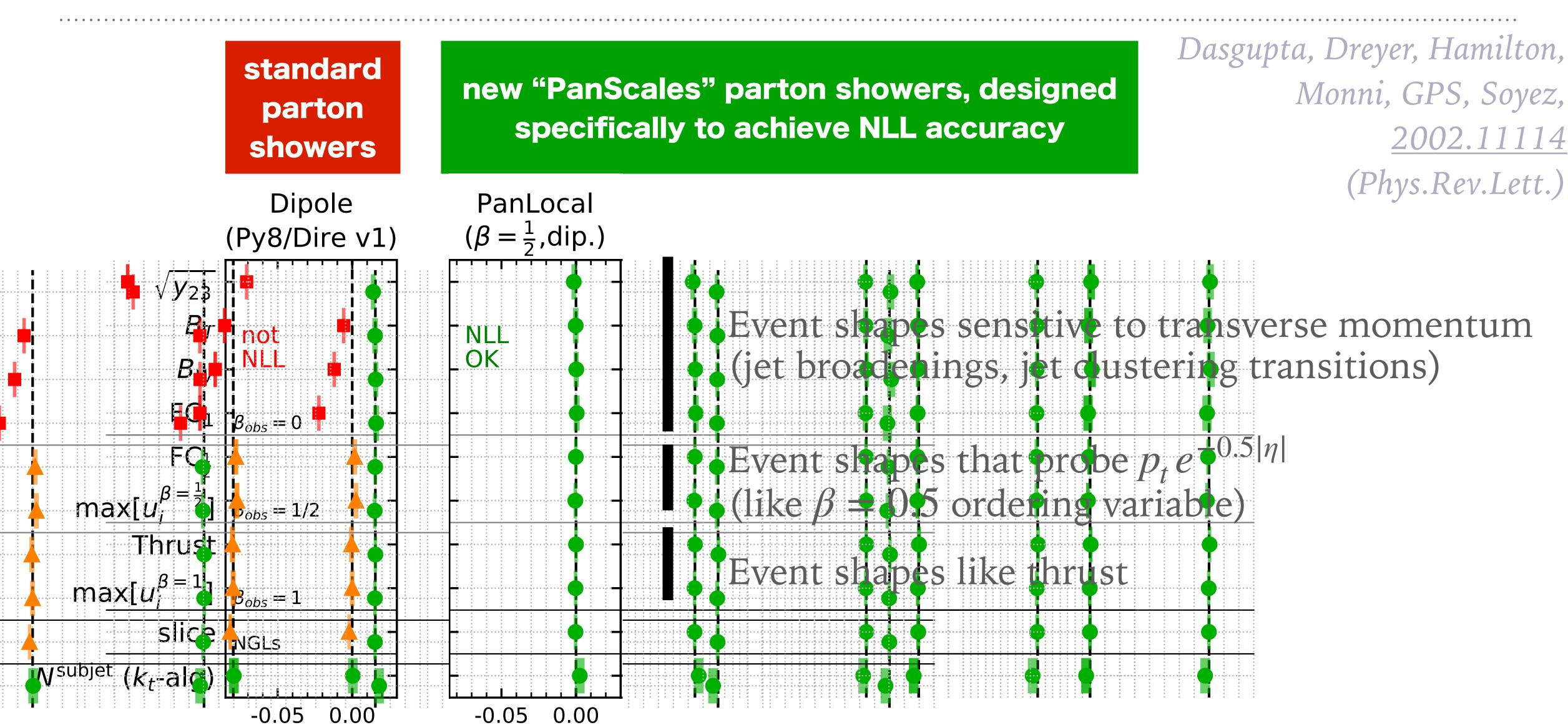
Dasgupta, Dreyer, Hamilton,
Monni, GPS, Soyez,
2002.11114
(Phys.Rev.Lett.)

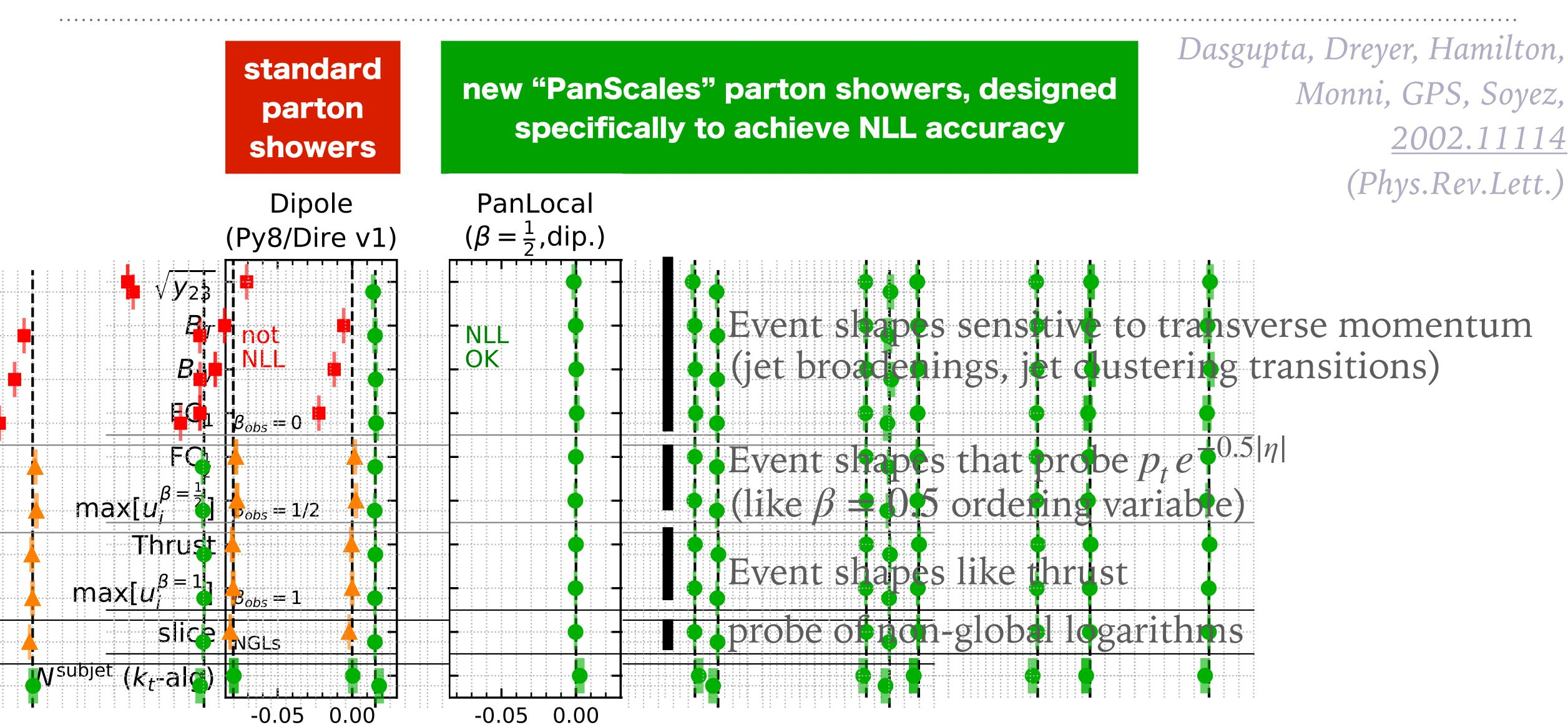


Relative deviation from NLL for $\alpha_s \rightarrow 0$

Dasgupta, Dreyer, Hamilton, standard new "PanScales" parton showers, designed Monni, GPS, Soyez, parton specifically to achieve NLL accuracy 2002.11114 showers (Phys.Rev.Lett.) Dipole PanLocal $(\beta = \frac{1}{2}, \text{dip.})$ (Py8/Dire v1) Event shapes sensitive to transverse momentum NLL OK (jet broadenings, jet dustering transitions) $\max[u_i^p]$ $p_{obs} = 1/2$ Thrust $\max[u_i^{\beta=\frac{1}{2}}]$ wsubjet -0.05 0.00 -0.05 0.00

Dasgupta, Dreyer, Hamilton, standard new "PanScales" parton showers, designed Monni, GPS, Soyez, parton specifically to achieve NLL accuracy 2002.11114 showers (Phys.Rev.Lett.) Dipole PanLocal $(\beta = \frac{1}{2}, \text{dip.})$ (Py8/Dire v1) Event shapes sensitive to transverse momentum NLL OK (jet broadenings, jet dustering transitions) $\max[u_i^p]$ $p_{obs} = 1/2$ Thrust Event shapes like thrust $\max[u_i^{\beta=\frac{1}{2}}]$ wsubjet -0.05 0.00 -0.05 0.00





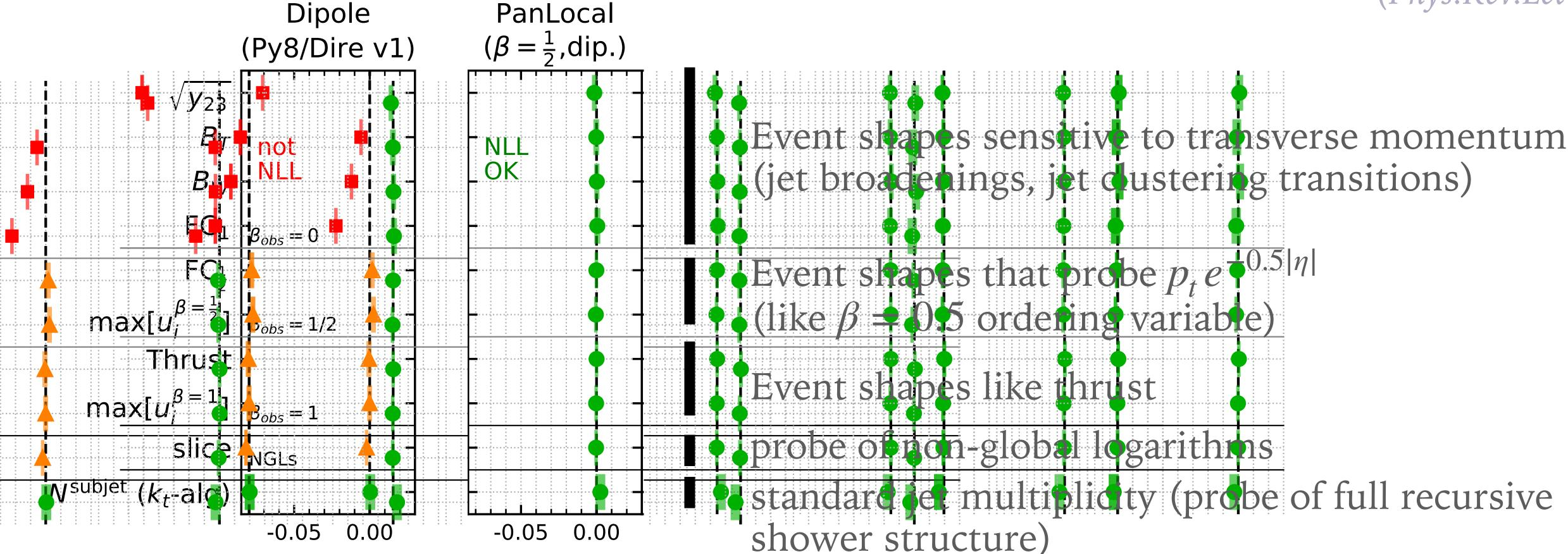


new "PanScales" parton showers, designed specifically to achieve NLL accuracy

Dasgupta, Dreyer, Hamilton,
Monni, GPS, Soyez,

2002.11114

(Phys.Rev.Lett.)



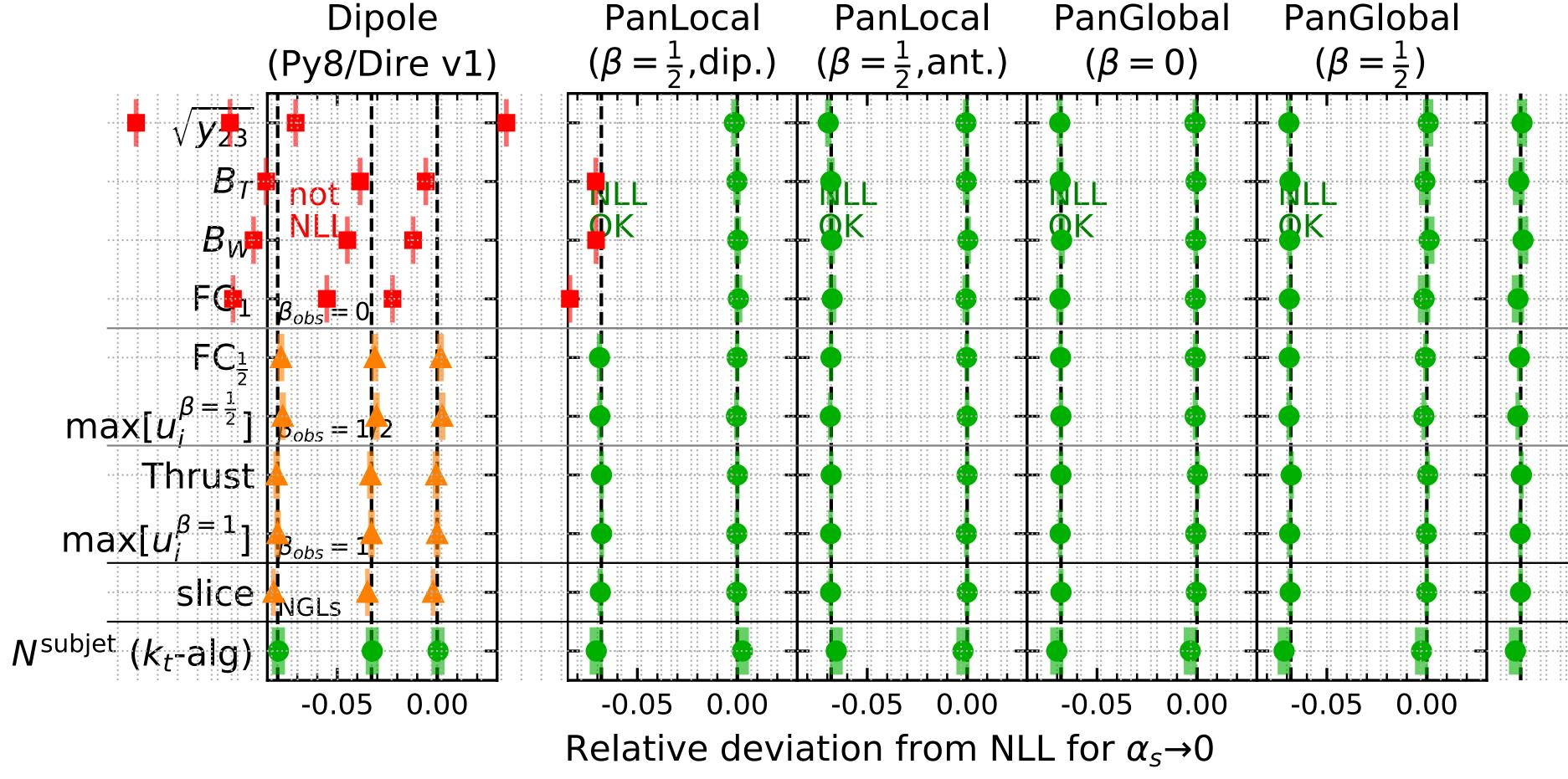


new "PanScales" parton showers, designed specifically to achieve NLL accuracy

Dasgupta, Dreyer, Hamilton,
Monni, GPS, Soyez,

2002.11114

(Phys.Rev.Lett.)



All PanScales shower
that are expected to
agree with NLL pass
these tests

(Standard dipole showers don't)

Richardson and Seymour

1904.11866, Forshaw, Holguin
& Plätzer, 2003.06400

and Nagy & Soper, 2011.04777

Next steps beyond proof of concept NLL final-state shower

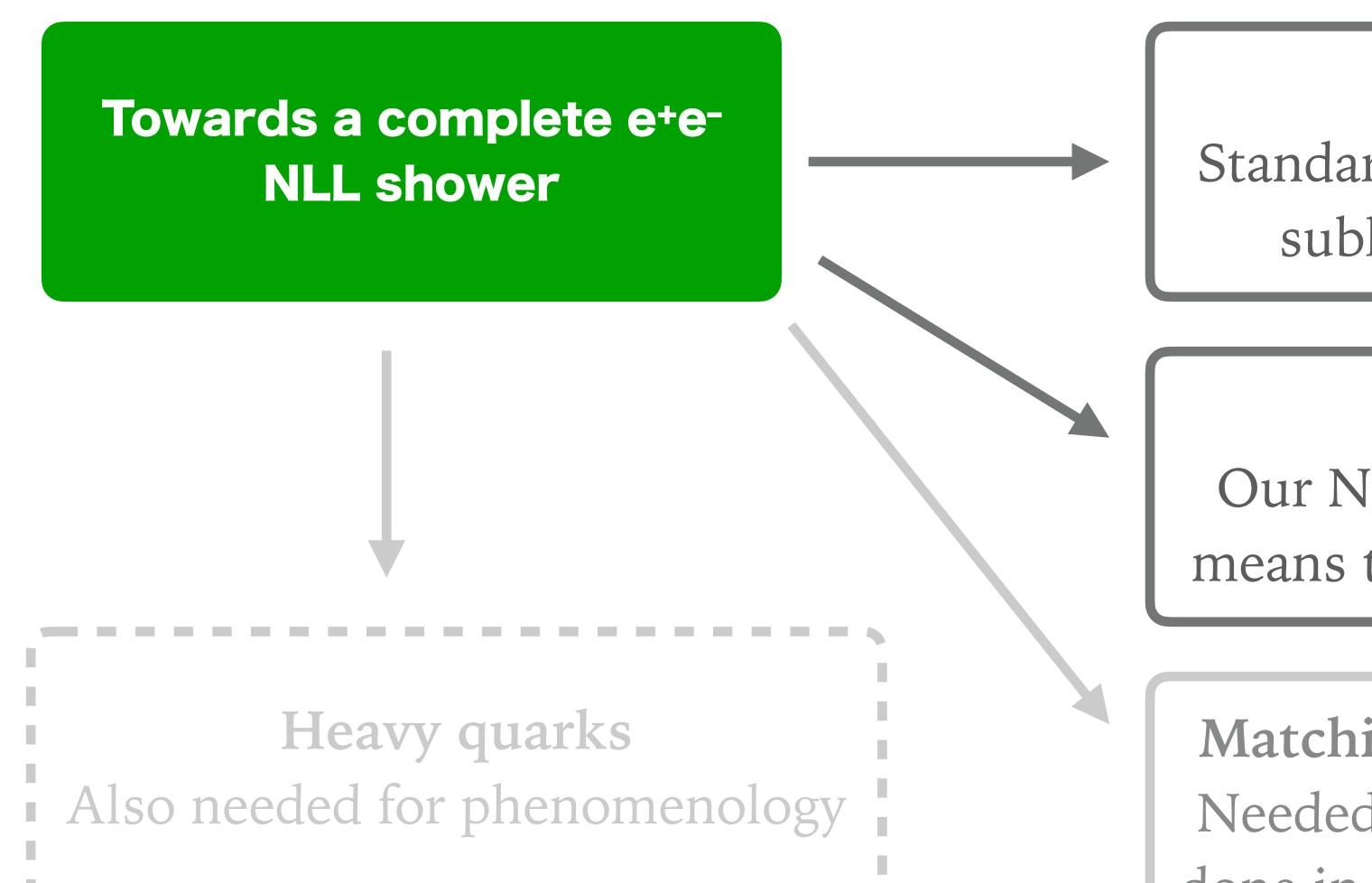
Towards a complete e+e-NLL shower

Including initial hadrons

Going beyond NLL

Public code

Next steps beyond proof of concept NLL final-state shower



Colour

Standard dipole showers have wrong subleading-colour terms at LL


Spin

Our NLL matrix-element condition means that we need spin correlations

Matching to hard matrix elements

Needed for phenomenology, must be done in way that retains NLL accuracy

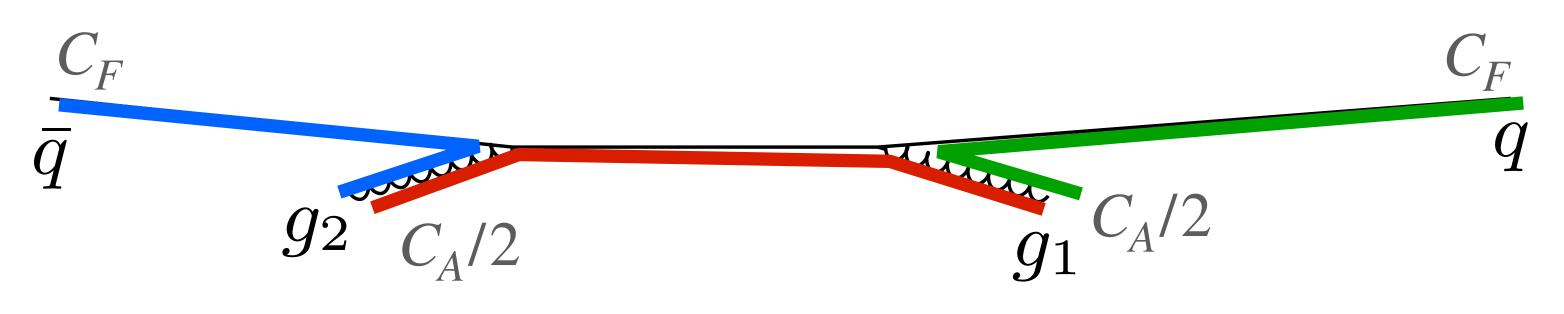
Colour in parton showers: leading colour and beyond



Most showers (and all NLL q candidates) use concept of colour q dipoles, valid when squared number of colours, $N_C^2 = 9 \gg 1$

 g_3

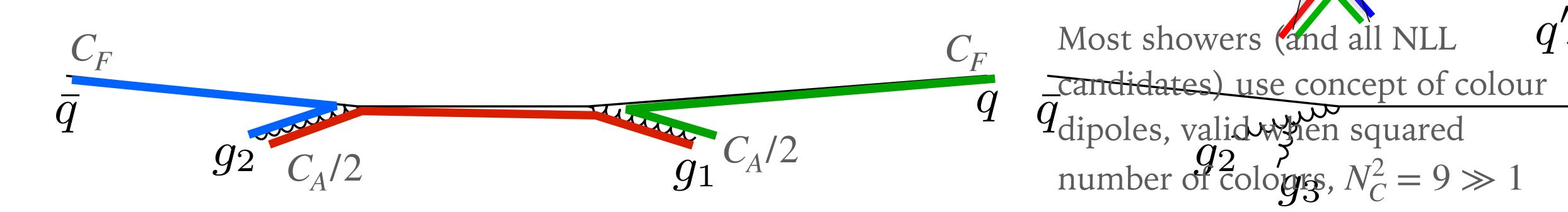
Colour in parton showers: leading colour and beyond



Most showers (and all NLL q candidates) use concept of colour q dipoles, valid when squared number of colours, $N_C^2 = 9 \gg 1$

 g_3

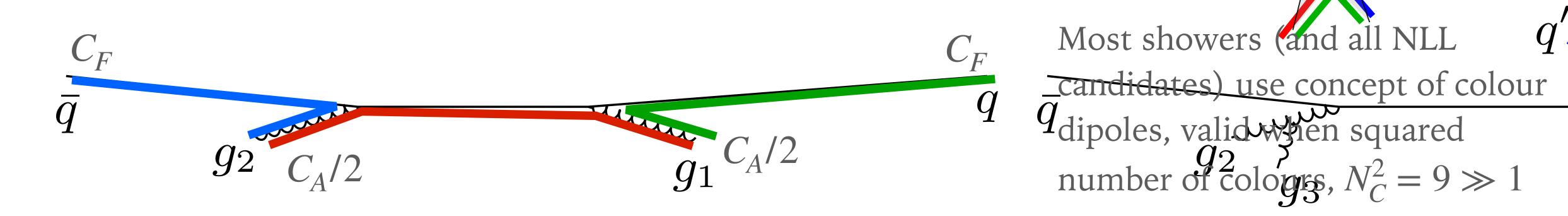
Colour in parton showers: leading colour and beyond



- ➤ Large- N_C means that each dipole radiates with colour factor $C_A/2 = N_C/2$
- ➤ Standard showers replace $C_A/2 \rightarrow C_F = N_C/2 1/2N_C$ for each half that ends in a q ("Colour Factor from Emitter" CFFE)

 g_3

Colour in parton showers: leading colour and beyond



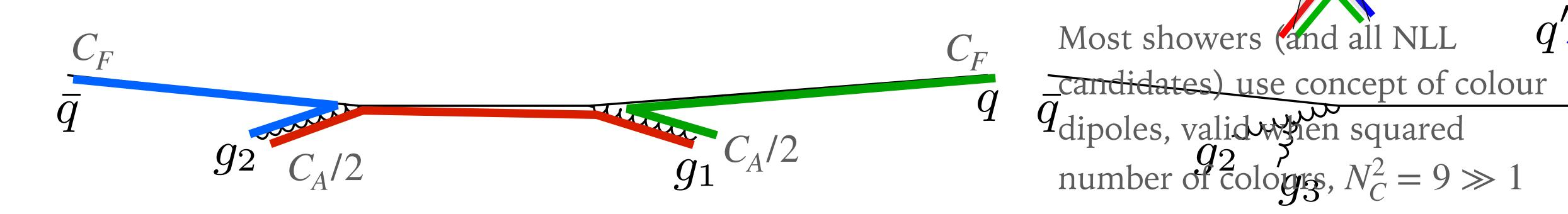
- ➤ Large- N_C means that each dipole radiates with colour factor $C_A/2 = N_C/2$
- ➤ Standard showers replace $C_A/2 \rightarrow C_F = N_C/2 1/2N_C$ for each half that ends in a q ("Colour Factor from Emitter" CFFE)

Approach 1

Solve the complete colour problem, as $1/N_C^2$ expansion (Nagy& Soper 1908.11420 + ..., de Angelis Forshaw & Plätzer 2007.09648 + ...)

 g_3

Colour in parton showers: leading colour and beyond



- ightharpoonup Large- N_C means that each dipole radiates with colour factor $C_A/2 = N_C/2$
- ➤ Standard showers replace $C_A/2 \rightarrow C_F = N_C/2 1/2N_C$ for each half that ends in a q ("Colour Factor from Emitter" CFFE)

Approach 1

Solve the complete colour problem, as $1/N_C^2$ expansion (Nagy& Soper 1908.11420 + ..., de Angelis Forshaw & Plätzer 2007.09648 + ...)

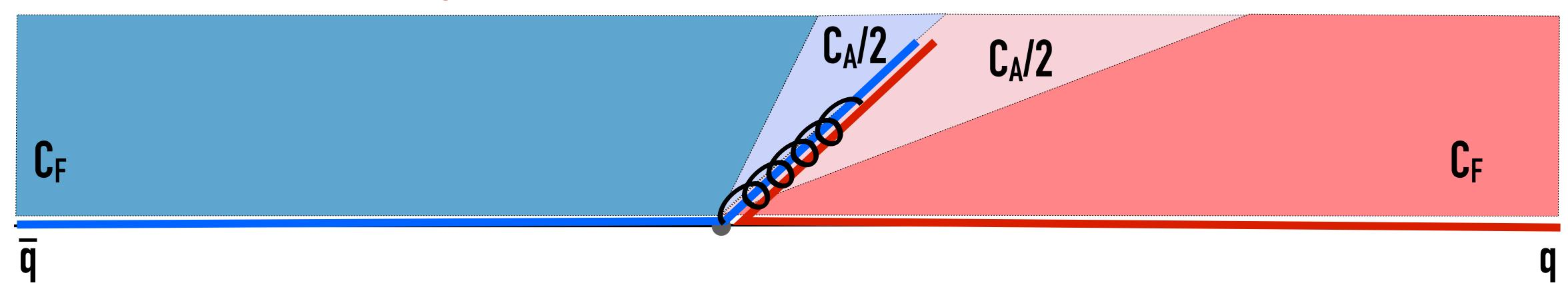
Approach 2

Solve the problem as it matters for logarithmic accuracy (see also Holguin, Forshaw & Plätzer, 2011.15087)

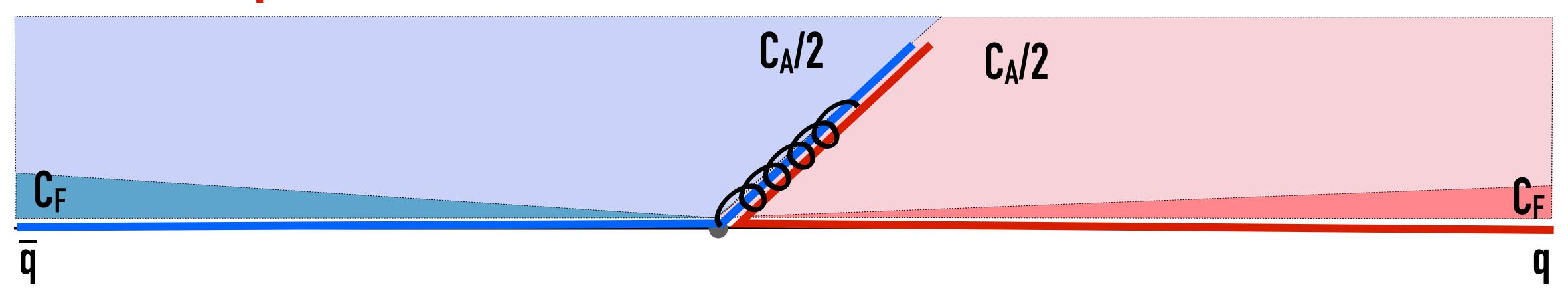
 g_3

Angular-ordered v. standard dipole colour

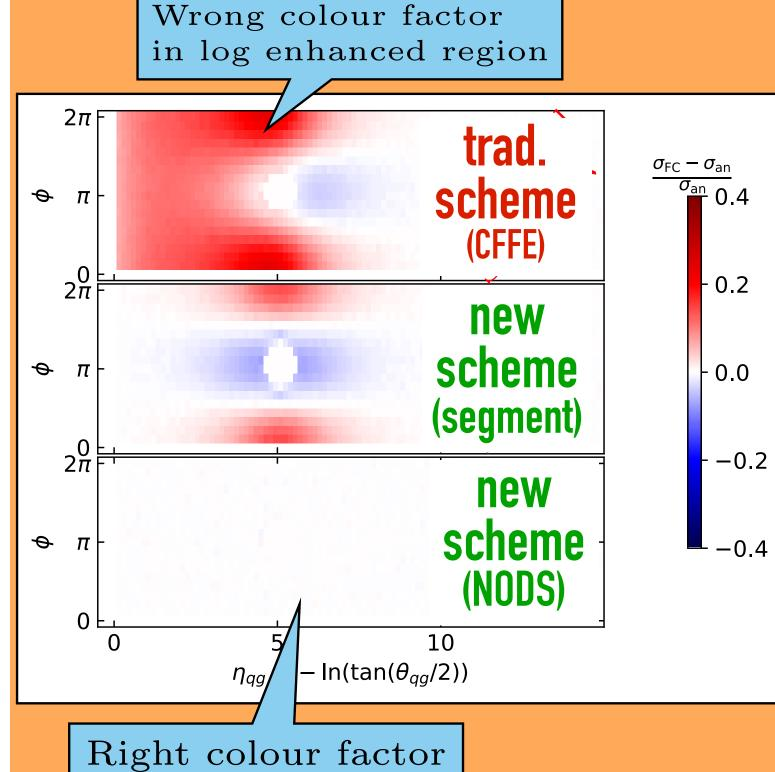
Correct physical (angular-ordered) picture



Standard dipole showers — colour factor from emitter (CFFE)

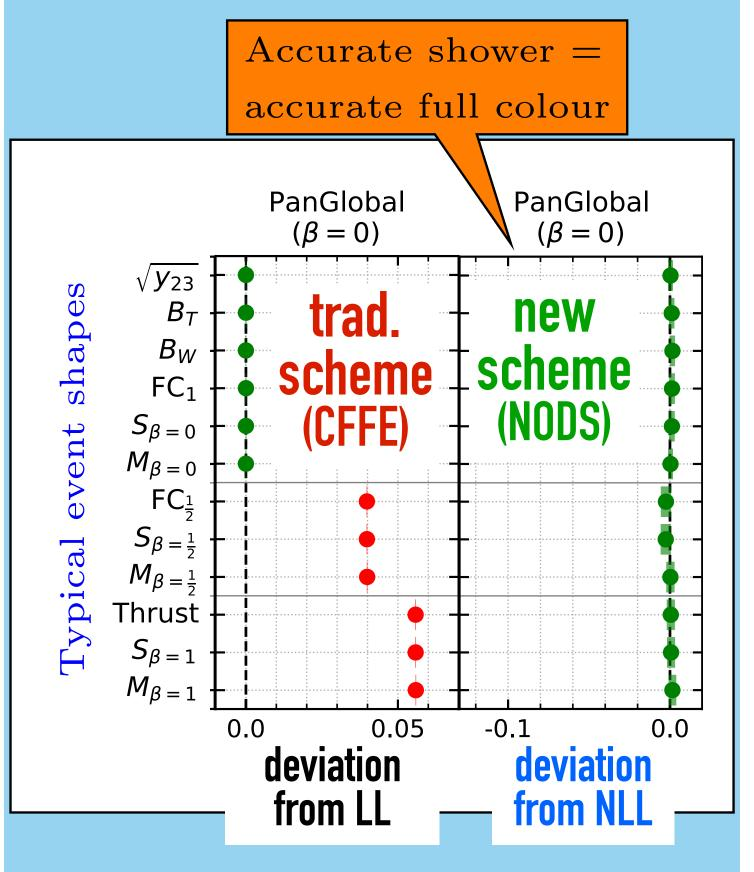


Evaluate correctness based on how well schemes reproduce known matrix element: $q\overline{q}g_1 \rightarrow q\overline{q}g_1 + g$ example



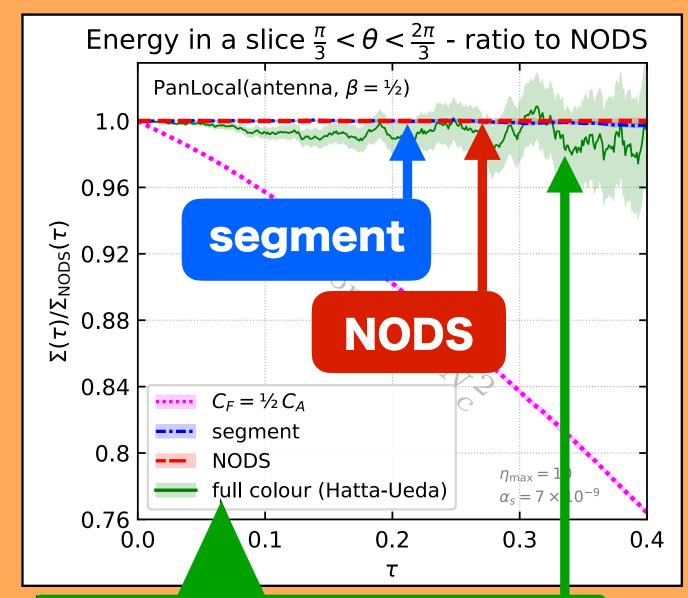
Slide from Rok Medves LHCP poster

Algorithms reproduce NLL resummation



- LL: Resums terms $\alpha_s^n L^{n+1}$
- NLL: Resums terms $\alpha_s^n L^n$

Testing non-global observables: Radiation into rapidity slice

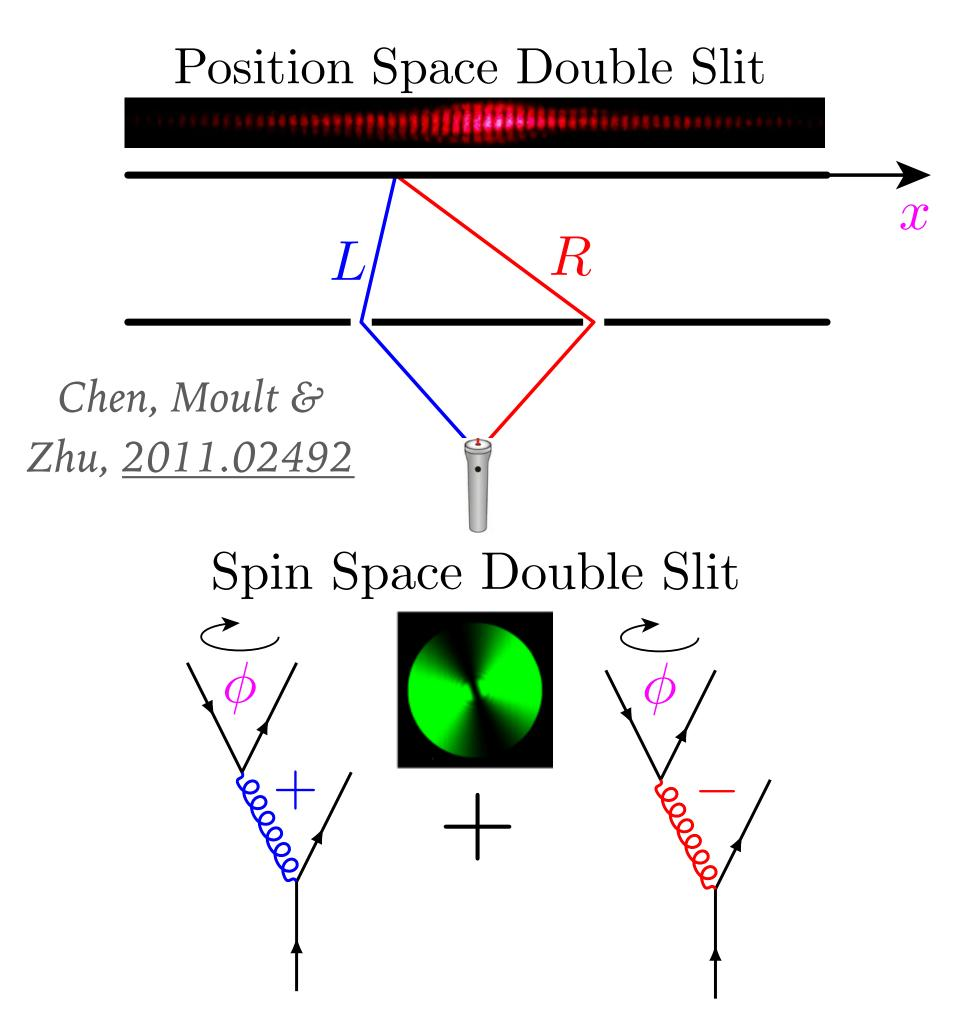


Full-colour calculation by Hatta & Ueda, 1304.6930, 2011.04154

NODS/Segment schemes don't reproduce full-colour NLL for non-global logarithms.

Open question: why do they come so close numerically?

Collinear spin in parton showers (last but one of NLL ingredients)



Quantum mechanical interference in otherwise quasi-classical regime Algorithm for spin interference in collinear part of parton showers introduced long ago by Collins (1988)

A standard part of Herwig angular ordered showers, which are excellent for collinear regime, but can't do soft sector at NLL (cf. Banfi, Corcella & Dasgupta hep-ph/0612282)

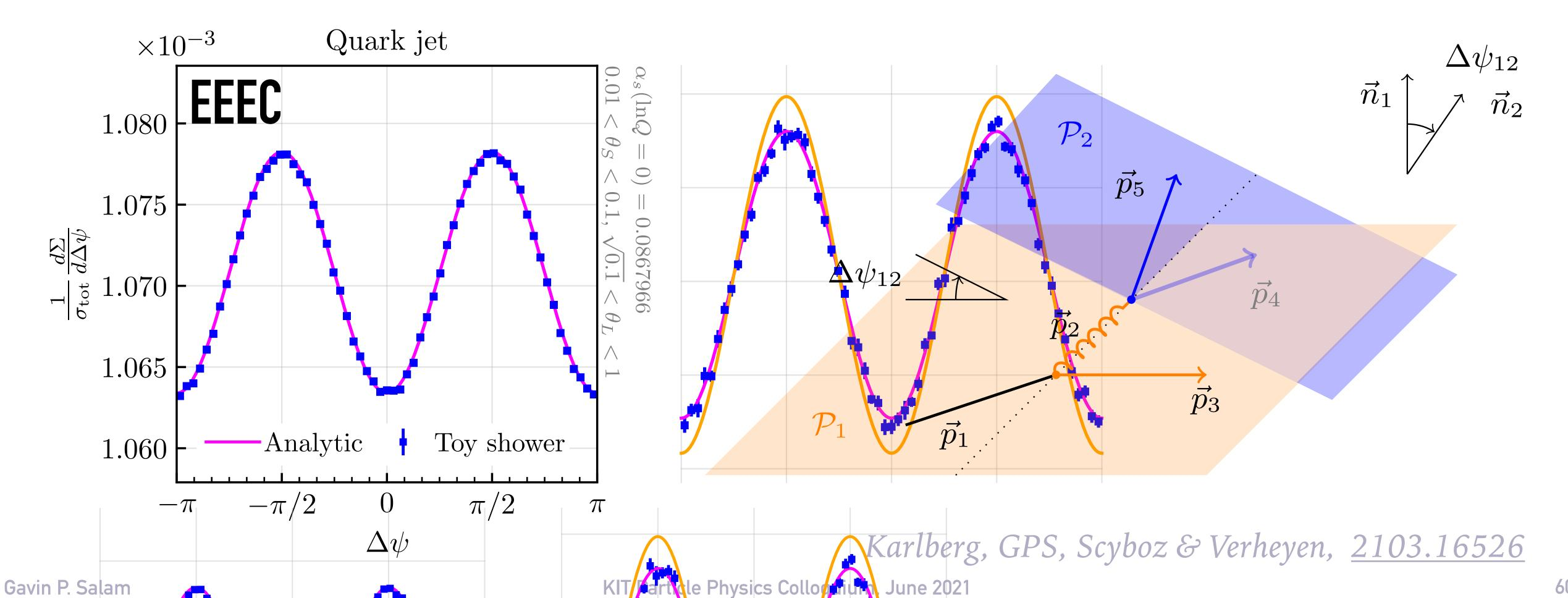
Recoil in normal dipole showers may break the spin correlations (cf. Richardson and Webster, <u>1807.01955</u>)

But Collins algorithm and PanScales showers should be compatible.

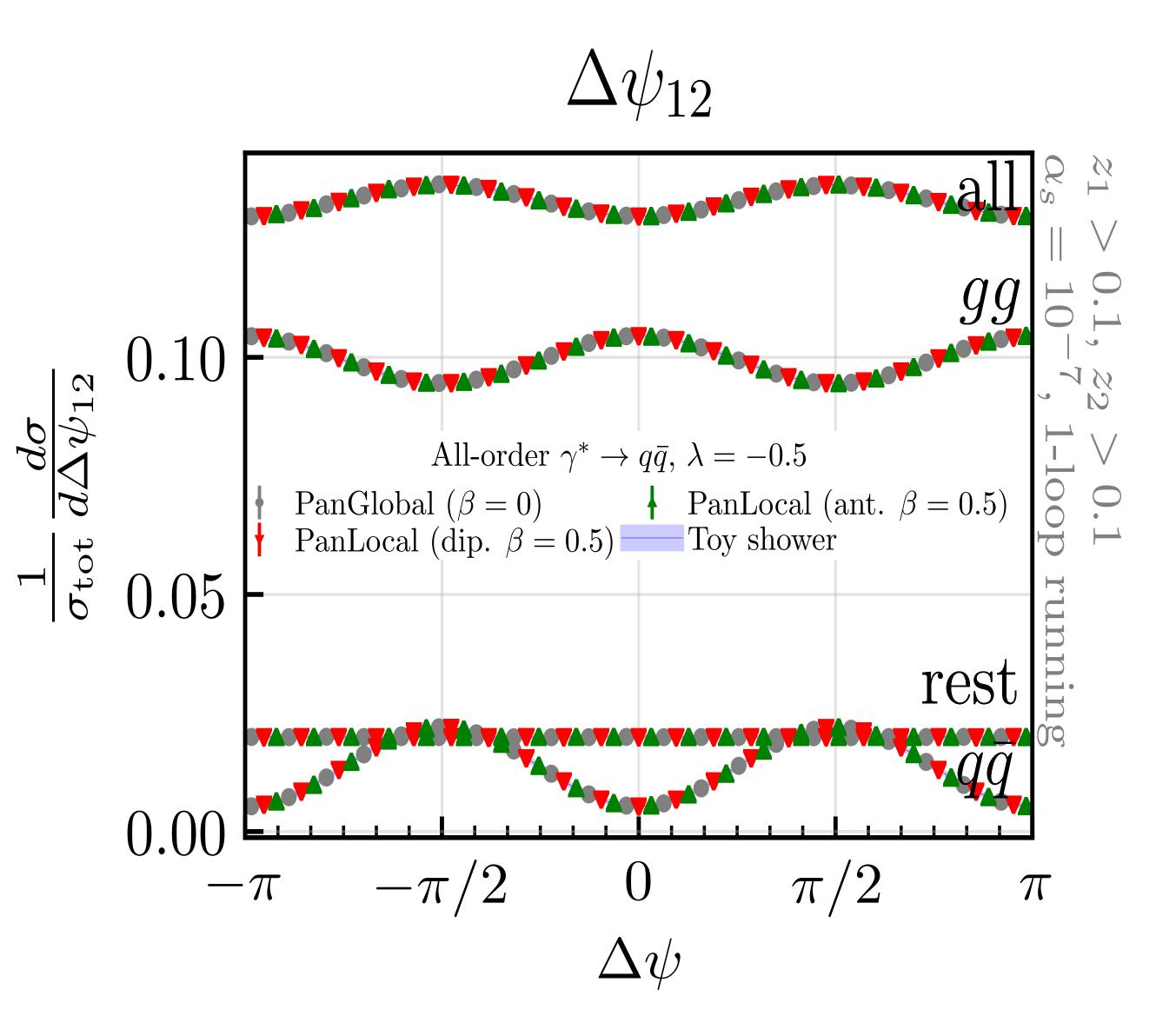
To test spin in shower, you need observables and reference resummations

Energy-energy-energy correlations (EEEC), resummed analytically (Chen, Moult & Zhu) Lund declustering ($\Delta \psi_{12}$, $\Delta \psi_{11'}$), resummed numerically with "toy shower"

(extending unpolarized Microjets code from Dasgupta, Dreyer, GPS, Soyez 1411.5182)



Spin correlations in full shower



magnitude of spin correlation effects

EEEC	-0.008
$\Delta \psi_{12}, z_1, z_2 > 0.1$	-0.025
$\Delta\psi_{12}, z_1 > 0.1, z_2 > 0.3$	-0.042

Lund declustering $\Delta \psi_{12}$ offers interesting prospects for experimental measurements of spin-correlation effects in jets

Karlberg, GPS, Scyboz & Verheyen, 2103.16526

Next steps beyond proof of concept NLL final-state shower

Underlying Calculations We need (a) reference results and (b) understanding of NNLL logs in soft & collinear limits Going beyond NLL • • •

Other groups' work (prior to our NLL understanding): Jadach et al <u>1103.5015</u> & <u>1503.06849</u>, Li & Skands <u>1611.00013</u>, Höche & Prestel <u>1705.00742</u>, +Krauss <u>1705.00982</u>, +Dulat <u>1805.03757</u>,

Next steps beyond proof of concept NLL final-state shower

Underlying Calculations

We need (a) reference results and (b) understanding of NNLL logs in soft & collinear limits

Next-to-leading non-global logarithms in QCD

Banfi, Dreyer and Monni, 2104.06416

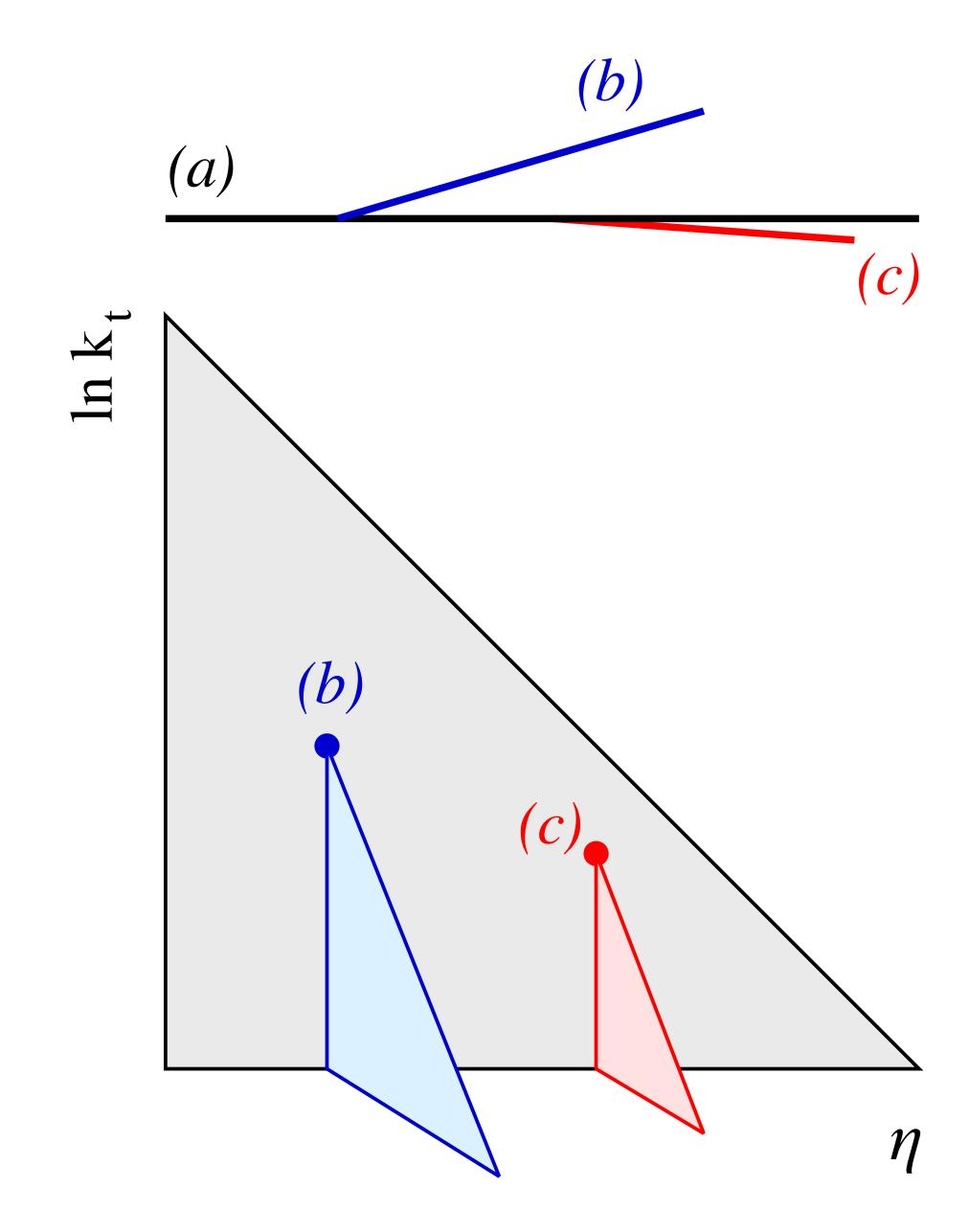
Groomed jet mass as a direct probe of collinear parton dynamics Anderle, Dasgupta, El-Menoufi, Guzzi, Helliwell, 2007.10355 [see also SCET work, Frye, Larkoski, Schwartz & Yan, 1603.09338 + ...]

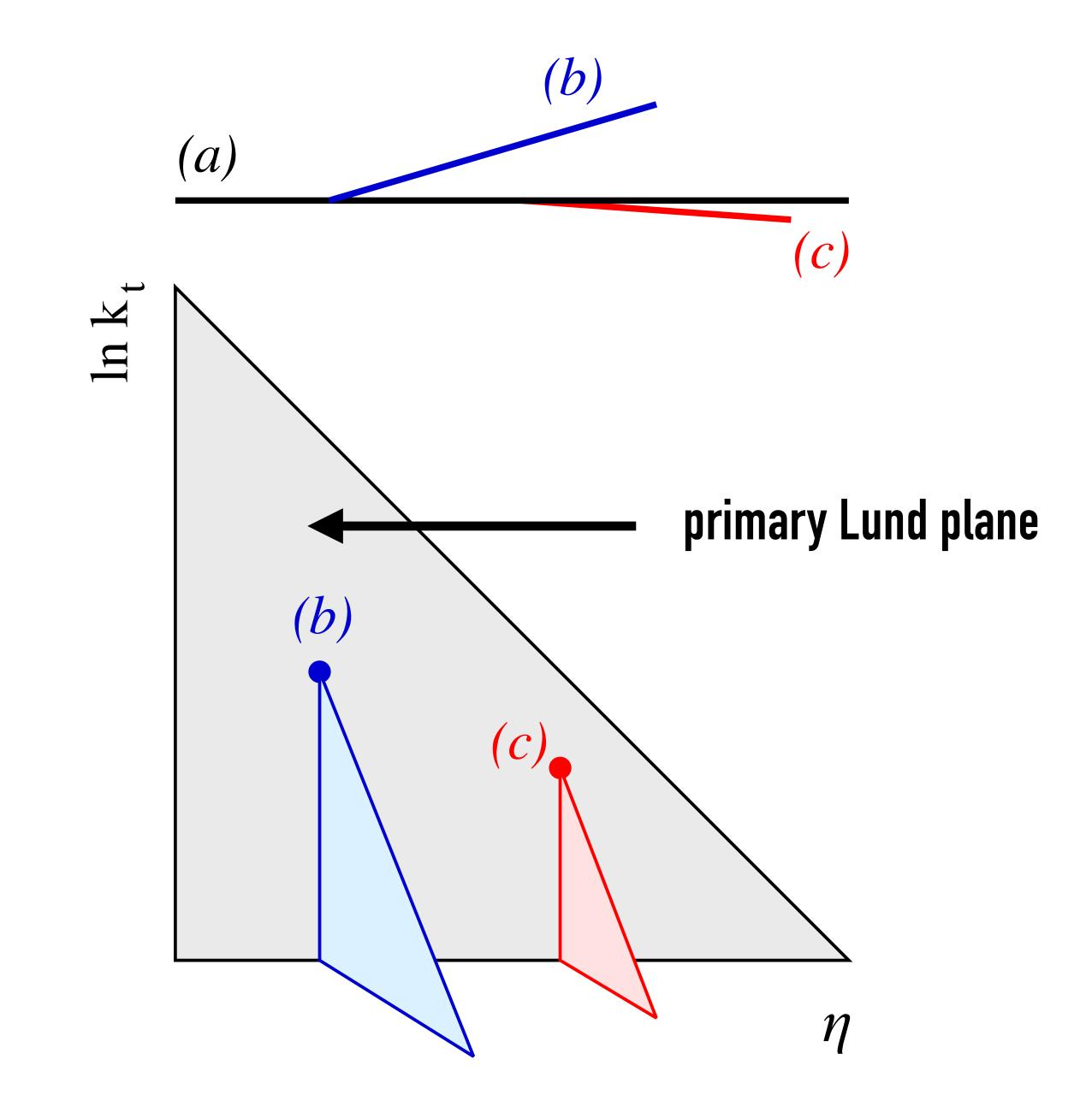
Conclusions

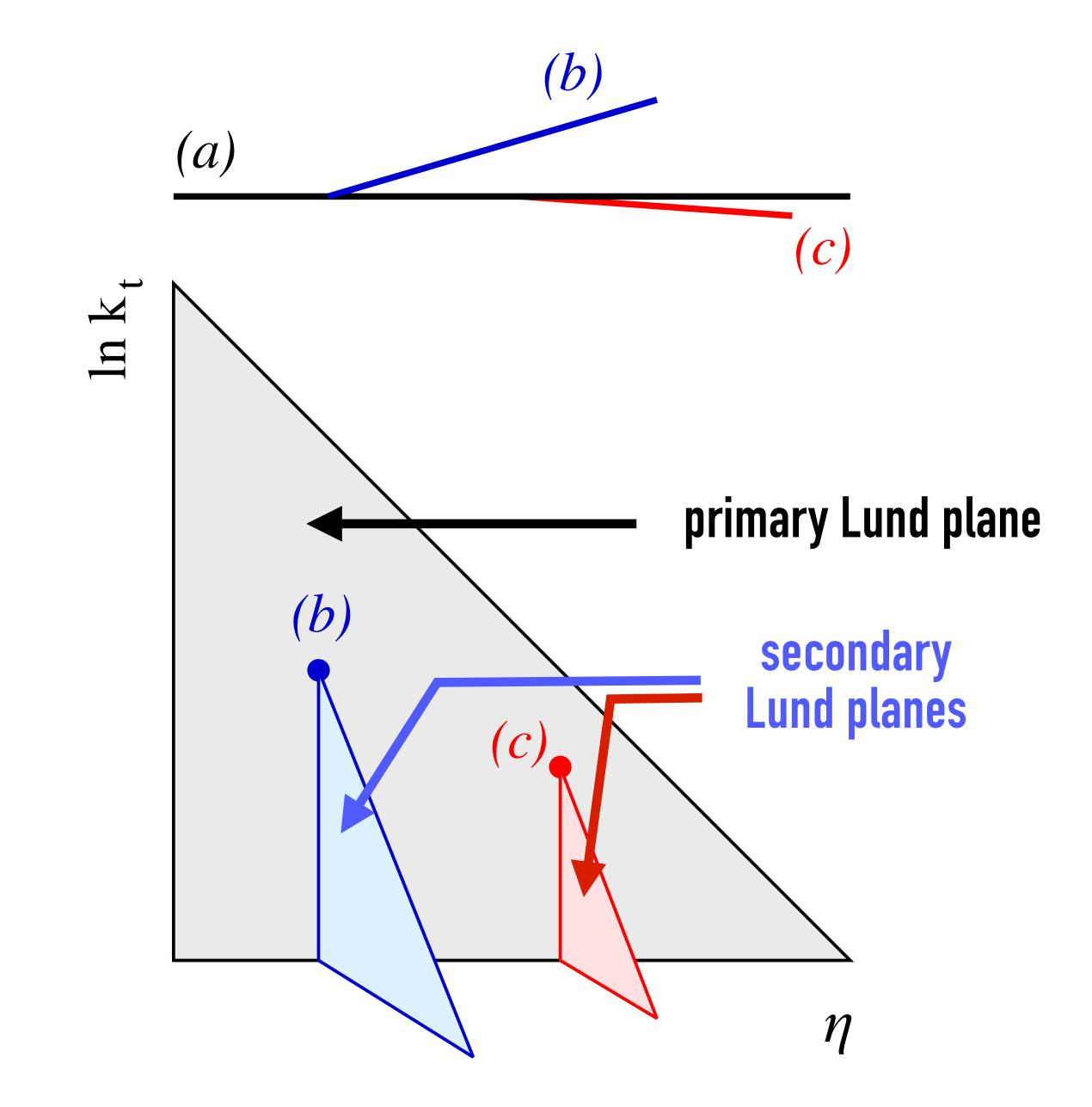
conclusions

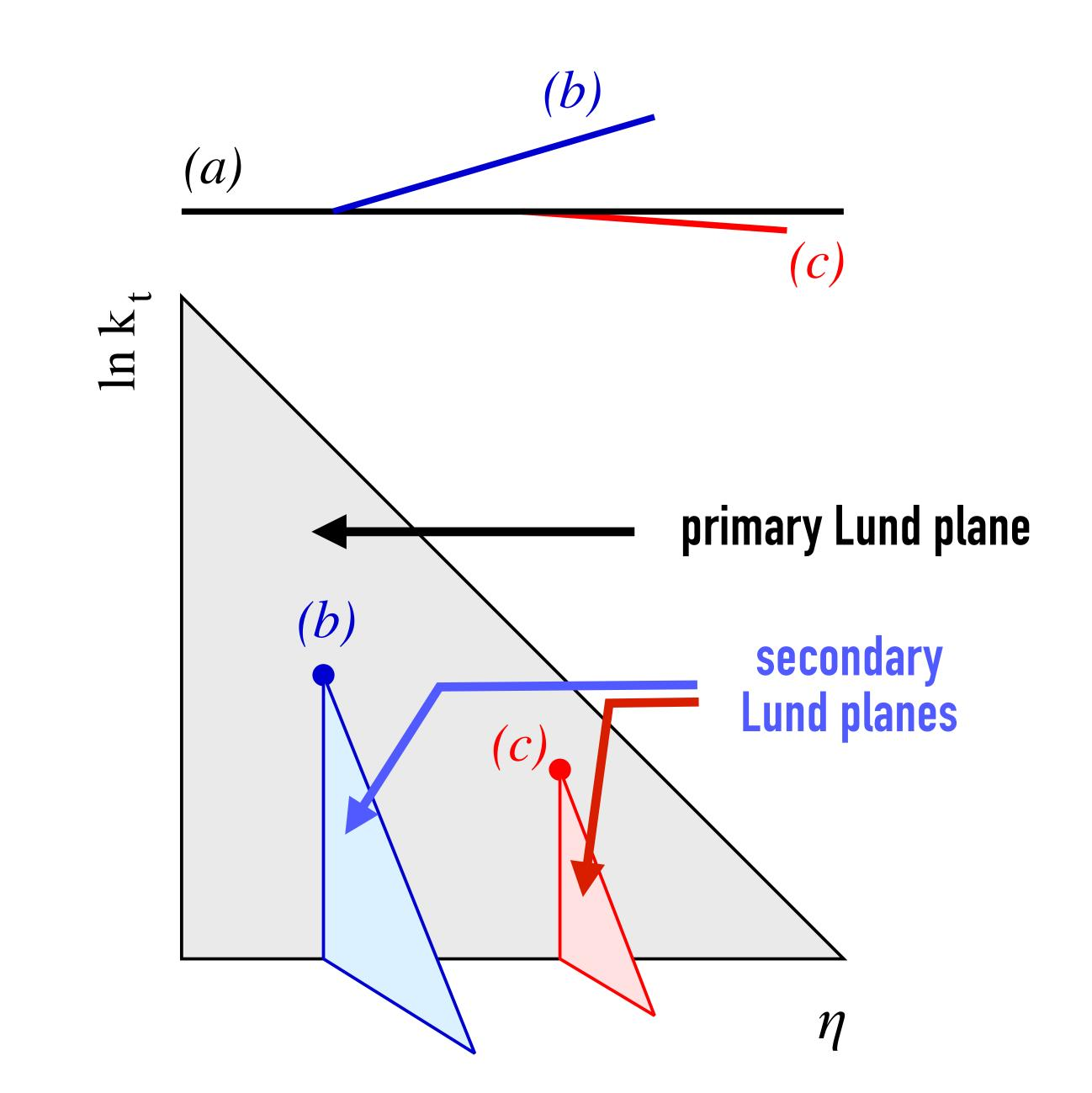
- ➤ Parton showers (and event generators in general), and their predictions of the fine structure of events, are an essential part of LHC's very broad physics programme
- > Despite their central role, understanding of their accuracy has been elusive
- Minimal baseline for progress beyond 1980's technology is to achieve NLL accuracy \equiv control of terms $(\alpha_s L)^n$
- ➤ We've demonstrated leading-colour NLL is possible, full colour can be included at LL, (and at NLL for most observables), spin correlations fit in nicely (so far only for final-state showers)
- ➤ Overall message:
 - The parton shower part of event generators can be brought under theoretical control, by systematically addressing each of the physical effects that is relevant in different (logarithmic) phase space regions.

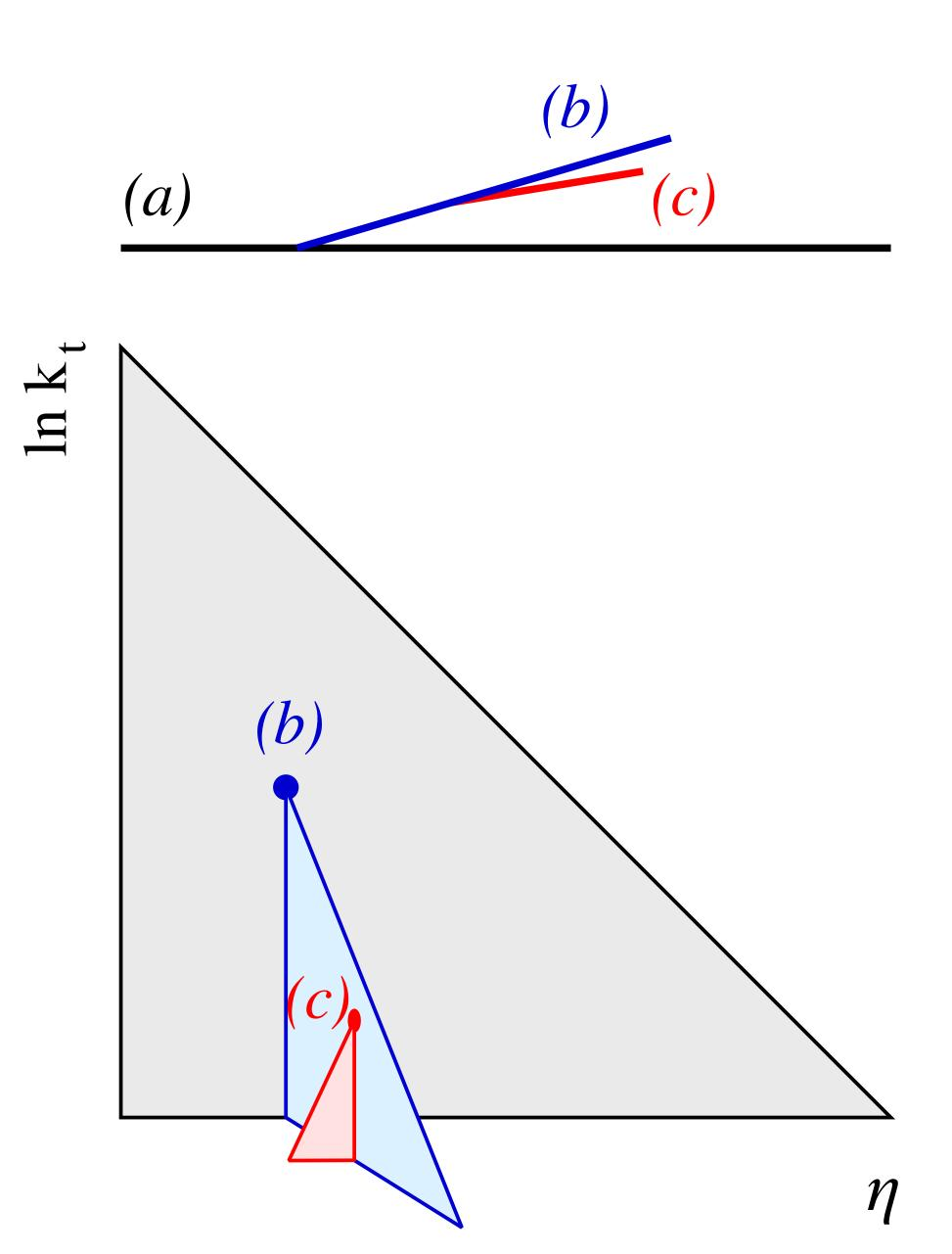
BACKUP

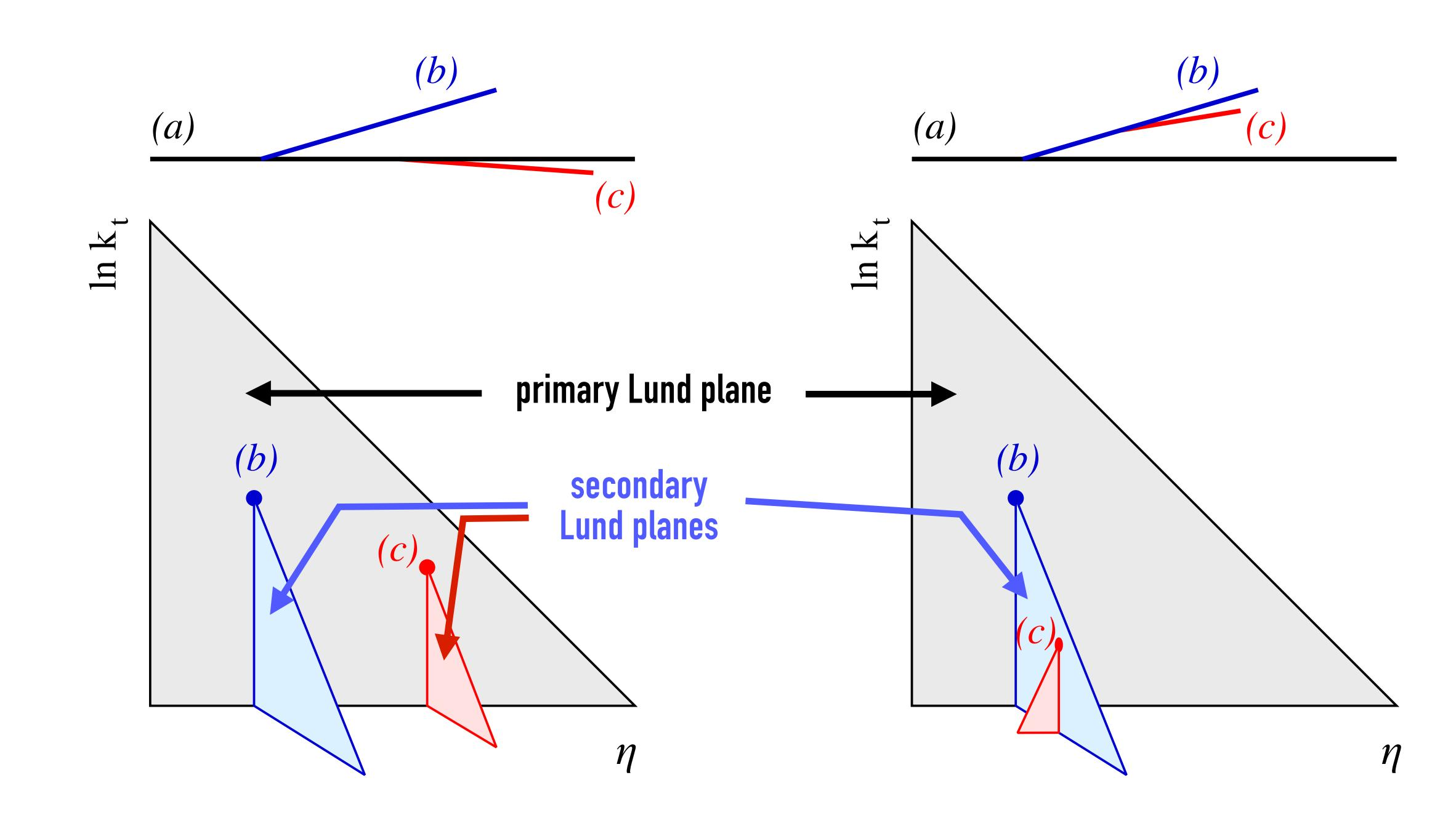


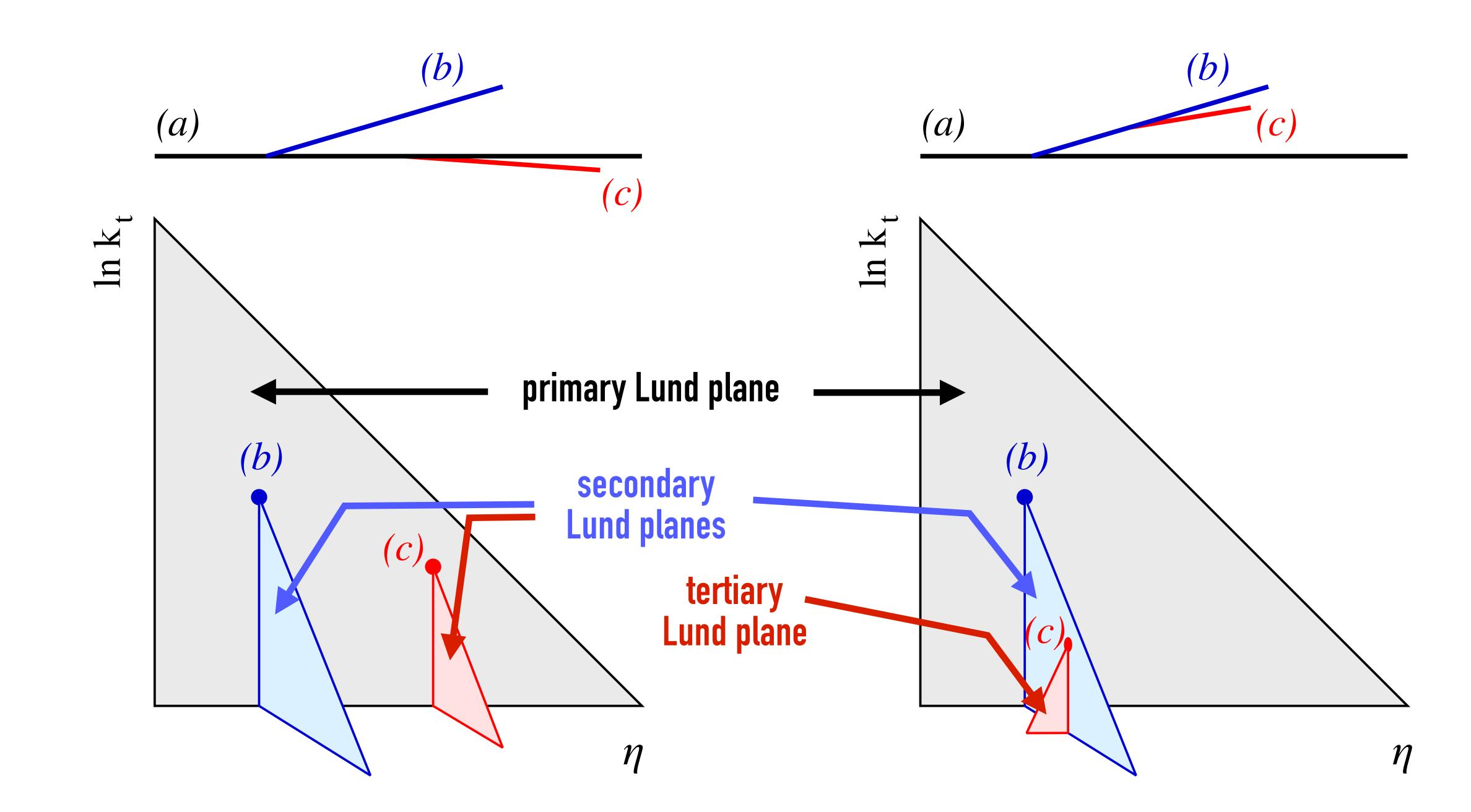




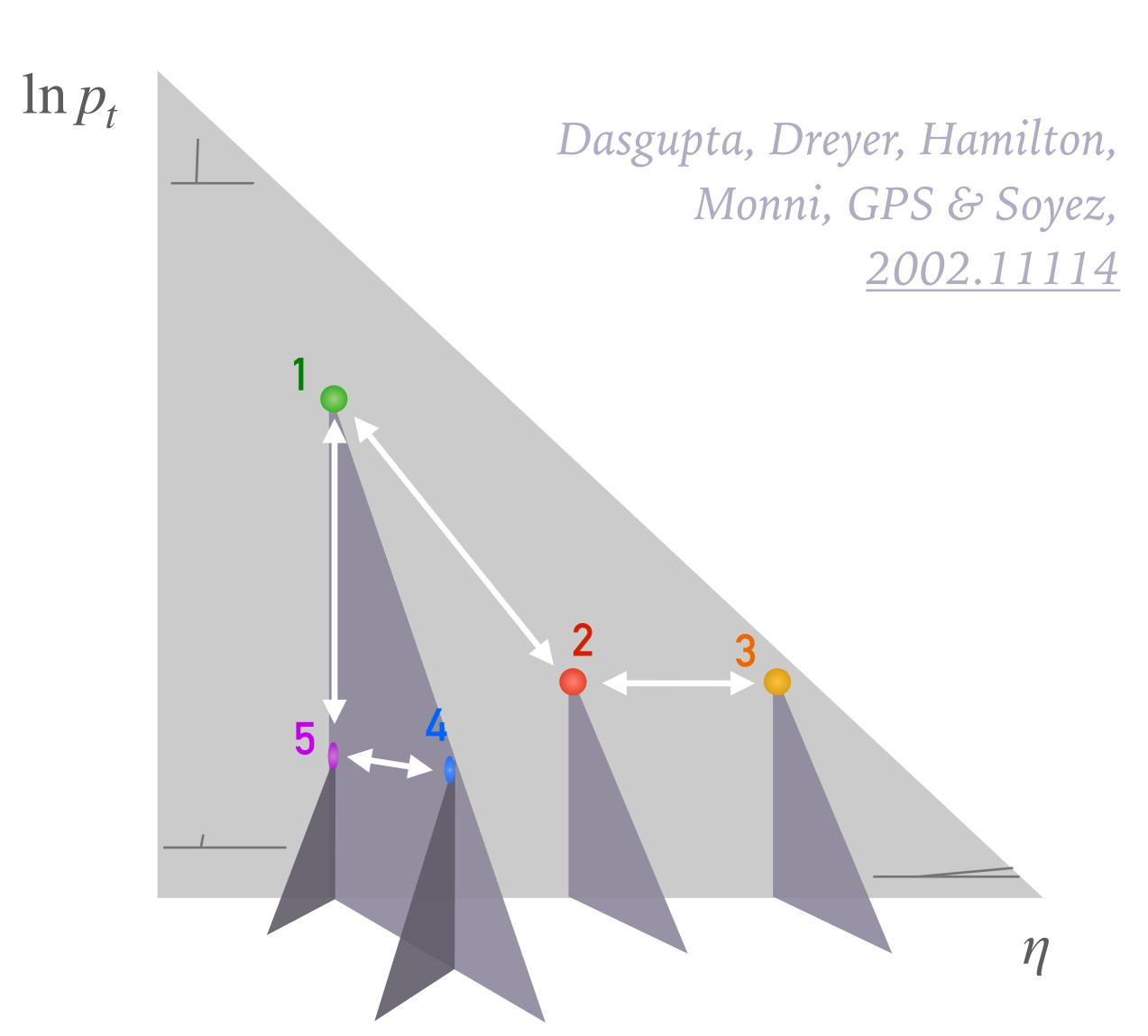






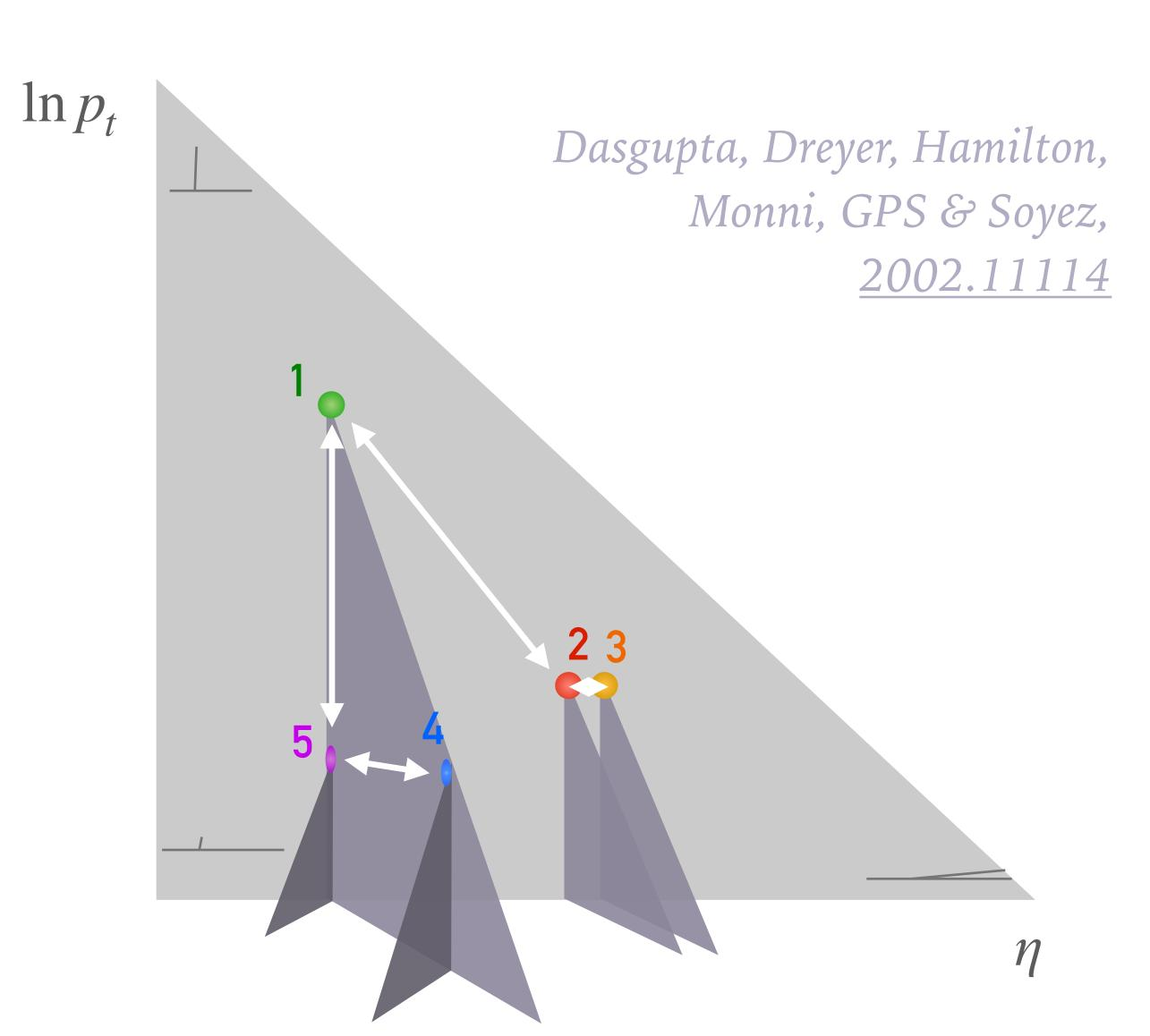


When do we require effective shower $|M^2|$ to be correct?



- ➤ a shower with simple 1→2 or 2→3 splittings can't reproduce full matrix element
- ➤ but QCD has amazing factorisation properties simplifications in presence of energy or angular ordering
- we should be able to reproduce $|M^2|$ when all emissions well separated in Lund diagram $d_{12} \gg 1$, $d_{23} \gg 1$, $d_{15} \gg 1$, etc.

When do we require effective shower $|M^2|$ to be correct?



- ➤ a shower with simple 1→2 or 2→3 splittings can't reproduce full matrix element
- ➤ but QCD has amazing factorisation properties simplifications in presence of energy or angular ordering
- we are allowed to make a mistake (by $\mathcal{O}(1)$ factor) when a pair is close by, e.g. $d_{23} \sim 1$

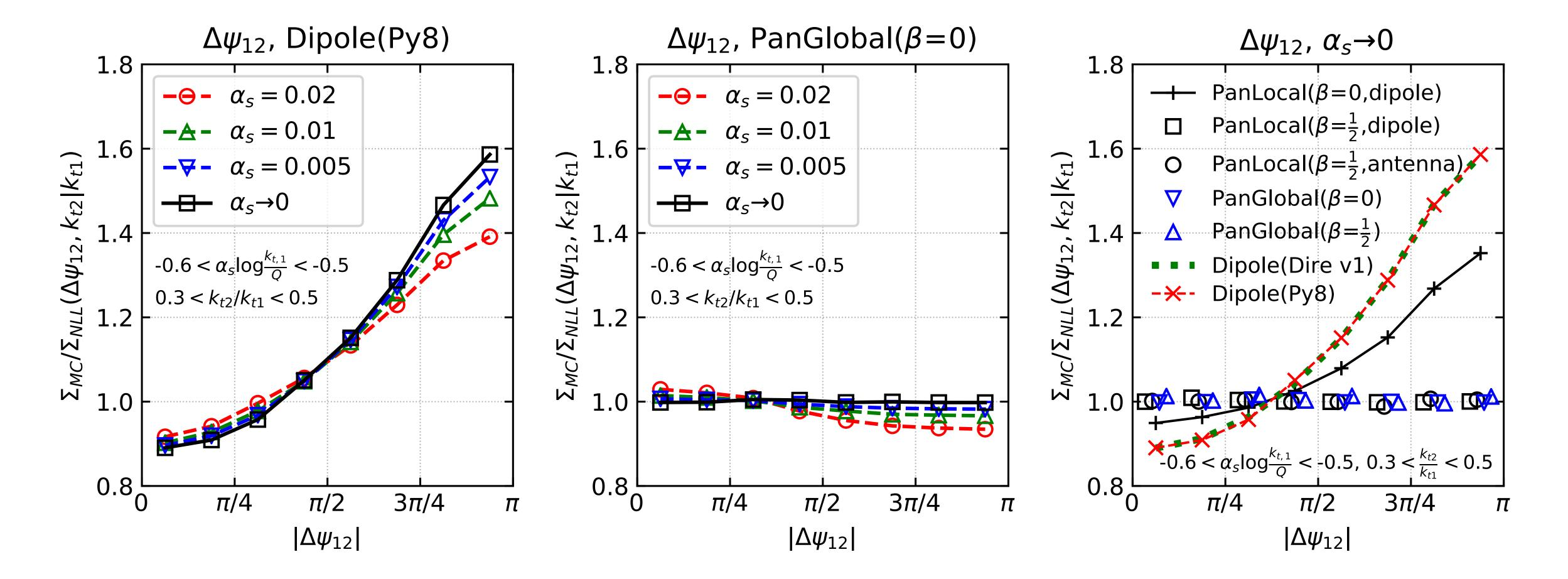


FIG. 1. Left: distribution for the difference in azimuthal angle between the two highest- k_t primary Lund declusterings in the Pythia8 dipole shower algorithm, normalised to the NLL result [53], [51]§4; successively smaller α_s values keep fixed $\alpha_s \ln k_{t1}$. Middle: the same for the PanGlobal($\beta = 0$) shower. Right: the $\alpha_s \to 0$ limit of the ratio for multiple showers. This observable directly tests part of our NLL (squared) matrix-element correctness condition. A unit value for the ratio signals success.

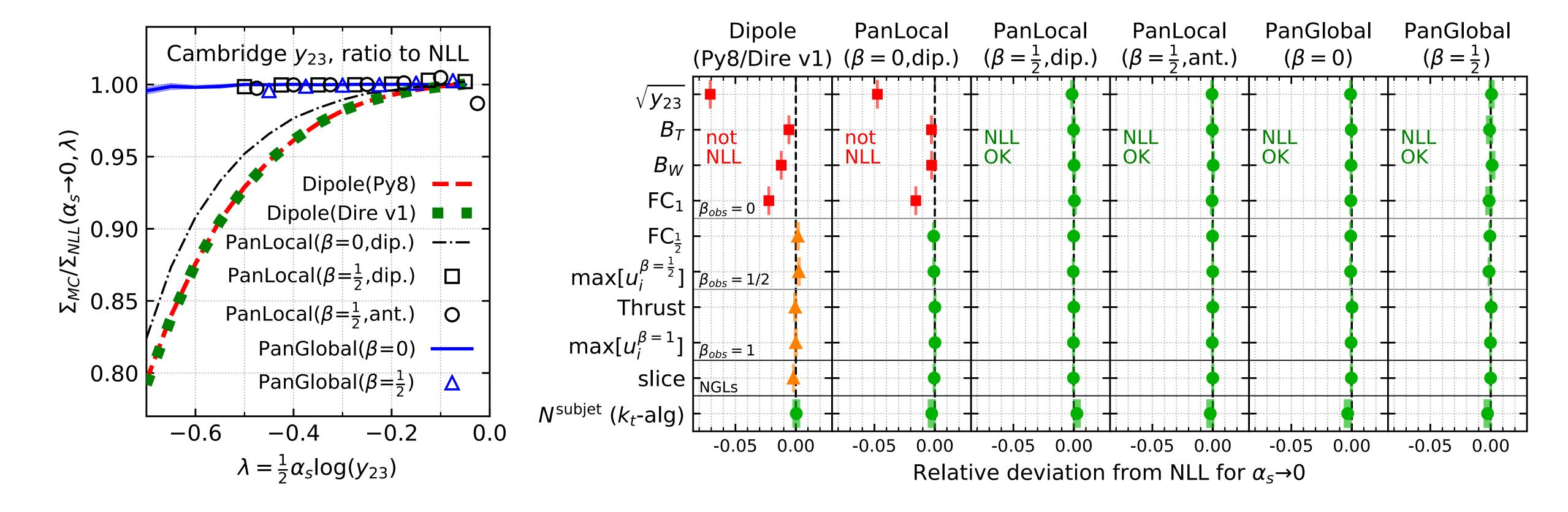


FIG. 2. Left: ratio of the cumulative y_{23} distribution from several showers divided by the NLL answer, as a function of $\alpha_s \ln y_{23}/2$, for $\alpha_s \to 0$. Right: summary of deviations from NLL for many shower/observable combinations (either $\Sigma_{\rm shower}(\alpha_s \to 0, \alpha_s L = -0.5)/\Sigma_{\rm NLL} - 1$ or $(N_{\rm shower}^{\rm subjet}(\alpha_s \to 0, \alpha_s L^2 = 5)/N_{\rm NLL}^{\rm subjet} - 1)/\sqrt{\alpha_s})$. Red squares indicate clear NLL failure; amber triangles indicate NLL fixed-order failure that is masked at all orders; green circles indicate that all NLL tests passed.

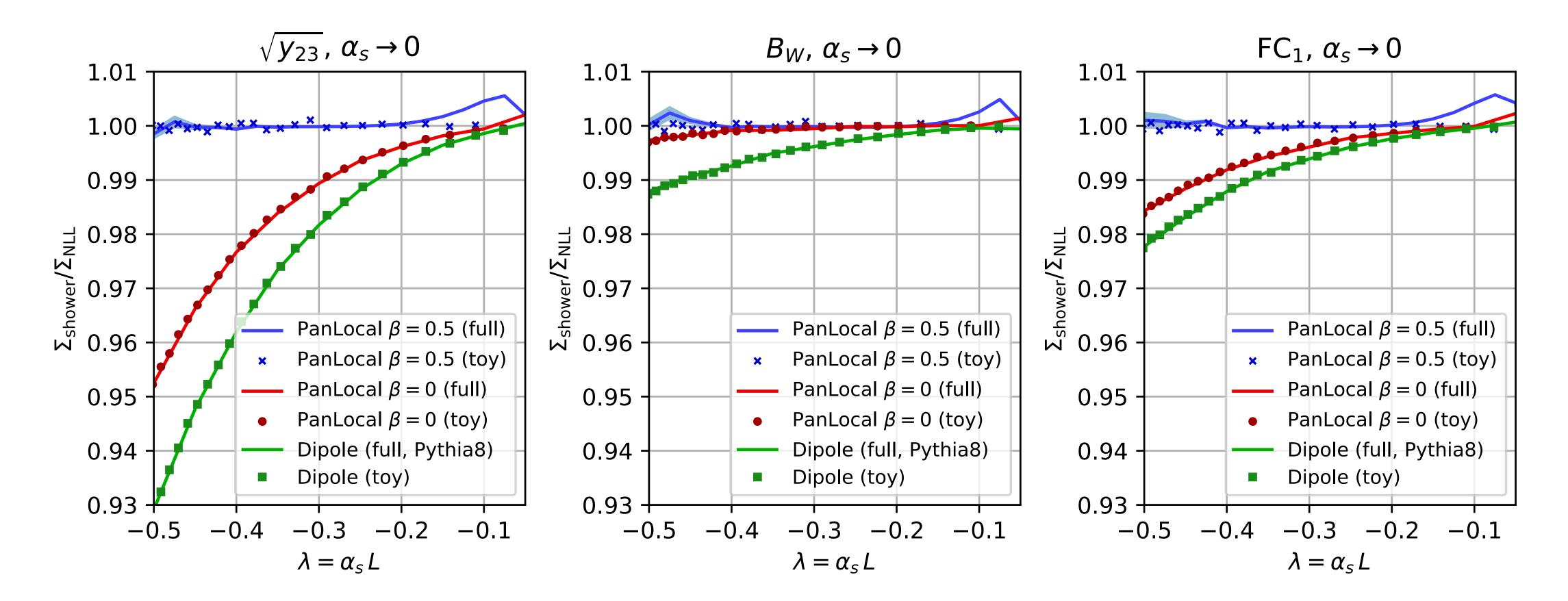


FIG. 3. Comparison of the ratio $\Sigma_{\rm shower}/\Sigma_{\rm NLL}$ between the toy shower and the full shower for three reference observables $(\sqrt{y_{23}}, B_W \text{ and FC}_1)$, in the limit $\alpha_s \to 0$, as a function of $\alpha_s L$. For the full showers the figure shows the ratio of the shower prediction to the full NLL result, while for the toy shower it shows the ratio to the CAESAR-like toy shower. Three full showers are shown in each plot, each compared to the corresponding toy shower. The PanLocal full showers are shown in their dipole variants (identical conclusions hold for the antenna variant). Small (0.5%) issues at $\lambda \gtrsim -0.1$ are a consequence of the fact that for the largest of the α_s values used in the extrapolation, the corresponding L values do not quite satisfy $e^L \ll 1$.

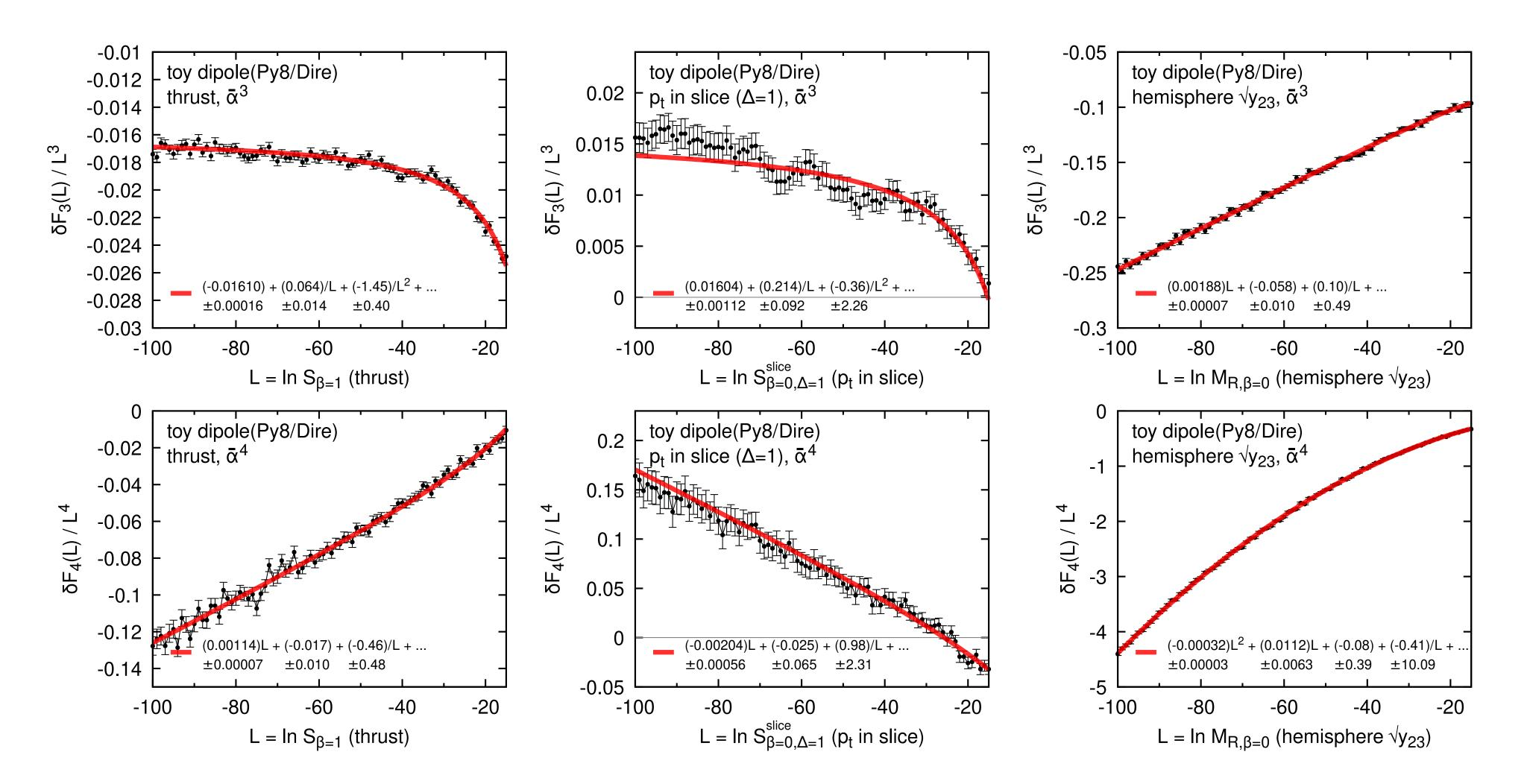


FIG. 4. Fixed order results from the toy implementation of the standard dipole showers. The plots show the difference between the toy dipole shower and the (NLL-correct) CAESAR results for the F_n coefficient of $\bar{\alpha}^n$ in the expansion of Eq. (33), divided by L^n . For an NLL-correct shower, the results should tend to zero for large negative L. The first row shows the result of n=3, the second row that of n=4. The columns correspond to different observables (thrust, slice transverse momentum and hemisphere $\sqrt{y_{23}}$). Observe how the results tend to constants (NLL discrepancy) or demonstrate a linear or even quadratic dependence on L (super-leading logarithms). The coefficients have been fitted taking into account correlations between points, and we include powers down to L^{-3} in the fit of $\delta F_n/L^n$. The fit range is from -100 to -5 and the quoted error includes both the (statistical) fit uncertainty and the difference in coefficients obtained with the range [-100, -10] (added in quadrature).

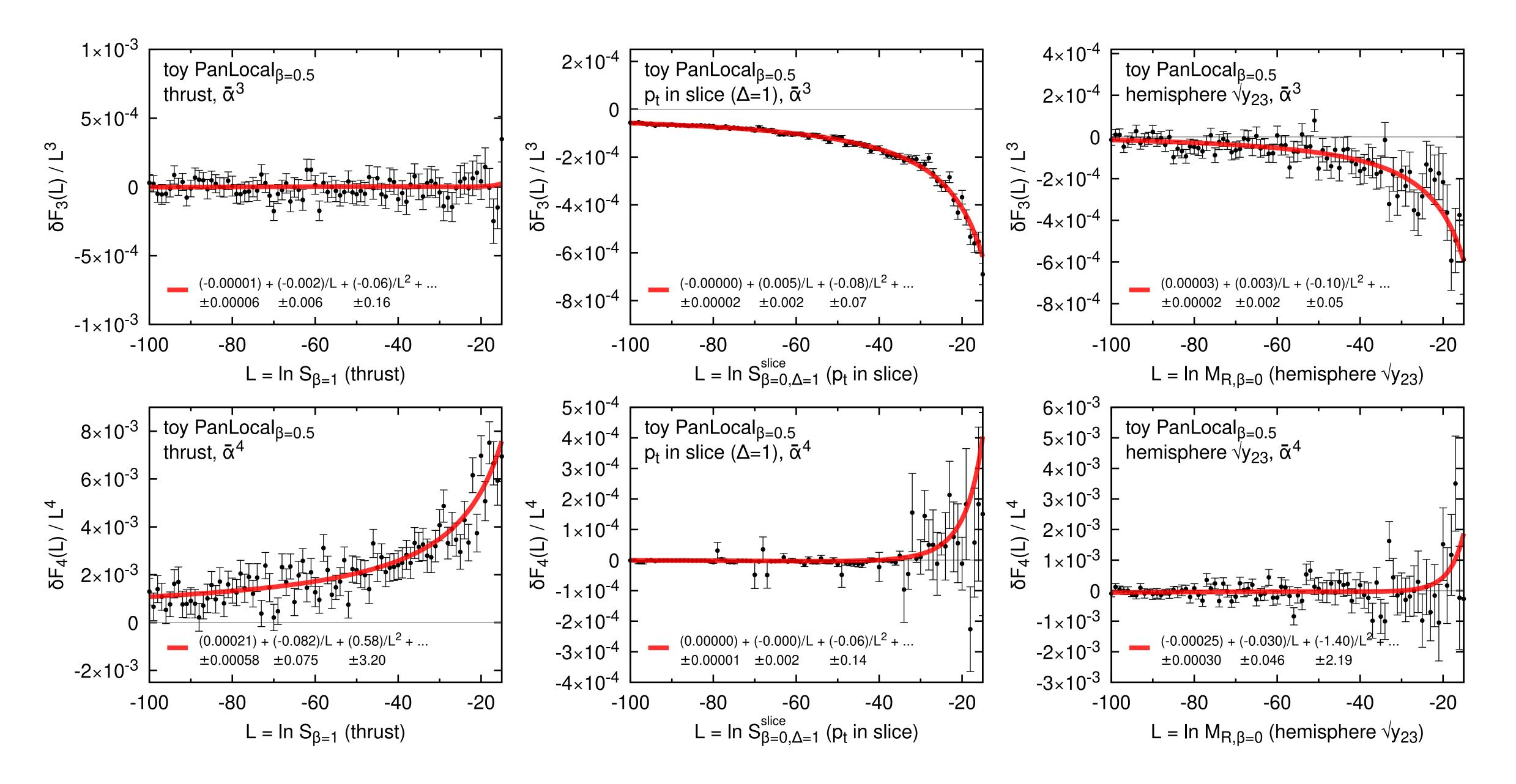


FIG. 5. Analogue of Fig. 4, demonstrating the absence of NLL (or super-leading) issues at fixed order in the toy version of the PanLocal $\beta = 0.5$ shower. At order $\bar{\alpha}^4$, we include fit terms down to L^{-4} .

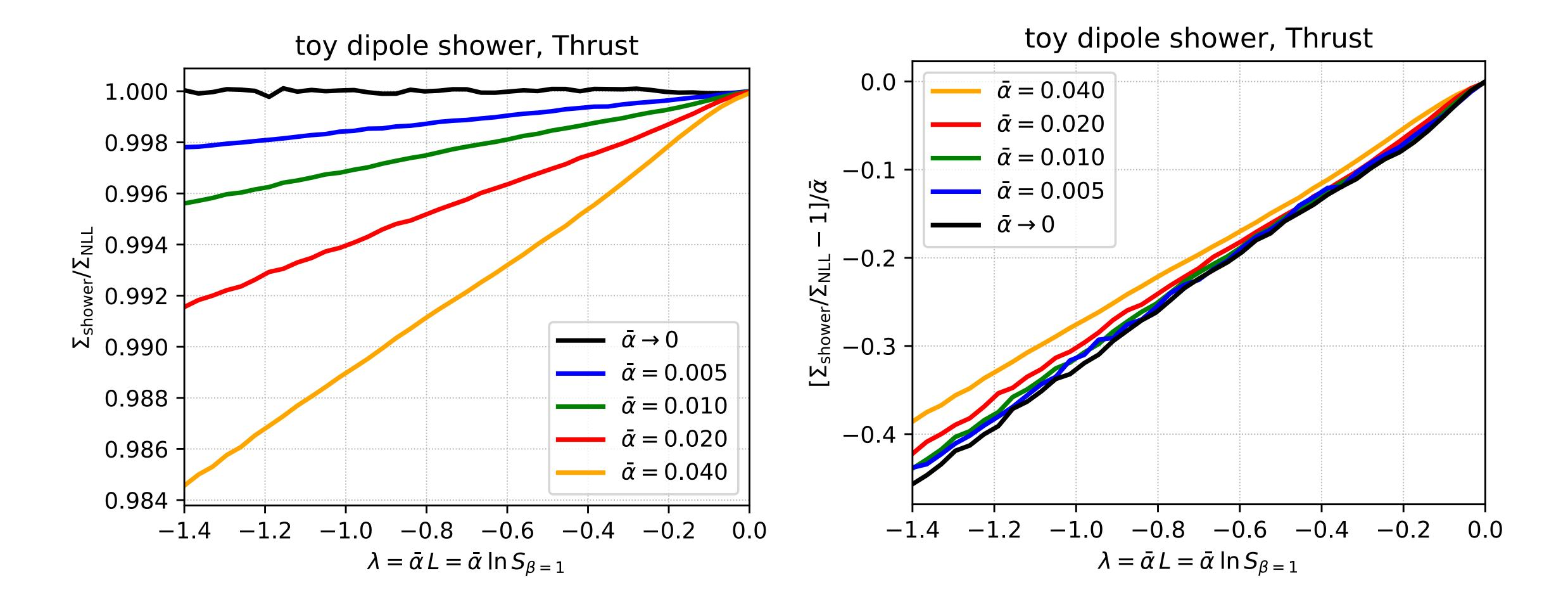


FIG. 7. Toy-shower all-order result for the thrust $(S_{\beta=1}, \text{ Eq. }(25))$. Left: $\Sigma_{\text{dipole}}/\Sigma_{\text{NLL}}$, where the NLL result is given by running the CAESAR version of the shower. Four values of $\bar{\alpha}$ are shown, together with the extrapolation to $\bar{\alpha}=0$, showing that the all-order dipole-shower result (in our usual limit of fixed $\bar{\alpha}L$ and $\bar{\alpha}\to 0$) is consistent with the NLL result, despite the super-leading logarithmic terms that are visible in Fig. 4. Right: $(\Sigma_{\text{dipole}}/\Sigma_{\text{NLL}}-1)/\bar{\alpha}$, again for three values of $\bar{\alpha}$ and the extrapolation to $\bar{\alpha}=0$. The fact that these curves converge is a sign that the all-order (toy) dipole-shower discrepancy with respect to NLL behaves as a term that vanishes proportionally to $\bar{\alpha}$, i.e. as an NNLL term. The results here involve fixed coupling, i.e. they do not include a correction of the form of Eq. (30).

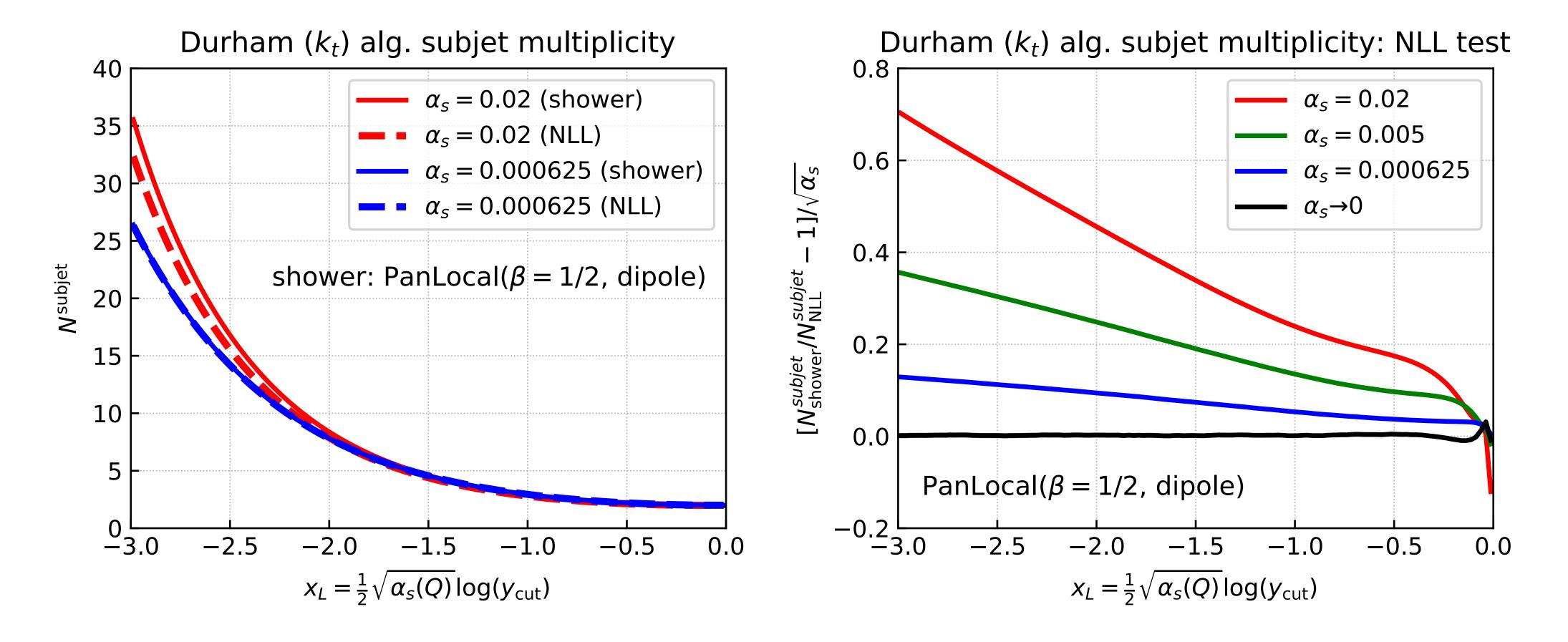
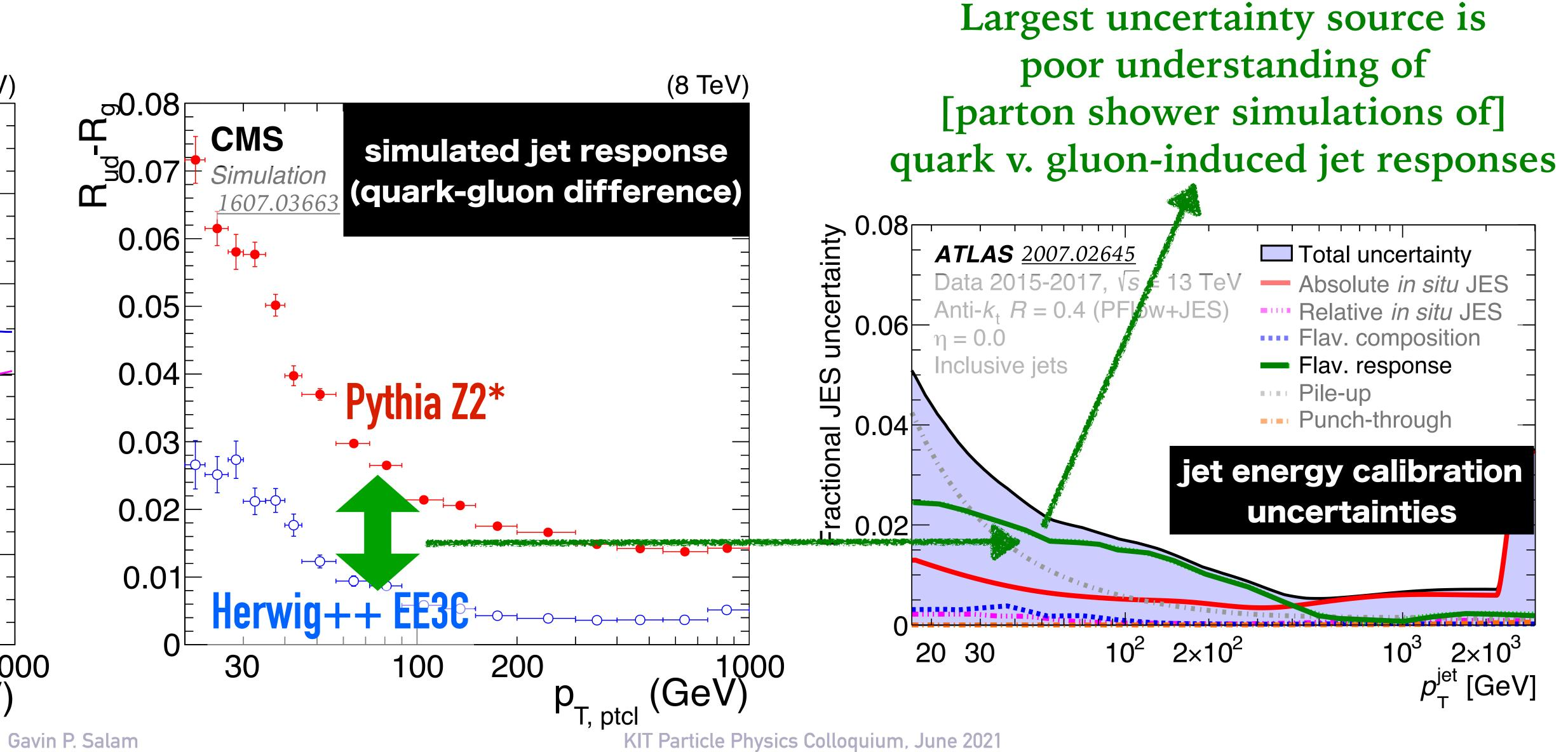



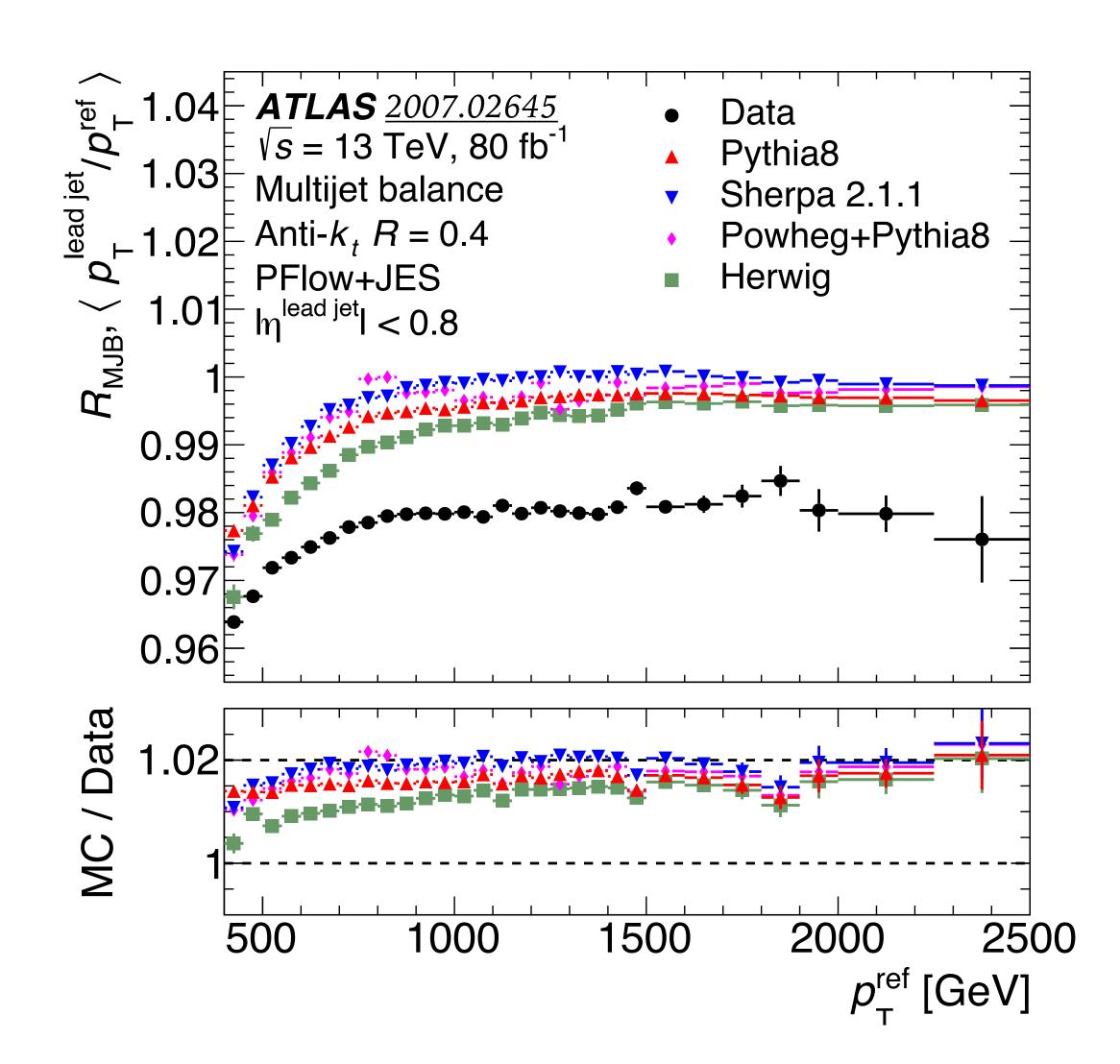
FIG. 8. Checks of the k_t algorithm subjet multiplicity. Left: the multiplicity as a function of $\frac{1}{2}\sqrt{\alpha_s(Q)} \ln y_{cut}$, comparing the PanLocal $\beta = 0.5$ shower (dipole variant) with the NLL prediction, for two choices of α_s . Right: Eq. (50) for the same shower, for several α_s values, together with the $\alpha_s \to 0$ limit.

But imperfections matter: e.g. for jet energy calibration (affects ~1500 papers)



Fundamental experimental calibrations (jets)





MJB = multi-jet balance